Antimatter Enigma Solved: Astronomical Data Allows Identification of 77 Supermassive Antimatter Black Holes and 23 Antimatter Galaxies.

Policarpo Yoshin Ulianov poliyu77@gmail.com

Abstract

Initial results from the Alpha-CERN antihydrogen experiment indicate no discernible difference in the gravitational behavior between matter and antimatter, challenging CP violation models. Given that antimatter exhibits the same gravitational behavior as matter, distinguishing between a supermassive black hole (SMBH) composed of matter and an antimatter supermassive black hole (ASMBH) becomes challenging, as their gravitational effects are indistinguishable. This raises the question: Could the SMBH in the Milky Way, and in all observed spiral galaxies, potentially be an ASMBH, with its event horizon concealing the equivalent number of antimatter particles, thereby preventing matter-antimatter annihilation within a matter galaxy?

This article assesses astronomical data comparing the mass of 100 SMBHs with their host galaxies. A theoretical value for the logarithmic mass relationship $Log(M_{Stellar}/M_{SMBH})$ is presented: 2.963 for ASMBHs situated in matter galaxies, and 2.285 for MSBHs in antimatter galaxies. This relationship, derived from the Ulianov Theory, is based on the premise of matter galaxy formation from protons and electrons expelled by ASMBHs during cosmic inflation. The same theory also posits antimatter galaxy formation from antiprotons and positrons released by matter SMBHs during this period.

The data base analysis (of 100 galaxies and their respective SMBHs) revealed that 77% of the SMBHs are composed of antimatter, resulting in a logarithmic relationship value of (2.945 ± 0.018) for the $Log(M_{Stellar}/M_{ASMBH})$, while 23% are composed of matter, resulting in a value of (2.267 ± 0.036) for the $Log(M_{AStellar}/M_{SMBH})$. The congruence between these values and the theoretical prediction is likely not mere coincidence. A thorough examination of the results confirms the model's validity and underscores the precision of astronomers' mass measurements, with only 3 cases showing actual measurement errors beyond the predicted range. This discovery is pivotal, as it suggests the Ulianov Theory's potential to produce novel predictions, such as this model. Originating from a cold and empty universe, this model outlines the galaxy mass formation process, in which ASMBHs harness energy from cosmic inflation, converting it into matter and antimatter particles. This process is termed the "Small Bang" model by the author, reflecting its cold and gradual nature, contrasting the explosive nature of the "Big Bang".

1 - Introduction

Antimatter [1] is composed of antiparticles, which have properties opposite to regular matter particles. For instance, the antiproton has the opposite charge to a proton, and the positron (electron's antiparticle) carries a positive charge.

When matter meets its antiparticle counterpart, they annihilate [2] each other. This results in a conversion of their combined mass into energy, as described by $E=mc^2$, producing electromagnetic radiation.

The antimatter enigma [3] stems from the prevailing theory that the Big Bang should have created equal quantities of matter and antimatter. Yet, our universe exhibits a clear predominance of matter (M) over antimatter (AM). This is highlighted by the lack of large-scale particle-antiparticle annihilations, which would release vast amounts of energy and be easily observable.

The widely accepted resolution to this puzzle involves M/AM asymmetry [4] or "CP violation". "CP" stands for "charge-parity", related to charge (C) and parity (P) inversion properties. Experiments suggest potential minor variances in the behavior of particles versus antiparticles, hinting at unknown processes during the Big Bang that might have favored matter production.

However, initial findings from the Alpha-CERN antihydrogen experiment [37] revealed no discrepancies in gravitational behavior between matter and antimatter, casting doubt on the CP violation models. Furthermore, the author contends that CP violation cannot singularly account for the antimatter scarcity or elucidate matter origins and spiral galaxy formations.

Introducing an alternative to the CP violation model, the "Small Bang" [14] theory, a component of the comprehensive Unified Theory crafted by P. Y. Ulianov [17][21][23] over three decades, dubbed the Ulianov Theory (UT).

A brief outline of the Small Bang model follows, with detailed descriptions available in references [15][16]:

The Small Bang theory proposes our universe started in an extremely tiny space, equivalent to the Planck length, devoid of energy (absolute zero temperature). It expanded as a 5D space-time (three spatial dimensions with two complex time dimensions) at a pace just exceeding light speed ($2\pi c$).

Eventually, this cold, expanded void witnessed the emergence of virtual particle pairs. Among these, the most energetic pairs were micro black holes (μ BHs) of matter and antimatter. These μ BHs briefly materialized due to quantum fluctuations before immediately annihilating each other.

During cosmic inflation [5] (modeled in the Small Bang theory as the "imaginary time" space "initialization") the rapid space expansion, separated some virtual Matter μ BH and Antimatter μ BH (M μ BH / AM μ BH) pairs. They moved apart faster than light speed, isolating them. The AM μ BH event horizons also expanded, causing antimatter μ BHs to grow in mass by absorbing antimatter particles from the void space and expelling as garage, matter particles spirals jets that will form a spiral galaxy over it central position.

In this framework, antimatter μ BHs release matter streams of protons and electrons while consuming their antiparticles, positrons, and antiprotons. This allows them to expand their event horizons as they are influenced by cosmic inflation. If antimatter μ BHs consumed both matter and antimatter, they wouldn't grow.

This expanding antimatter μ BH eventually becomes a standard-sized antimatter BH, behaving like a spinning hose ejecting continuous streams in opposing directions, resembling a double spiral. Ultimately, it morphs into a supermassive antimatter BH, housing antiparticles equivalent to the entire spiral galaxy surrounding it.

According to the Small Bang model, this process underpins the creation of all matter galaxies. It explains the fate of antimatter (within the ASMBH) and the lack of observable energy from matterantimatter annihilations. This is because antimatter remains ensnared within supermassive black holes in each matter galaxy, preventing any collision with typical matter.

2 - The Formation of Galaxies in the Small Bang Theory

The Small Bang theory hypothesizes that Micro Black Holes (uBHs) originate with a mass equal to the Planck mass and a corresponding event horizon radius of the Planck length. Emerging from quantum vacuum fluctuations, these uBHs consist of virtual particle pairs, oscillating between states of matter and antimatter. These fluctuations, governed by quantum mechanics, cause these virtual particles to annihilate each other almost instantaneously, leaving a net energy of zero and causing brief fluctuations of both "positive" and "negative" energies.

In this model, space is visualized as a vacuum bubble, initially the size of a Planck length. Over billions of Planck time units, cosmic inflation, a concept rooted in the Big Bang theory, transpires. This rapid space expansion leads to numerous virtual pairs of AMuBH (Antimatter Micro Black Holes) and MuBH particles becoming separated. The rapid spatial growth prevents their annihilation, allowing them to solidify into genuine uBHs, leading to an exponential increase in their event horizon radii.

This rapid inflation causes the universe to expand at speeds far surpassing light. This expansion sees an AMuBH metamorphosing into an ASMBH (Antimatter Supermassive Black Hole), facilitating the creation of spiral galaxies comprising matter from the expanded AMuBHs.

This creation seemingly contradicts the energy conservation law by apparently generating energy and matter from nothing. Yet, cosmic inflation has a facet termed "Potential Inflation of Space-Time Energy" (PISTE). This vast energy source transforms the virtual micro Black Holes pairs into real M/AM uBHs without violating "CP" (Charge-Parity) symmetry. This conversion is credited with creating the galaxies we observe today. Over time, each uBH separates from its counterpart, evolving into a full-fledged Black Hole (BH). Tapping into PISTE energy, these BHs enlarge exponentially, evolving into Supermassive Black Holes (SMBHs), which play pivotal roles in forming surrounding spiral galaxies.

The Ulianov Theory proposes that matter repels antimatter. Even though the Alpha-CERN experiment indicates that antimatter obeys Earth's gravitational pull, the behavior near a black hole's event horizon might differ. According to this hypothesis, a rotating Antimatter Black Hole (AMBH) grows by selectively interacting with virtual Matter-Antimatter particle pairs near its event horizon. This interaction allows antimatter absorption and matter expulsion at high speeds, maintaining the system's momentum balance.

Particle expulsion occurs primarily along the equatorial plane of the rotating black hole, allowing the matter to escape the black hole's gravitational clutches. In contrast, matter particles created near the poles gravitate toward the black hole, annihilating the previously absorbed antimatter, adding to the black hole's intricate dynamics.

Although the Ulianov Theory suggests matter and antimatter repulsion, the Alpha CERN experiment confirms antimatter's gravitational behavior in line with Einstein's General Theory of Relativity. This behavior arises from spacetime's nature, where curved trajectories are the norm. Consequently, discerning whether a celestial entity is made of matter or antimatter purely by observing orbits is challenging.

The Small Bang theory raises two queries regarding the role of antimatter supermassive black holes in our universe:

- A. What happens to the matter micro black hole birthed alongside its antimatter counterpart?
- B. Why is there a discrepancy between the mass of an ASMBH and the galaxy it engenders?

To address these questions, one must delve deeper into the Ulianov Theory and the Small Bang theory, which results in predictions that can be empirically tested:

- Log $(M_{Stellar} / M_{ASMBH}) = 2.963$
- $Log (M_{AStellar} / M_{SMBH}) = 2.285$

The derivation and analysis of these values will be further elaborated upon in subsequent sections of this article.

3 – Current State of Research on SMBH

The relationship between the masses of galaxies and the supermassive black holes (SMBHs) at their cores is a dynamic field of research in astrophysics and cosmology [5][6][11]. A well-established empirical correlation, known as the "M-sigma relation," underpins this investigation, linking the mass of a central SMBH with the velocity dispersion of stars within the galaxy's bulge. This correlation suggests an intrinsic connection between the growth of SMBHs and the formation and evolution of their host galaxies.

Astronomers Marconi and Hunt [8] introduced the M-sigma relation in 2003, named after the mass of the black hole (M) and the velocity dispersion ($\sigma =$ sigma) of stars in the galaxy's bulge. The M-sigma relation is often expressed as a power-law equation:

$$\log(\text{MBH}) = \alpha + \beta * \log(\sigma)$$

where:

MBH represents the mass of the SMBH.

 σ is the velocity dispersion sigma of stars in the bulge.

 α and β denote coefficients dependent on the galaxy sample and measurement methodology.

The numerical values within the M-sigma relation can vary based on the studied galaxy and SMBH sample [13]. However, there's a consistent trend where larger galaxies tend to possess more massive central black holes. The correlation's scatter is substantial, hinting at the potential influence of additional factors.

Key aspects regarding supermassive black holes [12] and lingering inquiries concerning their nature and origin include:

- Supermassive black holes are typically found at the centers of large galaxies.
- The time elapsed since the Big Bang is inadequate for black holes to reach billions of solar masses solely through accretion.
- Ancient quasars, exceptionally luminous celestial objects, are likely powered by supermassive black holes present since the early universe.
- Beyond their energy output, the connection between supermassive black holes and galaxy formation, as well as the broader universe's structure, is captivating.
- Intermediate-mass black holes might have emerged in the early universe from collapsing gas clouds or star collisions, potentially growing into supermassive scales through successive collisions and accretion. However, challenges arise due to the early universe's high temperature conditions and accretion rate limitations.
- Existing explanations for supermassive black hole formation possess constraints, yielding various rival theories involving dynamic processes and primordial black holes.
- The true origin of supermassive black holes remains enigmatic, with fundamental gaps in our comprehension.

- Galaxy mass and the central supermassive black hole's mass are correlated, yet the underlying nature of this link remains partly elusive.
- Mergers among supermassive black holes are theoretically plausible but encounter obstacles due to black hole dynamics and the "final parsec problem," where orbital decay occurs too gradually for mergers to transpire within the universe's age. Certain supermassive black holes, like those in pristine spiral galaxies, defy explanations via collisions with other galaxies, hinting at alternative formation mechanisms.
- The universe's age doesn't afford black holes the time required to evolve into supermassive dimensions solely through accretion.
- In spite of progress, considerable aspects concerning supermassive black holes are still unknown, with scientists anticipating unforeseen discoveries to reshape understanding.

To conclude this discussion on the significance of SMBH research, let us reflect on the perspective of eminent scientist Dr. M. Volonteri [5], who articulated [12] the following assertion:

"Supermassive black holes interest scientists for more than just their energy efficiency. Their formation and evolution are clearly connected to the development of galaxies, and to the even larger story of our entire Universe's history and structure. Solving the mystery of these cosmic giants would represent a significant step in scientists' ongoing effort to understand why things are the way they are. There are also theories about 'primordial black holes', which could have come into existence and begun growing before there were stars. But this is completely unknown territory. We don't have any observational proof to test this principle."

4 – Calculation of SMBH-Galaxie Mass Relations

Within the framework of the Ulianov Theory (UT), both a proton and an electron are represented as one-dimensional strings, each possessing an equal length Li (determined by the length of the imaginary time axis multiplied by the speed of light). As the collapse of imaginary time unfolds (from the viewpoint of an observer experiencing real time), these strings coil into distinct spherical membranes, harboring mass and electric charge either on their surfaces or within their volumes. Each string can be compacted (or wound) into a membrane in four distinct modes:

- 1D Mode: Strings wound around a 1D circular line with unit thickness (Planck length). This mode applies to photon membranes.
- 2D Mode: Strings wound around a 2D spherical surface with unit thickness (Planck length). This mode pertains to electron and positron membranes.
- 2.5D Mode: Strings wound around a 2D spherical surface with thickness H PL. This mode applies to muon electron membranes.
- 3D Mode: Strings wound around a 3D spherical volume. This mode corresponds to proton and antiproton membranes, as well as tau electron membranes.

In UT, the membrane masses are conceptualized as nano black holes (nBHs), characterized by unit masses significantly smaller than the Planck mass. Consequently, the event horizon of nBH remains inaccessible (smaller than a Planck length) unless a substantial number of nBHs aggregate in a confined space, thereby forming a black hole. The number of nBHs within a given membrane is defined by *Li* divided by the average length of the wound membrane (typically determined by the radius of the membrane multiplied by 2π).

For instance, concerning the proton, this model allows the establishment of an inversely proportional relationship between the radius of the proton membrane (which manifests as a solid sphere) and its mass through the following expression:

$$m_{prot} = \frac{2h}{\pi \, c \, r_{prot}} \tag{1}$$

Likewise, for the muon electron case, UT models facilitate the formulation of the following relation:

$$m_{muon} = m_{elec} \pi \sqrt{\frac{3\pi}{4} \frac{m_{prot}}{m_{elec}}}$$
(2)

In the Small Bang model, the behavior of black holes (BHs) differs according to their composition,– antimatter BHs (AMBHs) and matter BHs (MBHs), and how they interact with falling particles.

For AMBHs, only the 2D mode is accepted for all particles that fall within them. Consequently, when an antiproton enters an AMBH, the usual 3D packing of the antiproton is forbidden by the AMBH. As a result, the antiproton transitions from a 3D volume to a 2D surface, causing its mass to reduce to the value of a positron's mass (which equals that of an electron).

Conversely, MBHs accept only the 2.5D mode. Thus, when a proton falls into an MBH, its typical 3D packing converts to a 2.5D packing, causing a reduction in its observed mass. Similarly, when an electron falls into an MBH, its normal 2D packing transforms into a 2.5D packing, leading to an increase in its observed mass within the MBH, which becomes equivalent to the reduced proton mass. This occurs since both particles are confined to the 2.5D surface, which is the only available mode within the MBH.

In this "mass changing" model, the "mass energy" lost by the antiproton or proton upon falling into a BH is conserved by accelerating the BH's rotational speed. This, in turn, stores the "mass energy" as an increase in the BH's angular momentum energy, without resulting in rising of the BH's mass by the total mass of the antiproton or proton that fell in it. Importantly, the angular momentum of a BH is relative to the spacetime structure itself. Consequently, the total mass energy "liberated" by antiprotons or protons within the BH, enhances the rotation of both the BH and the galaxy formed around it.

The author believes that this phenomenon, which may currently be related to a type of "dark matter" effect, contributes to galaxies rotating at higher speeds than anticipated. For instance, the ASMBH in the Milky Way's center, exhibits heightened angular momentum, generating elevated rotational speeds for the galaxy. This leads to the notion of "invisible matter" or dark matter around the Milky Way, causing it to rotate faster than predicted only by our galaxy "luminous mass".

The Ulianov Theory posits that all AMBHs at the centers of the matter galaxies, convert 99.9% of their original "protons mass energy" into rotational kinetic energy, accelerating their angular velocity to a value 30,30 times greater than a normal value. This acceleration, in turn, propels the galaxy itself to rotate at a higher angular velocity in the opposite direction, creating the illusion of the galaxy's mass being 5.51 times greater than actual. Similarly, the UT proposes that an MBH at the center of an antimatter galaxy, converts 99.5% of its mass energy, into rotational kinetic energy, amplifying its angular velocity to a value 13,88 times greater. This causes the antimatter galaxy itself to rotate at an increased angular velocity in the opposite direction, fostering the impression that the galaxy's mass is 3.73 times greater than observed. Thus, differentiating an antimatter galaxy could potentially involve assessing the estimated amount of "dark matter" for each galaxy, with matter galaxies potentially displaying "dark matter" around 5.6 times the galaxy's mass, and antimatter galaxies around 3.7 times.

In the Small Bang model, the relationship between the mass of an antimatter SMBH and the mass of the matter galaxy it generates, can be deduced from the particles generated at the event horizon of the

rotating antimatter SMBH, during cosmic inflation. Antimatter particles are utilized by the ASMBH to exponentially increase its horizon event radius, while matter particles are expelled to form the surrounding galaxy. The equivalence of total electric charge between an ASMBH and the galaxy signifies that, the same number (N) of proton-antiproton and electron-positron pairs are generated, during cosmic inflation.

Given N antiprotons and N positrons being "consumed" by the ASMBH, and N protons and N electrons, being expelled in opposing high-speed jets along a spiral trajectory that shapes the entire galaxy. So, the relationship between the galaxy and the ASMBH's mass can be defined as:

Mass of matter Galaxy:

Muss of matter Sulaxy.	$\mathbf{M}_{\text{stellar}} = N \left(m_p + m_e \right)$	
	$\mathbf{M}_{\text{stellar}} = N \left(R m_{pe} \ m_e + m_e \right)$	
	$\mathbf{M}_{\text{stellar}} = N m_e (Rm_{pe} + 1)$	(3)
Mass of ASMBH:	$\mathbf{M}_{\mathrm{ASMBH}} = N \left(2\mathbf{D}[m_p] + m_e \right)$	
where $2D[m_p] = m_e$	$M_{ASMBH} = 2 N m_e$	(4)

By applying Equation (4) to Equation (3):

$$M_{\text{stellar}} / M_{\text{ASMBH}} = N m_e (Rm_{pe} + 1) / (2 N m_e)$$

$$M_{\text{stellar}} / M_{\text{ASMBH}} = (Rm_{pe} + 1) / 2 \qquad (5)$$

$$M_{\text{stellar}} / M_{\text{ASMBH}} = 918.5$$

$$\log (M_{\text{stellar}} / M_{\text{ASMBH}}) = 2.963 \approx 3 \qquad (6)$$

$$M_{\text{stellar}} \approx 1000 M_{\text{ASMBH}}$$

Thus, the model suggests that the mass of an antimatter SMBH will be approximately 0.1% of the mass of the galaxy that it created.

For a matter SMBH, a similar process unfolds, generating N proton-antiproton and electron-positron pairs during cosmic inflation. N antiprotons and N positrons are expelled by the SMBH, contributing to the creation of an antimatter galaxy. Conversely, N protons and N electrons are "consumed" by the SMBH to expand its event horizon. As particles enter the SMBH, the proton's winding factor shifts to mode 2.5D, leading to a mass reduction of the mode 3D mass of the proton, expressed as mode 2.5D[m_p]. This reduction is calculated using the formula: $m_p = m_e \sqrt{Rm_{pe}}$.

However, an additional factor of 3², related to the winding of proton strings around three types of (Ulianov Holes) uholes (similar to the normal formation of a proton through three types of quarks), results in 2.5D[m_p]: $m_p = \frac{m_e}{9} \sqrt{Rm_{pe}}$. Additionally, the electron undergoes a transition from 2D winding to 2.5D, and its mass within the matter BH, increases and becomes equal to that of the proton (inside the MBH), i.e., 2.5D[m_e] = 2.5D[m_p]: $m_p = \frac{m_e}{9} \sqrt{Rm_{pe}}$.

In this context, the relationship between the antimatter galaxy's mass and the matter SMBH mass can be defined as follows:

ъ σ

Mass of antimatter Galaxy:

$$M_{\text{stellar}} = N (m_p + m_e)$$

$$M_{\text{stellar}} = N (Rm_{pe} m_e + m_e)$$

$$M_{\text{stellar}} = N m_e (Rm_{pe} + 1)$$
(7)

Mass of matter SMBH:

$$M_{SMBH} = N (2.5D[m_p] + 2.5D[m_e])$$

where $2.5D[m_e] = 2.5D[m_p] = \frac{m_e}{9} \sqrt{Rm_{pe}}$.

$$M_{\rm SMBH} = 2N \frac{m_e}{9} \sqrt{Rm_{pe}}$$
(8)

Applying Equation (7) to Equation (7):

$$M_{\text{stellar}} / M_{\text{SMBH}} = \frac{N m_e (Rm_{pe} + 1)}{2N \frac{m_e}{9} \sqrt{Rm_{pe}}}$$

$$M_{\text{stellar}} / M_{\text{SMBH}} = \frac{9 (Rm_{pe} + 1)}{2\sqrt{Rm_{pe}}}$$

$$M_{\text{stellar}} / M_{\text{SMBH}} = 192.924$$

$$\log (M_{\text{stellar}} / M_{\text{SMBH}}) = 2.285$$
(10)

Thus, according to this model, the mass of a matter SMBH will be approximately 0.5% of the mass of the antimatter galaxy that it created.

The calculations presented are founded on the Small Bang model [14], and the relationships derived within the Ulianov Theory's fundamental particles model [21], and withing Ulianov Theory's strings models [17].

5 - Observation of SMBH-Galaxy Masses in Astronomical Databases

In this section, the focus shifts to the observation of astronomical data related to SMBHs. Numerous databases offer recorded mass values for both SMBHs and their host galaxies. If the theoretically predicted relationship between these two masses, as suggested by the Small Bang model and presented in equation (6), were a fixed factor of 1000, astronomers would likely have noticed this correlation long ago. However, in the absence of such a direct relationship, astronomers have established alternative connections, such as the M-sigma factor discussed in Section 3.

In the context of this topic, an examination of articles like [7] reveals tables containing observed and calculated mass values for SMBHs and their associated galaxies. In the provided article, authored by H. Suh et al., the selection of their sample of 100 MBHs is described as follows:

"We investigate the cosmic evolution of the ratio between black hole (BH) mass (MBH) and host galaxy total stellar mass (Mstellar) out to $z \sim 2.5$ for a sample of 100 X-ray-selected moderateluminosity, broad-line active galactic nuclei (AGNs) in the Chandra-COSMOS Legacy Survey... We obtain 100 broad-line AGNs covering the redshift range z = 0-2.5."

The table from Dr. Suh's research consists of 100 rows, each containing the following information:

- Column A: Object ID Identification of the object.
- Column B: Redshift Redshift of the spectral lines.
- Column C: log MBH Logarithm of the SMBH mass in terms of solar mass (MO) derived using the virial method. Values are provided with two decimal places and a single associated error range (±error).
- Column D: log Lbol Logarithm of AGN bolometric luminosity.
- Column E: log Mstellar Logarithm of the total stellar mass in terms of solar mass (MO) derived from SED fitting. Values are provided with two decimal places and an error range [-error, +error].
- Column F: Instrument Instrument used for spectroscopy.
- Column H: Line Broad emission line utilized.

The author then obtained these astronomical data table from [7], appending an additional initial column with line numbers to assign a unique point number to each SMBH and its corresponding galaxy. The complete dataset, the calculations and analysis, made by the author, and all graphics presented here, can be accessed in a excel table available at [34].

Table 1 illustrates an example of the utilized data, with three points highlighted in red to indicate potential issues in the reported errors theorical mass errors.

Line		D. J.L.*64		log	MBH	lo	og Mstell	ar	T	T • • • •	
Num.	Object ID	Redshift	log Lbol	Value	± error	Value	- error	+error	Instrument	Line	
1	cid_36	1.826	45.63	9.38	0.06	12.18	0.04	0	DEIMOS	Mg II	
2	cid_61	1.478	45.38	8.62	0	11.48	0.15	0	DEIMOS	Mg II	
3	cid_66	1.512	45.77	8.45	0.03	11.21	0.01	0.24	DEIMOS	Mg II	
12	cid_142	0.699	45.5	8.43	0.16	11.25	2.84	0	DEIMOS	Ηβ	
21	cid_358	0.372	45.61	8.32	0.11	10.66	1.17	0	DEIMOS	Ηα	
24	cid_175	1.627	45.51	8.47	0.77	11.09	0.03	0.18	DEIMOS	Mg II	
30	cid_481	2.283	45.68	8.72	0.01	11.22	0.06	0.12	DEIMOS	Mg II	
34	cid_512	1.516	45.98	8.41	0.06	11.99	0.09	0.06	FMOS	Нα	
41	cid_566	1.458	45.84	8.87	0.1	10.99	0.38	0.06	DEIMOS	Mg II	
62	cid_1174	0.088	45.58	5.85	0.01	8.01	0	0	DEIMOS	Ηα	
69	cid_2564	2.01	45.29	8.47	0.07	11.02	0.02	0.03	DEIMOS	Mg II	
76	lid_338	1.209	45.83	8.06	0.01	11.57	0.23	0	DEIMOS	Mg II	
95	lid_1538	1.523	46.03	8.19	0.05	11.84	0.06	0.06	FMOS	Ηα	
99	lid_1878	1.608	45.69	8.9	0.02	11.67	0.04	0	FMOS	Ηα	
100	lid_3456	2.146	45.03	8.02	0.57	11.87	0.06	0	DEIMOS	Mg II	

 Table 1: selection of lines illustrating the complete used data table presented in[7]. Three points highlighted in red point out instances where reported errors in the table might have posed issues.

Figure 1(a) presents a plot with points defined by the logarithm of the galaxy's mass (log Mstellar) against the logarithm of the MBH's mass (log MBH). The orange dashed line represents the theoretically expected relationship (log MBH = log Mstellar - 2.963), while the blue line signifies the relationship derived from linear interpolation of the 100 points. The interpolation yields the equation

 $(Log(M_{SMBH}) = 0.672 Log(M_{Stellar}) + 0.9142)$, which significantly diverges from the expected theoretical value.

Figure 1(b) depicts a plot featuring 100 values for the ratio $(\log(M_{Stellar} / M_{SMBH}))$. In theory, this plot should manifest as a straight line of points situated at the y-coordinate of 3.0. However, instead of this anticipated linearity, scattered points are observed within a range spanning from 1.5 to 3.8. This observation indicates a variable $(M_{Stellar}/M_{SMBH})$ ratio spanning, from 32 to 6300, an approximately 200-fold variation. This is in contrast to the predicted fixed ratio of 2.964 given by equation (6).

Upon examining the graphs in Figure 1, it becomes apparent that the theoretical relationships proposed by the Ulianov Theory, and Small Bang models, between galaxy mass and SMBH mass are not reflected in actual astronomical data.

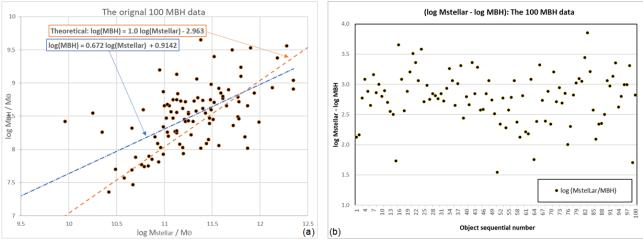


Figure 1 - a) Graph illustrating a logarithmic plane, depicting the mass of each SMBH in relation to the mass of its respective galaxy; b) Logarithm of the ratio (Mstellar / MBH).

However, before dismissing the Small Bang model, it's crucial to acknowledge the existence of both highly accurate and less accurate mass values within the dataset of 100 points representing SMBH mass and galaxy mass. Some of these values exhibit remarkably low mass total errors, measuring less than 0.1. Conversely, there are instances of larger error values, such as those highlighted in Table 1 for points 24, 21, and 12. These points have corresponding maximum errors of 0.77, 1.17, and a substantial 2.84, rendering them significantly erroneous and practically invalidating their inclusion in the graphs and calculations. To account for these theoretical mass measurement errors introduced by optical instruments (referred to as mass errors), an analysis of the logarithm-subtracted graph was conducted. The goal was to estimate a theoretical maximum mass measurement error for each data point. This generates a log(mass) total error, associated with the log(mass) subtraction:

$$Log(M_{Stellar}/M_{SMBH}) = Log(M_{Stellar}) - Log(M_{SMBH})$$
(11)

The calculation of the mass total error was a straightforward process, involving the addition of errors attributed to $\text{Log}(M_{SMBH})$ mass (±error, from Table 1) and the average error associated with $Log(M_{Stellar})$ mass (+error and -error, from Table 1), for all 100 points in the dataset. Once this estimated mass total error was determined, the complete set of data points was reorganized in

ascending order based on this total error. This reorganization led to a new visual representation of the points on the graph in Figure 1(b), which is presented in this revised arrangement in Figure 2(a).

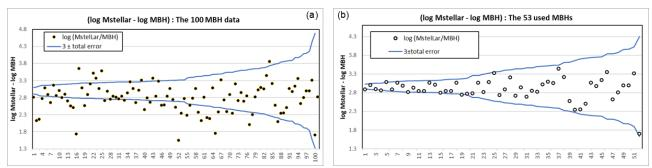


Figure 2 - a) Graph depicting the logarithm of the ratio (Mstellar / MBH) with points ordered based on the maximum total error in each measurement. b) Same graph with only 53 points selected within the range of $3 \pm total$ error.

Upon conducting this analysis of the reorganized data, two distinct groups of points become apparent: the first group includes 54 points (used MBH points) falling within the range defined by the blue lines (3+total error and 3-total error) as depicted in Figure 2(b), while the second group consists of 47 points (unused MBH pointes), lying outside this range, as illustrated in Figure 3(a).

Within the blue range, the used points, consistently converge towards a value near 3.00, with random errors falling within the \pm total error range. This suggests that ideally, all 54 used points within this range should converge to the theoretical value of 2.963, deviating from it due to random measurement errors. As the actual relation between galaxy mass and ASMBH mass can be expressed as $Log(M_{Stellar[pt]}/M_{ASMBH[pt]}) = 2.963$, a new concept of measurement error can be introduced to this dataset. For each Antimatter SMBH point (pt), this measurement error can be calculated using the formula:

$$Measur_{error[pt]} = 2.964 - \left(Log(M_{Stellar[pt]}) - Log(M_{ASMBH[pt]}) \right)$$
(12)

Upon closer examination of these newly calculated measurement errors and the total errors associated with the 47 unused points (as shown in Figure 3(b)), it becomes evident that several points exhibit relatively high measurement errors. However, a significant proportion of these 47 points fall within a measurement error limit below (total error + 0.2).

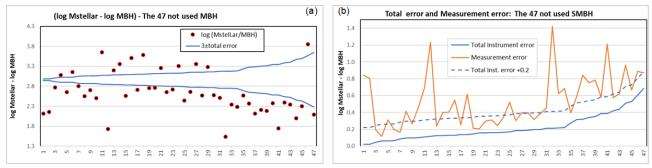


Figure 3 - a) Same graph as in 2(b) with the remaining 47 points selected outside the range of $3 \pm total \, error$; b) Graph depicting the total error and theoretical measurement error for the 47 points from Figure 3(a).

This new analysis, has successfully identified 77 points that fall within the range of $2.963 \pm$ (total error + 0.2), allowing us to classify them as antimatter SMBHs. This classification aligns with the theoretical relation of 2.963, which was calculated in section 4 based on the UT model of ASMBHs behavior.

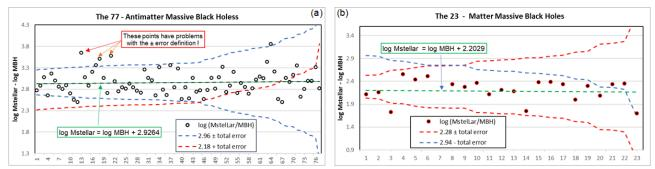


Figure 4-a) Graph showing the logarithm of the (Mstellar/MBH) ratio with points arranged based on the total theorical error in each mass measurement, featuring 77 points classified as antimatter SMBHs. b) Same graph as in 4(a) with the remaining 23 points defined as matter SMBHs selected within a range of $2.28 \pm total$ error.

This classification can accurately be applied to 74 of the used points. However, it's worth noting that 3 used points (points 34, 76, and 95 in Table 1, indicated in red to highlight their total errors) displayed mass total errors initially reported as 0.20. Upon recalculating the measurement errors, we found them to be 0.60, three times greater than the theoretical mass total error initially calculated by the astronomers who compiled the 100 MBH data set.

For the remaining 23 unused points, they will be considered as matter SMBHs. As such, a new measurement error for these matter galaxies can be calculated using the formula:

$$Measur_{error[pt]} = 2.285 - \left(Log(M_{AStellar[pt]}) - Log(M_{SMBH[pt]}) \right)$$
(13)

Figures 5(a) and 5(b) depict the new measurement errors alongside the standard mass total errors for all 100 points. These graphics show that a total of 75 points possess measurement errors smaller than the predicted mass total errors. Among them, 22 points fall within the range of [total error to total error + 0.2]. Only three points, as previously mentioned, exhibited discrepancies between the standard mass total error and the new measured mass error.

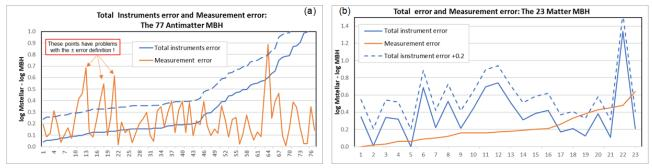


Figure 5 - a) Graph showing the total error and the theoretically defined measurement error for the 77 antimatter SMBHs. b) Same graph as in 5(a), but for the 23 matter SMBHs.

With this additional error correction, 24 more points can be classified as antimatter SMBHs, generating a total of 77 identified ASMBH, as shown in Figure 5(a), while the remaining 23 points are classified as matter SMBHs placed in antimatter galaxies, as presented in Figure 5(b). Thus, the

data table was divided into two groups: a matter galaxies table (MGT) with 77 points and an antimatter galaxies table (AMGT) with 23 points.

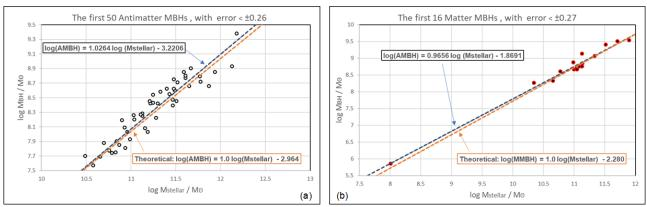


Figure 6 - a) Graph showing a logarithmic plot with the mass of 50 antimatter SMBHs relative to the mass of their host galaxies. Only 50 points from the Antimatter SMBH - Matter Galaxy Table (out of 77 available) were used where the total error is less than ± 0.26 ; b) Graph showing a logarithmic plot with the mass of 16 matter SMBHs relative to the mass of their host galaxies of antimatter. Only 16 points from the Matter SMBH - Antimatter Galaxy Table (out of 23 available) were used, where the total error is less than ± 0.27 .

After excluding 33% of the points with higher mass errors (greater than 0.26) from each table, a total of 66 mass points (50 points in MGT and 16 points in AMGT) were utilized to create the graphs in Figure 6. These graphs reveal that, by separating the SMBHs into two distinct groups and removing the points with higher mass total errors, a nearly perfect correlation between the theoretical orange lines and the interpolated blue lines becomes apparent, as depicted in Figures 6(a) and 6(b).

Finally, Figure 7 visually represents the division between matter and antimatter SMBHs in relation to their relationships with galaxy masses using all 100 data points. The distinction between the theoretical lines (in orange) and the interpolated lines (in blue) is more pronounced here, as the inclusion of high error points contributes to errors in the blue interpolated lines. Moreover, it's clear from the plot that two distinct groupings exist, confirming the division between matter and antimatter galaxies. This observation is further supported by this dataset of 100 points.

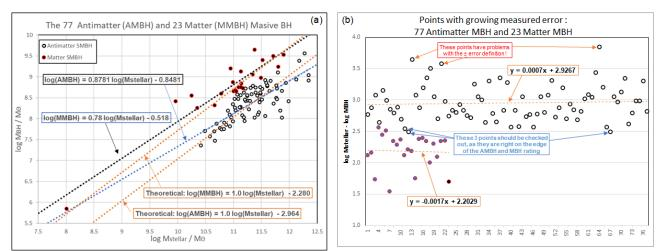


Figure 7 - a) Graph showing a logarithmic plot with the mass of each type of SMBH relative to the mass of its host galaxy; b) Logarithm of the ratio (Mstellar / MBH) for the two types of SMBHs.

In Figure 7(a), it becomes apparent that antimatter galaxies are not only smaller but also less abundant compared to matter galaxies. This observation aligns with the Small Bang hypothesis, suggesting that

the growth of matter μ BHs is slower, leading to the formation of smaller antimatter galaxies, and that matter μ BH have a higher probability of annihilation due to collisions with larger-mass antimatter μ BHs. This characteristic is evident in Figure 8, where galaxies are arranged according to their names, masses and redshifts. Antimatter galaxies are positioned at the lower end, and as the mass increases, about 90% of the galaxies transition to being matter galaxies, in accordance with the predictions of the Small Bang model.

Regarding the mass of matter SMBHs, which are responsible for generating antimatter galaxies, their mass distribution should resemble that of the antimatter galaxies they inhabit. However, despite the slower growth rate of μ BHs, the observed mass within them (for the same number of absorbed particles) is five times greater. Consequently, matter SMBHs occupy an intermediate position in the mass ranking, as depicted in Figure 8.

The classification of objects based on names and redshifts provides insight into the proximity of galaxies in angular direction (as similar names usually indicate nearby regions) and distance (matching redshifts). From Figure 8, it can be inferred that antimatter galaxies [cid_399, cid_340, cid_346] are likely part of the same cluster. Given that the analysis involves a sample of only 100 observed galaxies, distributed across a vast spatial volume, it explains the observation of a single cluster of antimatter galaxies. Thus, the present analysis warrants extension to the entire available database, comprising thousands of galaxies, to confirm whether these galaxies are indeed distributed in isolated clusters of the same type, as predicted by the Small Bang model.

																				1
		G	alaxies	sorted	l by obje	ect nam	e							Gala	xies sor	rted by	Mass			
1	2	3	4	5	6	7	8	9	10	C		lid 1453		cid 130	lid 638	cid 632	cid 302	cid 358	cid 272	cid 120
cld_36	cld_61	cld_66	cld_69	cld_70	cld_87	cld_98	cld_102	cld_103			8.01	9.96	10.25	10.35	10.42	10.49	10.58	10.66	10.66	10.67
11 cld 120	12 cld 142	13 cld 157	14 cld 162	15 cld 175	16 cld 179	17 cld_307	18 cld 340	19 cld 346	20 cld 356	^c	cld_958 10.7	10.76	cld_1913 10.78	cid_98 10.79	cld_1222 10.83	cld_110 10.84	cld_531 10.87	cld_3385 10.9	10.93	lld_485 10.94
21	22	23	24	25	26	27	28	29	30	c		cid 807	cld 556	cld 566	lid 286	cld 536	cid 2564	cid 103		cld 1031
	cld_369	cld_389	cld_395		cld 438	cld_452	cld_454	cld_467	cld 481		10.95	10.96	10.99	10.99	10.99	11	11.02	11.03	11.03	11.04
31	32	33	34	35	36	37	38	39	40	c	cld_369	cld_452	cld_102	cld_175	cld_356	cld_340	cld_389	cld_933	cld_1141	lld_291
	cid 495	cid 510	cid 512	cid 513	cid 517	cid 531	cid 536	cid 543			11.05	11.07	11.09	11.09	11.11	11.13	11.13	11.13	11.13	11.13
41	42	43	44	45	46	47	48	49	50				cid 1167		lid 736	lid 636	cid 66	cid 69	cid 481	cid 142
	cid 566	cid 596	cid 599	cid 604	cid 632	cid 642	cid 644	cid 807	cid 864		11.14	11.16	11.17	11.19	11.19	11.2	11.21	11.22	11.22	11.25
51 cid 925	52 cid 933	53 cid 958	54 cid 997	55 cid 1031	56 cid 1044	57 cid 1104	58 cid 1109	59 cid 1141	60 cid 1167		cid 157 11.25	lid 437 11.25	lid 1476 11.28	lid 738 11.3	cid 548 11.31	cid 642 11.33	cid 492 11.34	lid 1590 11,35	lid 961 11.38	lid 1305 11.38
61	62	63	64	65	66	67	68	69	70			cid 3242		cid 1170	lid 381	cid 644	cid 864		cid 2252	
									cid 2728	IIIĭ	11.4	11.4	11.43	11.44	11.46	11.47	11.47	11.48	11.48	11.49
71	72	73	74	75	76	77	78	79	80	1	lld_405	cld_517	cld_454	cld_495	cld_307	lld_338	cld_70	cld_87	cld_179	lld_1502
cld_3021			lld_286	lld_291	lld_338	lld_381	lld_405	lld_437	lld_485		11.49	11.51	11.52	11.52	11.57	11.57	11.59	11.61	11.61	11.65
81	82	83	84	85	86	87	88	89	90			cld_395			lld_1273	cld_925	lld_1565	cld_399		lld_1538
lld_491	lld_579	lld_592	lld_636 94	lld_638	lld_685	lld_736	lid_738	lid_961	lid_1273		11.67	11.71	11.72	11.77	11.77	11.78	11.78	11.8	11.8	11.84
91	92 lld 1453	93		95 lid 1538	96 Ild 1565	97 Ud 4500	98 lid 1802	99	100 IId 3456		lld_491 11.87	lld_3456 11.87	cld_346 11.9	cld_997 11.94	cld_512 11.99	cld_1930 12.13	cld_36 12.18	cld_467 12.285	lld_592 12.35	lid_685 12.35
			_	-	-	_	_													
							-	-												
					ed by R			-						alaxies	sorted	by SMI	BH Mas	5		
cid 117	cid 358	cid 142	cid 110	lid 1453	lid 381	cid 632	- lid 291	cid 536	- cid 492		:ld_117	lid_638	G cld_120	cld_302	cld_272	cld_632	cid_98	cld_122		lid_485
0.088	0.372	0.699	cid 110 0.729	lid 1453 0.736	lid 381 0.767	cid 632 0.825	0.851	0.88	- cid 492 0.967		5.85	7.36	G cid_120 7.47	cid_302 7.57	cid_272 7.69	cld_632 7.7	cid_98 7.74	cld_122 7.75	7.77	7.81
0.088 cld_69	0.372 cld_644	0.699 cld_120	cid 110 0.729 cld_356	lid 1453 0.736 cld_599	lid 381 0.767 cld_513	cid 632 0.825 cld_510	0.851 cld_369	0.88 IId_286	cid 492 0.967 Ild_338		5.85 cid 531	7.36 cid 958	G cld_120 7.47 cid 110	cld_302 7.57 lid 286	cld_272 7.69 lid 636	cld_632 7.7 lid 1305	cld_98 7.74 lid 3456	cld_122 7.75 cid 807	7.77 lid 736	7.81 lid 338
0.088 cld_69 0.979	0.372 cld_644 0.986	0.699 cld_120 1.002	cid 110 0.729 cld_356 1.034	lid 1453 0.736 cld_599 1.081	lid 381 0.767 cld_513 1.122	cid 632 0.825 cld_510 1.131	0.851 cld_369 1.172	0.88 IId_286 1.205	cid 492 0.967 Ild_338 1.209	c	5.85 cid 531 7.85	7.36 cid 958 7.88	G cld_120 7.47 cid 110 7.9	cld_302 7.57 lid 286 7.93	cld_272 7.69 lid 636 7.94	cld_632 7.7 lid 1305 8.02	cid_98 7.74 lid 3456 8.02	cld_122 7.75 cid 807 8.03	7.77 lid 736 8.03	7.81 lid 338 8.06
0.088 cld_69	0.372 cld_644	0.699 cld_120	cid 110 0.729 cld_356	lid 1453 0.736 cld_599	lid 381 0.767 cld_513	cid 632 0.825 cld_510	0.851 cld_369	0.88 IId_286	cid 492 0.967 Ild_338	c	5.85 cid 531 7.85	7.36 cid 958 7.88	G cld_120 7.47 cid 110	cld_302 7.57 lid 286 7.93	cld_272 7.69 lid 636 7.94	cld_632 7.7 lid 1305 8.02	cld_98 7.74 lid 3456	cld_122 7.75 cid 807 8.03	7.77 lid 736 8.03	7.81 lid 338
0.088 cld_69 0.979 lld_1305	0.372 cld_644 0.986 lld_437	0.699 cld_120 1.002 lld_1476	cid 110 0.729 cld_356 1.034 lld_736 1.264 cld_1281	lid 1453 0.736 cld_599 1.081 cld_543	lid 381 0.767 cld_513 1.122 cld_157	cid 632 0.825 cld_510 1.131 cld_604	0.851 cld_369 1.172 cld_1031	0.88 IId_286 1.205 cId_642	cid 492 0.967 Ild_338 1.209 cld_452 1.406 cld_98		5.85 cid 531 7.85 id 1802	7.36 cid 958 7.88 cid 1109	G cld_120 7.47 cid 110 7.9 cid 1170	cld_302 7.57 lid 286 7.93 lid 381	cld_272 7.69 lid 636 7.94 cid 3385	cld_632 7.7 lid 1305 8.02 lid 1538	cld_98 7.74 lid 3456 8.02 cid 1031	cld_122 7.75 cid 807 8.03 lid 1476 8.22	7.77 lid 736 8.03 cid 933	7.81 lid 338 8.06 <mark>cid 1305</mark>
0.088 cld_69 0.979 lld_1305 1.247 lld_638 1.421	0.372 cld_644 0.986 lld_437 1.26 cld_103 1.431	0.699 cld_120 1.002 lld_1476 1.263 lld_405 1.434	cid 110 0.729 cld_356 1.034 lld_736 1.264 cld_1281 1.444	lid 1453 0.736 cld_599 1.081 cld_543 1.298 cld_566 1.458	lid 381 0.767 cld_513 1.122 cld_157 1.333 lld_738 1.477	cid 632 0.825 cld_510 1.131 cld_604 1.343 cld_61 1.478	0.851 cld_369 1.172 cld_1031 1.358 cld_454 1.478	0.88 IId_286 1.205 cId_642 1.369 cId_2728 1.506	cid 492 0.967 IId_338 1.209 cld_452 1.406 cld_98 1.506		5.85 cid 531 7.85 id 1802 8.08 cid 103 8.26	7.36 cid 958 7.88 cid 1109 8.09 cid 356 8.27	G cld_120 7.47 cid 110 7.9 cid 1170 8.09 lid 291 8.28	cld_302 7.57 lid 286 7.93 lid 381 8.15 cid 358 8.32	cld_272 7.69 lid 636 7.94 cid 3385 8.19 cid 556 8.34	cld_632 7.7 lid 1305 8.02 lid 1538 8.19 cid 510 8.36	cld_98 7.74 lid 3456 8.02 cid 1031 8.2 cid 644 8.39	cld_122 7.75 cid 807 8.03 lid 1476 8.22 cid 512 8.41	7.77 lid 736 8.03 cid 933 8.25 lid 1453 8.42	7.81 lid 338 8.06 cid 1305 8.26 cid 69 8.42
0.088 cld_69 0.979 lld_1305 1.247 lld_638 1.421 lid 961	0.372 cld_644 0.986 lld_437 1.26 cld_103 1.431 cid_66	0.699 cld_120 1.002 lld_1476 1.263 lld_405 1.434 cid 512	cid 110 0.729 cld_356 1.034 lld_736 1.264 cld_1281 1.444 lid 1538	lid 1453 0.736 cld_599 1.081 cld_543 1.298 cld_566 1.458 cid 3242	lid 381 0.767 cld_513 1.122 cld_157 1.333 lld_738 1.477 cid 389	cid 632 0.825 cld_510 1.131 cld_604 1.343 cld_61 1.478 lid 1502	0.851 cld_369 1.172 cld_1031 1.358 cld_454 1.478 lid 592	0.88 IId_286 1.205 cId_642 1.369 cId_2728 1.506 cid_1044	cid 492 0.967 IId_338 1.209 cld_452 1.406 cld_98 1.506 cld_98		5.85 cid 531 7.85 id 1802 8.08 cid 103 8.26 Ild_738	7.36 cid 958 7.88 cid 1109 8.09 cid 356 8.27 cld_142	G cld_120 7.47 cid 110 7.9 cid 1170 8.09 lid 291 8.28 cld_66	cld_302 7.57 lid 286 7.93 lid 381 8.15 cid 358 8.32 cld_517	cld_272 7.69 lid 636 7.94 cid 3385 8.19 cid 556 8.34 lid_1565	cld_632 7.7 lid 1305 8.02 lid 1538 8.19 cid 510 8.36 cld_2564	cld_98 7.74 lid 3456 8.02 cid 1031 8.2 cid 644 8.39 cld_175	cld_122 7.75 cid 807 8.03 lid 1476 8.22 cid 512 8.41 cld_864	7.77 lid 736 8.03 cid 933 8.25 lid 1453 8.42 lid_1273	7.81 lid 338 8.06 cid 1305 8.26 cid 69 8.42 lld_437
0.088 cld_69 0.979 lld_1305 1.247 lld_638 1.421 lid 961 1.507	0.372 cld_644 0.986 lld_437 1.26 cld_103 1.431 cid_66 1.512	0.699 cld_120 1.002 lld_1476 1.263 lld_405 1.434 cid 512 1.516	cid 110 0.729 cld_356 1.034 lld_736 1.264 cld_1281 1.444 lid 1538 1.523	lid 1453 0.736 cld_599 1.081 cld_543 1.298 cld_566 1.458 cid 3242 1.53	lid 381 0.767 cld_513 1.122 cld_157 1.333 lld_738 1.477 cid 389 1.537	cid 632 0.825 cld_510 1.131 cld_604 1.343 cld_61 1.478 lid 1502 1.541	0.851 cld_369 1.172 cld_1031 1.358 cld_454 1.478 lid 592 1.561	0.88 IId_286 1.205 cId_642 1.369 cId_2728 1.506 cid_1044 1.566	cid 492 0.967 Ild_338 1.209 cld_452 1.406 cld_98 1.506 cid 1930 1.568		5.85 cid 531 7.85 id 1802 8.08 cid 103 8.26 IId_738 8.42	7.36 cid 958 7.88 cid 1109 8.09 cid 356 8.27 cid_142 8.43	G cld_120 7.47 cid 110 7.9 cid 1170 8.09 lid 291 8.28 cld_66 8.45	cld_302 7.57 lid 286 7.93 lid 381 8.15 cid 358 8.32 cld_517 8.45	cld_272 7.69 lid 636 7.94 cid 3385 8.19 cid 556 8.34 lid_1565 8.46	cld_632 7.7 lid 1305 8.02 lid 1538 8.19 cid 510 8.36 cld_2564 8.47	cld_98 7.74 lid 3456 8.02 cid 1031 8.2 cid 644 8.39 cld_175 8.47	cld_122 7.75 cid 807 8.03 lid 1476 8.22 cid 512 8.41 cld_864 8.47	7.77 lid 736 8.03 cid 933 8.25 lid 1453 8.42 lid_1273 8.49	7.81 lid 338 8.06 cid 1305 8.26 cid 69 8.42 lld_437 8.54
0.088 cld_69 0.979 lld_1305 1.247 lld_638 1.421 lid 961 1.507 lid 1565	0.372 cld_644 0.986 lld_437 1.26 cld_103 1.431 cid_66 1.512 lid_1590	0.699 cld_120 1.002 lld_1476 1.263 lld_405 1.434 cid 512 1.516 cid 87	cid 110 0.729 cld_356 1.034 lld_736 1.264 cld_1281 1.444 lid 1538 1.523 cid 556	lid 1453 0.736 cld_599 1.081 cld_543 1.298 cld_568 1.458 cld 3242 1.53 lid 1878	lid 381 0.767 cld_513 1.122 cld_157 1.333 lld_738 1.477 cid 389 1.537 cid 864	cid 632 0.825 cld_510 1.131 cld_604 1.343 cld_61 1.478 lid 1502 1.541 lid 1273	0.851 cld_369 1.172 cld_1031 1.358 cld_454 1.478 lid 592 1.561 cid 175	0.88 IId_286 1.205 cId_642 1.369 cId_2728 1.506 cid 1044 1.566 cid 70	cid 492 0.967 Ild_338 1.209 cld_452 1.406 cld_98 1.506 cid 1930 1.568 cid 548		5.85 cid 531 7.85 id 1802 8.08 cid 103 8.26 Ild_738 8.42 id_1281	7.36 cid 958 7.88 cid 1109 8.09 cid 356 8.27 cid_142 8.43 cid_596	G cld_120 7.47 cid 110 7.9 cid 1170 8.09 lid 291 8.28 cld_66 8.45 cld_1141	cld_302 7.57 lid 286 7.93 lid 381 8.15 cid 358 8.32 cld_517 8.45 cld_157	cld_272 7.69 lid 636 7.94 cid 3385 8.19 cid 556 8.34 lid_1565 8.46 cld_452	cld_632 7.7 lid 1305 8.02 lid 1538 8.19 cid 510 8.36 cld_2564 8.47 cld_642	cld_98 7.74 lid 3456 8.02 cid 1031 8.2 cid 644 8.39 cld_175 8.47 cld_1913	cld_122 7.75 cid 807 8.03 lid 1476 8.22 cid 512 8.41 cld_864 8.47 cld_604	7.77 lid 736 8.03 cid 933 8.25 lid 1453 8.42 lid_1273 8.49 cld_599	7.81 lid 338 8.06 cid 1305 8.26 cid 69 8.42 lld_437 8.54 cld_3242
0.088 cld_69 0.979 lld_1305 1.247 lld_638 1.421 lid 961 1.507 lid 1565 1.592	0.372 cld_644 0.986 lld_437 1.26 cld_103 1.431 cid_66 1.512 lid_1590 1.596	0.699 cld_120 1.002 lld_1476 1.263 lld_405 1.434 cid 512 1.516 cid 87 1.606	cid 110 0.729 cld_356 1.034 lld_736 1.264 cld_1281 1.444 lid 1538 1.523 cid 556 1.607	lid 1453 0.736 cld_599 1.081 cld_543 1.298 cld_566 1.458 cid 3242 1.53 lid 1878 1.608	lid 381 0.767 cld_513 1.122 cld_157 1.333 lld_738 1.477 cid 389 1.537 cid 864 1.617	cid 632 0.825 cld_510 1.131 cld_604 1.343 cld_61 1.343 cld_61 1.478 lid 1502 1.541 lid 1273 1.622	0.851 cld_369 1.172 cld_1031 1.358 cld_454 1.478 lid 592 1.561 cid 175 1.627	0.88 IId_286 1.205 cId_642 1.369 cId_2728 1.506 cid 1044 1.566 cid 1044 1.566 cid 70 1.638	cid 492 0.967 IId_338 1.209 cld_452 1.406 cld_98 1.506 cid 1930 1.568 cid 548 1.639		5.85 cid 531 7.85 id 1802 8.08 cid 103 8.26 Ild_738 8.42 id_1281 8.55	7.36 cid 958 7.88 cid 1109 8.09 cid 356 8.27 cid_142 8.43 cid_596 8.55	G cld_120 7.47 cid 110 7.9 cid 1170 8.09 lid 291 8.28 cld_66 8.45 cld_1141 8.56	cld_302 7.57 lid 286 7.93 lid 381 8.15 cid 358 8.32 cld_517 8.45 cld_157 8.56	cld_272 7.69 lid 636 7.94 cid 3385 8.19 cid 556 8.34 lld_1565 8.46 cld_452 8.57	cld_632 7.7 lid 1305 8.02 lid 1538 8.19 cid 510 8.36 cld_2564 8.47 cld_642 8.58	cld_98 7.74 lid 3456 8.02 cid 1031 8.2 cid 644 8.39 cld_175 8.47 cld_1913 8.6	cld_122 7.75 cid 807 8.03 lid 1476 8.22 cid 512 8.41 cld_864 8.47 cld_604 8.6	7.77 lid 736 8.03 cid 933 8.25 lid 1453 8.42 lid_1273 8.49 cld_599 8.62	7.81 lid 338 8.06 cid 1305 8.26 cid 69 8.42 lid_437 8.54 cld_3242 8.62
0.088 cld_69 0.979 lld_1305 1.247 lld_638 1.421 lid 961 1.507 lid 1565 1.592	0.372 cld_644 0.986 lld_437 1.26 cld_103 1.431 cid_66 1.512 lid_1590	0.699 cld_120 1.002 lld_1476 1.263 lld_405 1.434 cid 512 1.516 cid 87	cid 110 0.729 cld_356 1.034 lld_736 1.264 cld_1281 1.444 lid 1538 1.523 cid 556	lid 1453 0.736 cld_599 1.081 cld_543 1.298 cld_566 1.458 cid 3242 1.53 lid 1878 1.608	lid 381 0.767 cld_513 1.122 cld_157 1.333 lld_738 1.477 cid 389 1.537 cid 864	cid 632 0.825 cld_510 1.131 cld_604 1.343 cld_61 1.478 lid 1502 1.541 lid 1273	0.851 cld_369 1.172 cld_1031 1.358 cld_454 1.478 lid 592 1.561 cid 175	0.88 IId_286 1.205 cId_642 1.369 cId_2728 1.506 cid 1044 1.566 cid 70	cid 492 0.967 Ild_338 1.209 cld_452 1.406 cld_98 1.506 cid 1930 1.568 cid 548		5.85 cid 531 7.85 id 1802 8.08 cid 103 8.26 Ild_738 8.42 id_1281	7.36 cid 958 7.88 cid 1109 8.09 cid 356 8.27 cid_142 8.43 cid_596	G cld_120 7.47 cid 110 7.9 cid 1170 8.09 lid 291 8.28 cld_66 8.45 cld_1141	cld_302 7.57 lid 286 7.93 lid 381 8.15 cid 358 8.32 cld_517 8.45 cld_157	cld_272 7.69 lid 636 7.94 cid 3385 8.19 cid 556 8.34 lid_1565 8.46 cld_452	cld_632 7.7 lid 1305 8.02 lid 1538 8.19 cid 510 8.36 cld_2564 8.47 cld_642	cld_98 7.74 lid 3456 8.02 cid 1031 8.2 cid 644 8.39 cld_175 8.47 cld_1913	cld_122 7.75 cid 807 8.03 lid 1476 8.22 cid 512 8.41 cld_864 8.47 cld_604	7.77 lid 736 8.03 cid 933 8.25 lid 1453 8.42 lid_1273 8.49 cld_599 8.62	7.81 lid 338 8.06 cid 1305 8.26 cid 69 8.42 lld_437 8.54 cld_3242
0.088 cld_69 0.979 lld_1305 1.247 lld_638 1.421 lid 961 1.507 lid 1565 1.592 cid 438	0.372 cld_644 0.986 lld_437 1.26 cld_103 1.431 cid 66 1.512 lid 1590 1.596 cid 1141	0.699 cld_120 1.002 lld_1476 1.263 lld_405 1.434 cid 512 1.516 cid 87 1.606 cid 3021	cid 110 0.729 cld_356 1.034 lld_736 1.264 cld_1281 1.444 lid 1538 1.523 cid 556 1.607 cid 1222	lid 1453 0.736 cld_599 1.081 cld_543 1.298 cld_566 1.458 cid 3242 1.53 lid 1878 1.608 cid 807	lid 381 0.767 cld_513 1.122 cld_157 1.333 lld_738 lld_738 1.477 cid 389 1.537 cid 864 1.617 cid 1170 1.814	cid 632 0.825 cld_510 1.131 cld_604 1.343 cld_61 1.478 lid 1502 1.541 lid 1273 1.622 cid 925	0.851 cld_369 1.172 cld_1031 1.358 cld_454 1.478 lid 592 1.561 cid 175 1.627 cid 3385 1.819	0.88 IId_286 1.205 cId_642 1.369 cId_2728 1.506 cid 1044 1.566 cid 1044 1.638 cid 36	cid 492 0.967 IId_338 1.209 cld_452 1.406 cld_98 1.506 cid 1930 1.568 cid 548 1.639 cid 1109 1.827		5.85 cid 531 7.85 id 1802 8.08 cid 103 8.26 lld_738 8.42 cid_1281 8.55 cld_61	7.36 cid 958 7.88 cid 1109 8.09 cid 356 8.27 cid_142 8.43 cid_596 8.55 cid_536	G cld_120 7.47 cid 110 7.9 cid 1170 8.09 lid 291 8.28 cld_66 8.45 cld_1141 8.56 cld_369	cld_302 7.57 lid 286 7.93 lid 381 8.15 cld 358 8.32 cld_517 8.45 cld_157 8.56 lid_1502 8.66	cld_272 7.69 lid 636 7.94 cid 3385 8.19 cid 556 8.34 lid_1565 8.46 cld_452 8.57 lid_491	cld_632 7.7 lid 1305 8.02 lid 1538 8.19 cid 510 8.36 cld_2564 8.47 cld_642 8.58 cld_543	cld_98 7.74 lid 3456 8.02 cid 1031 8.2 cid 644 8.39 cld_175 8.47 cld_1913 8.6 cld_454	cld_122 7.75 cid 807 8.03 lid 1476 8.22 cid 512 8.41 cld_864 8.47 cld_604 8.6 cld_481	7.77 lid 736 8.03 cid 933 8.25 lid 1453 8.42 lid_1273 8.49 cld_599 8.62 cld_925	7.81 lid 338 8.06 cid 1305 8.26 cid 69 8.42 lid_437 8.54 cid_3242 8.62 cid_1167
0.088 cld_69 0.979 lld_1305 1.247 lld_638 1.421 lid 961 1.507 lid 1565 1.592 cid 438 1.65 cld_596 1.836	0.372 cld_644 0.986 lld_437 1.26 cld_103 1.431 cid 66 1.512 lid 1590 1.596 cid 1141 1.661 cld_531 1.845	0.699 cld_120 1.002 lld_1476 1.263 lld_405 1.434 cid 512 1.516 cid 87 1.606 cid 3021 1.755 cld_102 1.847	cid 110 0.729 cld_356 1.034 lld_736 1.264 cld_1281 1.444 lid 1538 1.523 cid 556 1.607 cid 1222 1.759 cld_179 1.85	lid 1453 0.736 cld_599 1.081 cld_543 1.298 cld_568 1.458 cid 3242 1.53 lid 1878 1.608 cid 807 1.796 cld_1167 1.855	lid 381 0.767 cld_513 1.122 cld_157 1.333 lld_738 1.477 cid 389 1.537 cid 864 1.617 cid 1170 1.814 cld_958 1.869	cid 632 0.825 cld_510 1.131 cld_604 1.343 cld_604 1.343 cld_61 1.478 lid 1502 1.541 lid 1273 1.622 cid 925 1.817 cld_2252 1.964	0.851 cld_369 1.172 cld_1031 1.358 cld_454 1.478 lid 592 1.561 cid 175 1.627 cid 3385 1.819 cld_997 1.998	0.88 IId_286 1.205 cId_642 1.369 cId_2728 1.506 cid 1044 1.566 cid 70 1.638 cid 36 1.826 cId_2564 2.01	cid 492 0.967 1.209 cld_452 1.406 cid_452 1.506 cid 1930 1.568 cid 548 1.639 1.639 1.627 cid_495 2.015		5,85 cid 531 7,85 id 1802 8,08 cid 103 8,26 lld_738 8,42 id_1281 8,55 cld_61 8,62 cid 548 8,73	7.36 cid 958 7.88 cid 1109 e.09 cid 356 8.27 cld_142 8.43 cld_536 8.55 cld_536 8.66	G cld_120 7.47 cid 110 7.9 cid 1170 8.09 lid 291 8.28 cld_66 8.45 cld_66 8.45 cld_61 8.66	cld_302 7.57 lid 286 7.93 lid 381 8.15 cld 358 8.32 cld_517 8.45 cld_157 8.56 lid_1502 8.66	cid_272 7.69 Iid 636 7.94 cid 3385 8.19 cid 556 8.34 Iid_1565 8.46 cid_452 8.57 Iid_491 8.66 cid 2252 8.75	cld_632 7.7 lid 1305 8.02 lid 1538 8.19 cid 510 8.36 cld_2564 8.47 cld_642 8.58 cld_543 8.68	cld_98 7.74 lid 3456 8.02 cid 1031 8.2 cid 644 8.39 cld_175 8.47 cld_1913 8.6 cld_454 8.71	cid_122 7.75 cid 807 8.03 lid 1476 8.22 cid 512 8.41 cid_864 8.47 cid_604 8.6 cid_481 8.72	7.77 lid 736 8.03 cid 933 8.25 lid 1453 8.42 lid 1273 8.49 cid_599 8.62 cid_925 8.72 cid_925 8.72 cid 179 8.8	7.81 lid 338 8.06 cid 1305 8.26 cid 69 8.42 lld_437 8.54 cld_3242 8.62 cld_1167 8.73
0.088 cld_69 0.979 lld_1305 1.247 lld_638 1.421 lid 961 1.507 lid 1565 1.592 cid 438 1.65 cld_596 1.836 lld_485	0.372 cld_644 0.986 lld_437 1.26 cld_103 1.431 cid 66 1.512 lid_1590 1.596 cid 1141 1.661 cld_531 1.845 lld_685	0.699 cld_120 1.002 lld_1476 1.263 lld_405 1.434 cid_512 1.516 cid_87 1.606 cid_3021 1.755 cld_102 1.847 cld_307	cid 110 0.729 cld_356 1.034 lld_736 1.264 cld_1281 1.444 lid 1538 1.523 cid 556 1.607 cid 1222 1.759 cld_179 1.85 lld_579	lid 1453 0.736 cld_599 1.081 cld_543 1.298 cld_566 1.458 cld 3242 1.53 lid 1878 1.608 cid 807 1.796 cld_1167 1.855 lid_1802	lid 381 0.767 cld_513 1.122 cld_157 1.333 lld_738 1.477 cid 389 1.537 cid 864 1.617 cid 1170 1.814 cld_958 1.869 cld_1913	cid 632 0.825 cld_510 1.131 cld_604 1.343 cld_61 1.478 lid 1502 1.541 lid 1273 1.622 cid 925 1.817 cld_2252 1.964 cld_517	0.851 cld_369 1.172 cld_1031 1.358 cld_454 1.478 lid 592 1.561 cid 175 1.627 cid 3385 1.819 cld_997 1.998 lid_3456	0.88 IId_286 1.205 cld_642 1.369 cld_2728 1.506 cid_1044 1.566 cid_104 1.638 cid_36 1.638 cid_36 1.826 cld_2201 cld_395	cid 492 0.967 1.209 cld_452 1.406 cld_98 1.506 cld 98 1.506 cld 98 1.639 cid 1109 1.827 cld_495 2.015		5,85 cid 531 7,85 id 1802 8,08 cid 103 8,26 lld_738 8,42 cid 1281 8,55 cld_61 8,55 cld_61 8,73 cid 548 8,73 cid 70	7.36 cid 958 7.88 8.09 8.09 cid 356 8.27 cid_142 8.43 cid_596 8.55 cid_536 8.66 cid 438 8.74 cid 997	G cld_120 7.47 cid 110 7.9 cid 1170 8.09 lid 291 8.28 cld_66 8.45 cld_1141 8.56 cld_369 8.66 cid 102 8.75 cid 566	cid_302 7.57 lid 286 7.93 k15 cid 358 8.32 cld_517 8.45 cld_157 8.56 lid_1502 8.66 cid 340 8.75 lid 1878	cld_272 7.69 lid 636 7.94 cid 3385 8.19 cid 556 8.34 lid_1565 8.46 cld_452 8.57 lid_491 8.66 cid 2252 8.75 lid_592	cld_632 7.7 lid 1305 8.02 lid 1538 8.19 cid 510 8.36 cld_2564 8.47 cld_642 8.58 cld_543 8.68 cid 87 8.77 cid 307	cld_98 7.74 lid 3456 8.02 cid 1031 8.2 cid 644 8.39 cld_175 8.47 cld_1913 8.6 cld_454 8.71 lid 1590 8.78 cid 1930	cld_122 7.75 cid 807 8.03 lid 1476 8.22 cid 512 8.41 cld_864 8.47 cld_604 8.6 cld_481 8.72 cid_1044 8.79 lid 405	7.77 IId 736 8.03 8.25 IId 1453 8.42 IId 1453 8.42 cld_599 8.62 cld_925 8.72 cid 179 8.8 IId 685	7.81 lid 338 8.06 cid 1305 8.26 cid 69 8.42 lid_437 8.54 cid_3242 cid_3242 cid_1167 8.73 lid 579 8.84 cid 492
0.088 cld_69 0.979 lld_1305 1.247 lld_638 1.421 lid 961 1.507 lid 1565 1.592 cld 438 1.65 cld_596 1.836 lld_485 2.034	0.372 cld_644 0.986 lld_437 1.26 cld_103 1.431 cid 66 1.512 lid 1590 1.596 cid 1141 1.661 cid_531 1.845 lld_685 2.039	0.699 cld_120 1.002 lld_1476 1.263 lld_405 1.434 cid 512 1.516 cid 3021 1.516 cid 3021 1.755 cld_102 1.847 cld_307 2.051	cid 110 0.729 cld_356 1.034 lld_736 1.264 cld_1281 1.444 lid 1538 1.523 cid 556 1.607 cid 1222 1.759 cld_179 1.85 lld_579 2.079	lid 1453 0.736 cld_599 1.081 cld_543 1.298 cld_566 1.458 cid 3242 1.53 lid 1878 1.608 cid 807 1.796 cld_1167 2.884 lid_1802 2.084	lid 381 0.767 cld_513 1.122 cld_157 1.333 lld_738 1.477 cid 389 1.537 cid 864 1.617 cid 1170 1.814 cld_958 1.869 cld_1913 2.089	cid 632 0.825 cld_510 1.131 cld_604 1.343 cld_61 1.478 lid 1502 1.541 lid 1273 1.622 cid 925 1.817 cld_2252 1.964 cld_517 2.097	0.851 cld_369 1.172 cld_1031 1.358 cld_454 1.478 lid 592 1.561 cid 175 1.627 cid 3385 1.819 cld_997 1.998 lld_3456 lld_3456 2.146	0.88 IId_286 1.205 cld_642 1.369 cld_2728 1.506 cid_2728 1.506 cid_1044 1.566 cid_70 1.638 cid_36 1.826 cld_2564 2.01 cld_395 2.175	cid 492 0.967 Ild_338 1.209 cld_452 1.406 cld_98 1.506 cid 1930 cid 1930 cid 1930 cid 1030 cid 1030 cid 109 1.639 cid 1109 1.629 cid 109 2.015 cid_305 cid_307	c c lii c c c c c	5,85 cid 531 7,85 id 1802 8,08 cid 103 8,26 lld_738 8,42 cid_1281 8,52 cid_61 8,62 cid 548 8,73 cid 70 8,85	7.36 cid 958 7.88 cid 1109 s.09 cid 356 8.27 cid_142 8.43 cid_596 8.56 cid_536 cid_438 8.74 cid_997 8.85	G cld_120 7.47 cid 110 7.9 cid 1170 8.09 lid 291 8.28 cld_66 8.45 cld_369 8.66 cid 102 8.75 cid 566 8.87	cld_302 7,57 lid 286 7,93 lid 381 8,15 cld 381 8,32 cld_517 8,56 lid_1502 8,66 cid_340 8,75 lid 1878 8,9	cld_272 7,69 lid 636 7,94 cid 3385 8,19 cid 556 8,46 cld_452 8,57 lid_491 8,66 cid 2252 8,75 lid 592 8,91	cld_632 7.7 lid 1305 8.02 lid 1538 8.19 cld 510 8.36 cld_2564 8.68 cld_642 8.68 cld_543 8.68 cld_543 8.68 cld 87 8.77 cld 807 8.92	cld_98 7.74 lid 3456 8.02 cid 1031 8.2 cid 644 8.39 cld_175 8.47 cld_1913 8.6 cld_454 8.71 lid 1590 8.78 cid 1930	cld_122 7.75 cid 807 8.03 lid 1476 8.22 cid 512 8.41 cld_864 8.6 cld_481 8.72 cid 1044 8.79 lid 405 8.8	7.77 Iid 736 8.03 cid 933 8.25 Iid 1453 8.42 Iid 1453 8.49 cld_259 8.62 cld_599 8.62 cld_925 cld_925 cld_925 cld_925 s.72 cid 179 8.8 Iid 685 9.04	7.81 lid 338 8.06 cid 1305 8.26 cid 69 8.42 lid_437 8.54 cid_3242 8.62 cid_1167 8.73 lid 579 8.84 cid 492 9.06
0.088 cld_69 0.979 lld_1305 1.247 lld_638 1.421 lid 961 1.507 lid 1565 1.592 cid 438 1.65 cld_596 1.836 lld_485	0.372 cld_644 0.986 lld_437 1.26 cld_103 1.431 cid 66 1.512 lid_1590 1.596 cid 1141 1.661 cld_531 1.845 lld_685	0.699 cld_120 1.002 lld_1476 1.263 lld_405 1.434 cid_512 1.516 cid_87 1.606 cid_3021 1.755 cld_102 1.847 cld_307	cid 110 0.729 cld_356 1.034 lld_736 1.264 cld_1281 1.444 lid 1538 1.523 cid 556 1.607 cid 1222 1.759 cld_179 1.85 lld_579	lid 1453 0.736 cld_599 1.081 cld_543 1.298 cld_566 1.458 cid 3242 1.53 lid 1878 1.608 cid 807 1.796 cld_1167 2.884 lid_1802 2.084	lid 381 0.767 cld_513 1.122 cld_157 1.333 lld_738 1.477 cid 389 1.537 cid 864 1.617 cid 1170 1.814 cld_958 1.869 cld_1913	cid 632 0.825 cld_510 1.131 cld_604 1.343 cld_61 1.478 lid 1502 1.541 lid 1273 1.622 cid 925 1.817 cld_2252 1.964 cld_517	0.851 cld_369 1.172 cld_1031 1.358 cld_454 1.478 lid 592 1.561 cid 175 1.627 cid 3385 1.819 cld_997 1.998 lid_3456	0.88 IId_286 1.205 cld_642 1.369 cld_2728 1.506 cid_1044 1.566 cid_104 1.638 cid_36 1.638 cid_36 1.826 cld_2201 cld_395	cid 492 0.967 1.209 cld_452 1.406 cld_98 1.506 cld 98 1.506 cld 98 1.639 cid 1109 1.827 cld_495 2.015	c c lii c c c c c	5,85 cid 531 7,85 id 1802 8,08 cid 103 8,26 lld_738 8,42 cid 1281 8,55 cld_61 8,55 cld_61 8,73 cid 548 8,73 cid 70	7.36 cid 958 7.88 8.09 8.09 cid 356 8.27 cid_142 8.43 cid_596 8.55 cid_536 8.66 cid 438 8.74 cid 997	G cld_120 7.47 cid 110 7.9 cid 1170 8.09 lid 291 8.28 cld_66 8.45 cld_369 8.66 cid 102 8.75 cid 566 8.87	cid_302 7.57 lid 286 7.93 k15 cid 358 8.32 cld_517 8.45 cld_157 8.56 lid_1502 8.66 cid 340 8.75 lid 1878	cld_272 7,69 lid 636 7,94 cid 3385 8,19 cid 556 8,46 cld_452 8,57 lid_491 8,66 cid 2252 8,75 lid 592 8,91	cld_632 7.7 lid 1305 8.02 lid 1538 8.19 cid 510 8.36 cld_2564 8.47 cld_642 8.58 cld_543 8.68 cid 87 8.77 cid 307	cld_98 7.74 lid 3456 8.02 cid 1031 8.2 cid 644 8.39 cld_175 8.47 cld_1913 8.6 cld_454 8.71 lid 1590 8.78 cid 1930	cld_122 7.75 cid 807 8.03 lid 1476 8.22 cid 512 8.41 cld_864 8.47 cld_604 8.6 cld_481 8.72 cid_1044 8.79 lid 405	7.77 Iid 736 8.03 cid 933 8.25 Iid 1453 8.42 Iid 1453 8.49 cld_259 8.62 cld_599 8.62 cld_925 cld_925 cld_925 cld_925 s.72 cid 179 8.8 Iid 685 9.04	7.81 lid 338 8.06 cid 1305 8.26 cid 69 8.42 lid_437 8.54 cid_3242 8.62 cid_1167 8.73 lid 579 8.84 cid 492 9.06

Figure 8 - The 100 galaxies sorted by name, galaxy mass, SMBH mss, and redshift. Galaxies of antimatter have a colored background for the text, while galaxies of matter have a white background for the text.

In these dataset analysis conclusions, these observations lead us to acknowledge that the theoretical relationships proposed by the Ulianov Theory and Small Bang models, for galaxy and SMBH mass are indeed observed in real astronomical data.

From the values of the $Log(M_{Stellar}/M_{ASMBH})$, for the 77 matter galaxies and the vales of $Log(M_{AStellar}/M_{SMBH})$, for the 23 antimatter galaxies, we applied a weighting filter, based on the kneed theoretical total error.

The weighting factor for each galaxy can be calculated using:

$$weight_i = \frac{1}{totalerror_i^2}$$
(13)

The weighted mean of the logarithm ratio $Log_{W_{mean}}(M_{Stellar}/M_{ASMBH})$, is given by:

$$Log_{Wmean} \left(M_{\text{Stellar}} / M_{\text{SMBH}} \right) = \frac{\sum_{i} \frac{1}{\text{total}_{\text{error}_{i}^{2}}} \times log \left(M_{\text{Stellar}[i]} / M_{\text{SMBH}[i]} \right)}{\sum_{i} \frac{1}{\text{total}_{\text{error}_{i}^{2}}}}$$
(14)

Using equation [14], for the matter galaxies we find:

$$Log_{Wmean}(\frac{M_{Stellar}}{M_{ASMBH}}) = 2.945 \pm 0.018,$$

yielding a range of [2.927 to 2.963] which encompasses the 2.963 theoretical value.

Using equation [14], for the antimatter galaxies we find:

$$Log_{Wmean}(\frac{M_{AStellar}}{M_{SMBH}}) = 2.267 \pm 0.036,$$

yielding a range of [2.231 to 2.302] which encompasses the 2.285 theoretical value.

So, the data analysis lends support to the Small Bang model's predictions about, the growth of matter and antimatter SMBHs, with distinct characteristics exhibited by both types. However, to validate these findings and assess whether galaxies do indeed cluster into isolated groups of matter and antimatter galaxies, a more extensive analysis involving a larger dataset is necessary.

6 – Conclusion

In this article, we explore the correlation between galaxy masses and antimatter supermassive black hole (ASMBH) masses, emphasizing the implications drawn from the Ulianov Theory (UT) equations. Our close analysis of Figures 5(a) and 5(b) revealed that measurement errors, based on UT equations (12) and (13), typically matched or exceeded the anticipated total mass errors derived from optical instruments across the 97 data points studied. This analysis brings us to two primary observations:

A. Precision in Optical Measurements: Kudos are in order for the experts behind the optical measurement mass errors in the dataset. For a significant 75% of the data points, the computed random measurement error, rooted in the Small Bang model, aligns seamlessly with the predicted error range from optical instruments. Only in 3% of the cases was there a notable divergence from the expected values. Such a high degree of accuracy in 97% of the error estimates, given the intricacies of optical measurements, is laudable. This precision is further evident in Figure 5, which spotlights only three marked deviations.

B. Reaffirmation of the Small Bang Model: The demonstrated accuracy in optical instrument measurements boosts our confidence in the predictions of the Small Bang model. Specific values of log(Mstellar/MAMBH) hold true for the majority of the analyzed SMBH cases, except for a few anomalies like the cid_512, lid_338, and lid_1538 objects. Furthermore, certain galaxies, such as cid_2564, cid_556, and cid_481, appear to sit on the borderline between matter and antimatter classifications, suggesting further scrutiny is required.

Moreover, we ascertained that while matter and antimatter μ BHs exhibit similar mass growth trajectories, matter-dominated galaxies inherently possess substantially more mass. This phenomenon results in the obliteration of matter μ BHs upon their collision with antimatter μ BHs, elucidating the observed discrepancy in the ratios: 3.3 times more matter galaxies as compared to antimatter galaxies.

Even though existing astronomical data remains inconclusive about collisions between these two galaxy types, the Small Bang theory postulates distinct clustering behaviors for each. Using the methodology delineated in this work, astronomers can classify spiral galaxies and verify these assertions. The Small Bang model also implies that stars within a galaxy are homogenous in terms of mass type, a detail currently elusive to astronomical methodologies.

Figure 7(a) underscores the potential existence of two distinct SMBH categories, each influencing the kind of galaxies they cultivate. Points in this figure cluster around two separate interpolation lines, suggesting the existence of both matter and antimatter-based categories.

When applying the predictions of the Small Bang model, we're pointed towards an universe composed of 77% matter galaxies and 23% antimatter galaxies. For broader validation, this model should be applied to a more expansive dataset. Additionally, the Ulianov Theory proposes an alternate method for differentiation by examining their individual "black matter" ratios, a value close to 5.5 suggests a matter galaxy, whereas one near 3.7 indicates an antimatter galaxy. While some may approach the Ulianov Theory with a dose of skepticism, its empirical foundation, coupled with the predictive insights on mass relationships, warrant attention. These revelations could reshape our understanding of galaxies and inspire renewed discourse on our universe's origins.

It's worth noting that, since 2016, the Ulianov Theory (UT) has critically assessed the efficacy of the LIGO experiment [31] [32], suggesting alternative methodologies. One such proposal endeavors to overcome the current challenges, potentially facilitating the LIGO detection of Real Gravitational Waves (RGWs) [33], which would represent a monumental leap in gravitational wave research.

7 - References

- [1] Dirac, P. A. M. (1930). "A theory of electrons and protons." Proceedings of the Royal Society of London. Series A, Mathematical and Physical Sciences, 126(801), 360-365.
- [2] Griffiths, D. J. (1987). "Introduction to Elementary Particles." Wiley-VCH.
- [3] Thomson, M. (2013). "Modern Particle Physics." Cambridge University Press.
- [4] Sakharov, A. D. (1967). "Violation of CP Invariance, C Asymmetry, and Baryon Asymmetry of the Universe." Soviet Physics Uspekhi, 34(5), 392-393.
- [5] Guth, Alan H. (1981). "Inflationary universe: A possible solution to the horizon and flatness problems". Physical Review D. 23 (2): 347–356.
- [6] Tremmel, M., Governato, F., Volonteri, M., Quinn, T. R., & Pontzen, A. (2018). "Dancing to CHANGA: a selfconsistent prediction for close SMBH pair formation time-scales following galaxy mergers". Monthly Notices of the Royal Astronomical Society, 475(4), 4967-4977, https://academic.oup.com/mnras/article-pdf/475/4/4967/24062532/sty139.pdf
- [7] Suh, H., Civano, F., Trakhtenbrot, B., Shankar, F., Hasinger, G., Sanders, D. B., & Allevato, V. (2020). "No significant evolution of relations between Black hole mass and Galaxy total stellar mass up to z~ 2.5." The Astrophysical Journal, 889(1), 32, <u>https://iopscience.iop.org/article/10.3847/1538-4357/ab5f5f/pdf</u>
- [8] Marconi, A., & Hunt, L. K. (2003). "The relation between black hole mass, bulge mass, and near-infrared luminosity". The Astrophysical Journal, 589(1), L21, <u>https://iopscience.iop.org/article/10.1086/375804/pdf</u>
- [9] J. A. Regan., T. P. Downes., M. Volonteri., et al, (2018) "Super-Eddington Accretion and Feedback from the First Massive Seed Black Holes", <u>https://arxiv.org/abs/1811.04953</u>
- [10] UT News, (2023), "Webb Telescope Detects Most Distant Active Supermassive Black Hole, UT News, https://news.utexas.edu/2023/07/06/webb-telescope-detects-most-distant-active-supermassive-black-hole/
- [11] C-H. Lin., K-J Chen., C-Y. Hwang.(2023) "Rapid Growth of Galactic Supermassive Black Holes through Accreting Giant Molecular Clouds during Major Mergers of Their Host Galaxies". <u>https://iopscience.iop.org/article/10.3847/1538-4357/acd841</u>
- [12] Barss, P. (2021). "The mysterious origins of Universe's biggest black holes". BBC future, https://www.bbc.com/future/article/20210820-where-did-supermassive-black-holes-come-from
- [13] S. Batu., A. Das.(2019), "The Mass Function of Supermassive Black Holes in the Direct-collapse Scenario." <u>https://iopscience.iop.org/article/10.3847/2041-8213/ab2646</u>
- [14] Ulianov, P. Y. (2012). "Small Bang Creating a Universe from Nothing." https://vixra.org/abs/1201.0109
- [15] Ulianov, P. Y., Freeman, A. G. (2015). "Small Bang Model. A New Model to Explain the Origin of Our Universe." Global Journal of Physics, 3(1). <u>https://vixra.org/abs/1211.0157</u>
- [16] Freeman A. G., Ulianov P. Y. (2011) "The Small Bang Model A New Explanation for Dark Matter Based on Antimatter Super Massive Black Holes." <u>http://vixra.org/abs/1211.0157</u>
- [17] Ulianov, P. Y. (2010). "Ulianov String Theory A new representation for fundamental particles." Space, 1, 1. https://www.academia.edu/download/89325911/1201.0101v1.pdf
- [18] Ulianov, P. Y. (2013). "One Clue to the Proton Size Puzzle: The Emergence of the Electron Membrane Paradigm." <u>https://vixra.org/abs/1302.0026</u>
- [19] Ulianov, P. Y. (2012) "Explaining the Variation of the Proton Radius in Experiments with Muonic Hydrogen." <u>https://vixra.org/abs/1201.0099</u>
- [20] Ulianov, P. Y. (2013) "Rotating the Einstein's light clock, to explain the Witte Effect. A basis to make the LIGO experiment work." <u>https://vixra.org/abs/1302.0134</u>
- [21] Ulianov, P. Y. (2010) "Ulianov Sphere Network-A Digital Model for Representation of Non-Euclidean Spaces." https://vixra.org/abs/1201.0100
- [22] Ulianov, P. Y. (2012) "Explaining the Variation of the Proton Radius in Experiments with Muonic Hydrogen." <u>https://vixra.org/abs/1201.0099</u>
- [23] Ulianov, P. Y. (2012) "A New Digital Complex Model of Time." https://vixra.org/abs/1201.0102
- [24] Ulianov, P. Y. (2013) "Spacetime Dipole Waves Pressure and Elemental Particles." https://vixra.org/abs/1306.0222
- [25] Ulianov P. Y. (2013) "Spacetime Dipole Wave Pressure And Black Holes A New Way To Obtain The Schwarzschild Metric, Without Using General Relativity Field Equations." Asian Journal Of Mathematics And Physics, Volume 2013, Article ID amp0107, 15 pages. ISSN 2308-3131. 2309.0090v1.pdf (vixra.org)

- [26] Ulianov P. Y. (2013) "An Alternative to the Higgs field Mass Generation Mechanism based on a Dipole Wave Pressure Model." Asian Journal Of Mathematics And Physics. Volume 2013, Article ID amp0084, ISSN 2308-3131. <u>https://vixra.org/abs/2308.0200</u>
- [27] Ulianov, P. Y. (2016). "Breaking the Paradigm of Negative Mass: Why Newton's Second Law Needs to Be Modified to Enable Newton's Gravitational Law to Deal with Antimatter." Global Journal of Physics Vol, 4(1). <u>https://hal.science/hal-04242160</u>
- [28] Ulianov, P. Y., & Negreiros, J. P. (2015). "Does the value of Planck time vary in a Black Hole Event Horizon? A new way to unify General Relativity and Quantum Mechanics." Global Journal of Physics, 3(1), 165-171. <u>https://vixra.org/abs/2309.0096</u>
- [29] Ulianov, P. Y. (2013). "An alternative to the Higgs field mass generation mechanism based on a dipole wave pressure model." Asian Journal of Mathematics and Physics, 2013. <u>https://vixra.org/pdf/2308.0200v1.pdf</u>
- [30] Ulianov, P. Y. (2023). "Ulianov Perfect Liquid Model Explaining why Matter Repels Antimatter." https://vixra.org/pdf/2308.0199v1.pdf
- [31] Ulianov, P. Y., Mei, X., & Yu, P. (2016). "Was LIGO's Gravitational Wave Detection a False Alarm?". Journal of Modern Physics, 7(14), 1845. <u>https://www.scirp.org/html/1-7502879_71246.htm</u>
- [32] Mei, X., Huang, Z., Ulianov, P. Y., & Yu, P. (2016). "LIGO Experiments Cannot Detect Gravitational Waves by Using Laser Michelson Interferometers-Light's Wavelength and Speed Change Simultaneously When Gravitational Waves Exist Which Make the Detections of Gravitational Waves Impossible for LIGO Experiments". *Journal of Modern Physics*, 7(13), 1749-1761, https://www.scirp.org/journal/paperinformation.aspx?paperid=70953
- [33] Policarpo, Y. U. (2023). "Critical Analysis of LIGO". https://vixra.org/abs/2310.0057
- [34] Policarpo, Y. U. (2023)."How Can we Observe Waves Without Seeing the Ocean? the Witte-Ulianov Time Interferometer:A Gravitational-Wave Detector Without a Lower Frequency Limit." Curr Res Stat Math, 2(1), 55-69. <u>https://www.opastpublisher.com/open-access-articles/how-can-we-observe-waves-without-seeing-the-ocean-the-witteulianov-time-interferometer-a-gravitationalwave-detector-with.pdf</u>
- [35] A Gravitational-Wave Detector Without a Lower Frequency Limit. Curr Res Stat Math, 2(1), 55-69.
- [36] Ulianov, P. Y. (2023). Excel Table, with all dataset, calculations and graphics, presented in this article, <u>https://docs.google.com/spreadsheets/d/1ZF2dV8ps5z63TDWFZSrZVye4-</u> S4MJJKk/edit?usp=sharing&ouid=116104128331295516455&rtpof=true&sd=true
- [37] Anderson, E.K., Baker, C.J., Bertsche, W. et al. (2023). "Observation of the effect of gravity on the motion of antimatter". Nature 621, 716–722. https://www.nature.com/articles/s41586-023-06527-1
- [38] Volonteri, M., Madau, P., & Haardt, F. (2003). "The formation of galaxy stellar cores by the hierarchical merging of supermassive black holes." The Astrophysical Journal, 593(2), 661. <u>https://iopscience.iop.org/article/10.1086/376722/pdf</u>