Heat energy transfer to space via graphene : Heat transfer analysis

Deepanker Shukla

Independent researcher incdsg@yahoo.com ORCID 0000-0002-3870-0761

Abstract

The idea of transferring heat via graphene is analysed with respect to altitude in COMSOL Multiphysics and results have been documented in this paper.

Keywords

Graphene, Heat transfer, 2d analysis, COMSOL, Space.

Introduction

Graphene has been renowned as a wonder material and the author have tried to test this in heat transfer in solids(ht) module of COMSOL Multiphysics.

The properties used are: i) Thermal conductivity : 3080-5150 W/mK [1] (for this analysis ~ 4000)

ii) Density : close to that of crystalline graphite ~ 2.267 g/cm³

iii) Heat capacity : 0.643-2.10 J/g.K ~ 1.4 J/gK [2]

It should be kept in mind that the analysis depends on the properties chosen, and not the actual graphene sheets.

Design and analysis

Three designs have been made to test with convective heat flux of 5 W/m²K in 2d with dimensions 1×1 mm, 1×10 mm and 1×100 mm.

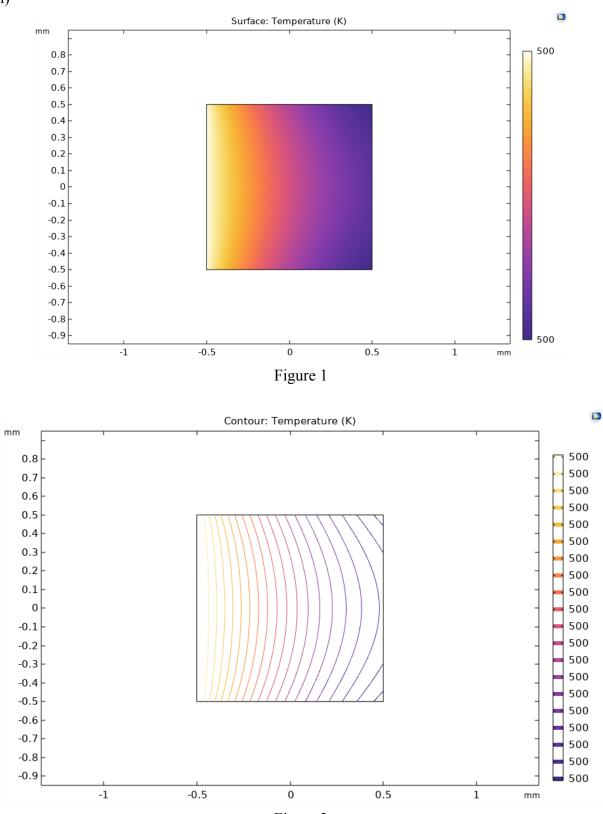


Figure 2

Figure 1 and 2 show the results for $1 \ge 1$ mm graphene strip with left side given 500K temperature with convective heat flux as mentioned earlier.

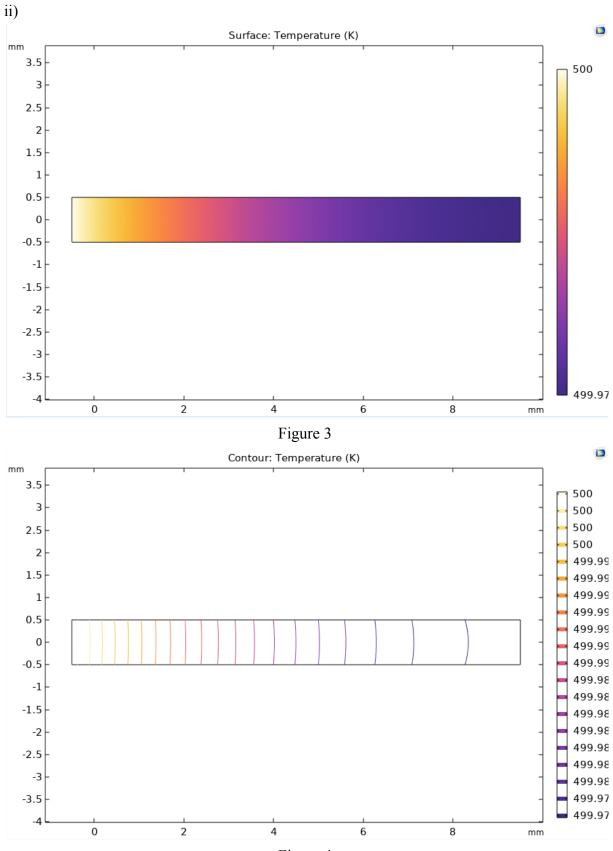


Figure 4

Figure 3 and 4 depicts analysis results with 1 x 10 mm strip and here the decline of temperature is evident unlike 1 x 1 mm. iii)

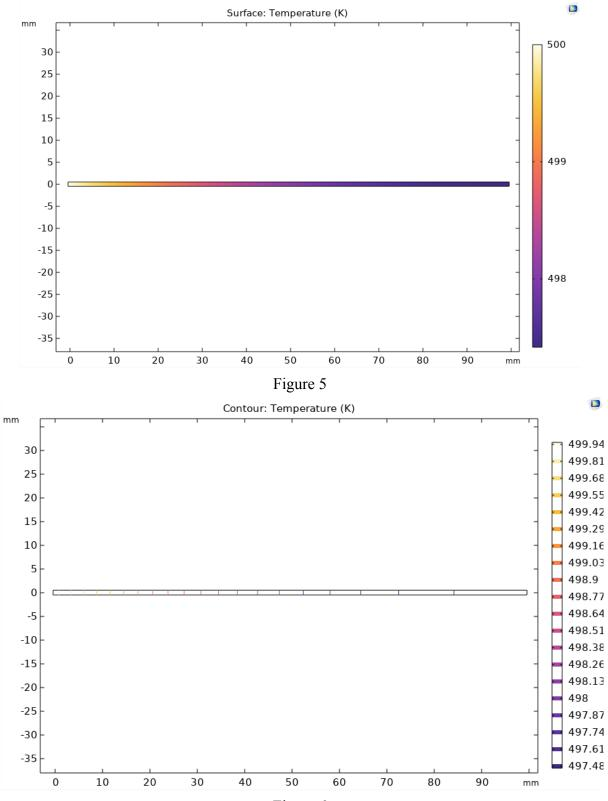


Figure 6

Figure 5 and 6 illustrates the results achieved with 1 x 100 mm dimensions and it is worth noting that the contour plots 20 lines within the 100 mm boundary so at the mark 100mm from temperature source <497.48 K temp is there, the plot shows 497.48 K at around 85mm.

The next part requires dimensions equivalent to the sorts of space elevators with dimensions of 1 x 500000000 mm (500km) but due to the limitations of the software and authors skills 1 x 1000 and 10000 mm have been achieved to be further plotted for a coarse estimation.

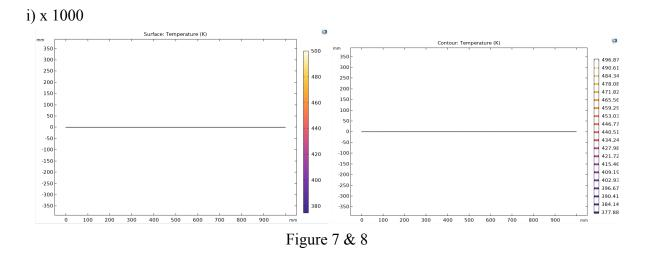
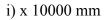
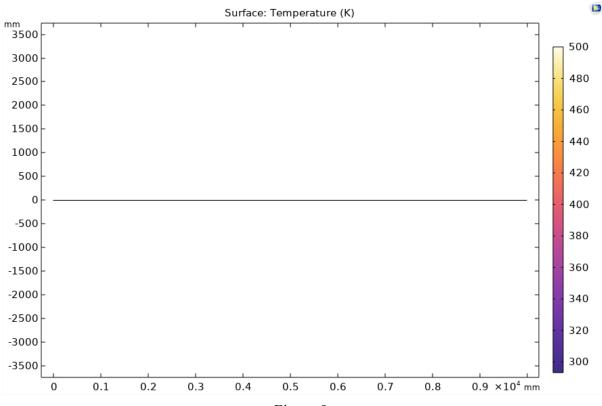
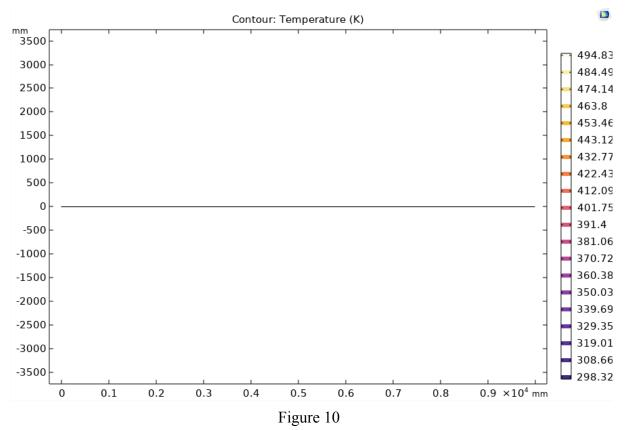


Figure 7 & 8 plots show a drop of about 133 K.









Here, figure 10 shows the drop of over 300k due to applied natural convection (convective heat flux of 5 W/m^2K) which suggests the lower part of the graphene cable, if made, must have insulation!

Conclusion

Mm	Κ
1	500
10	499.97
100	497.48
1000	377.88
10000	298.32

With above data at hand linear regression gives following output:

Linear Regression

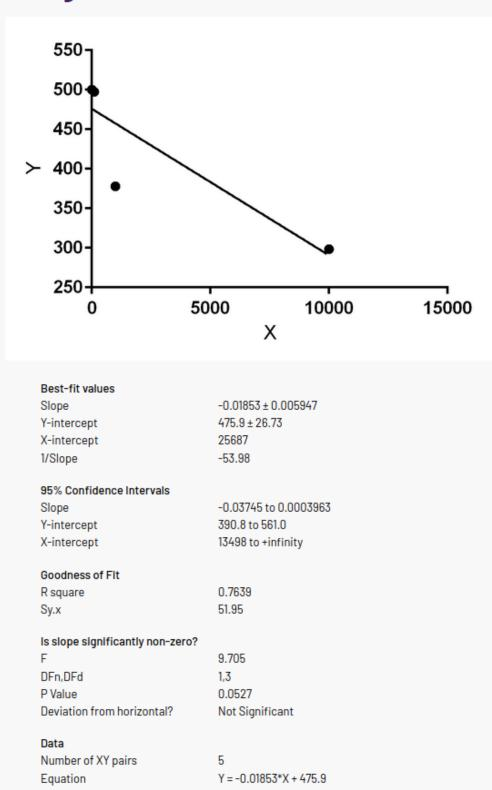


Figure 11 [3]

And nonlinear regression gives:

Regression type	Approximation formula	Coefficient of determination R ²
Polynomial regression of 2-th degree	Show source $y=rac{58187}{5000000000}\;x^2-rac{684678279}{5000000000}\;x+rac{5039293401893}{10000000000}$	0.997886868
Polynomial regression of 3-th degree	Show source $y=rac{3}{25000000} \; x^3 - rac{1202659}{1000000000} \; x^2 - rac{138824271}{10000000000} \; x + rac{5000646119731}{10000000000}$	0.961511751
Logarithmic regression	Show source $y=539.82-22.8200035516\cdot ln\left(x ight)$	0.805099708
Exponential regression	Show source $y=rac{4791220936623}{1000000000}~e^{rac{-10971}{400000000}~x}$	0.782912531
Linear regression	Show source $y=rac{-92634399}{500000000}\;x+rac{1189751080729}{2500000000}$	0.763880573
Polynomial regression of 1-th degree	Show source $y=rac{-92634399}{500000000}\ x+rac{4759004323899}{1000000000}$	0.763880573
Power regression	Show source $y=rac{5538322380507}{1000000000}~x^{rac{570065307}{1000000000}}$	0.734790496
Polynomial regression of O-th degree	Show source $y=rac{43473}{100}$	0
Polynomial regression of 4-th degree	Show source $y = rac{1537}{1000000000} \; x^3 - rac{2625417}{1000000000} \; x^2 - rac{4776341}{10000000000} \; x + rac{1250002012257}{2500000000}$	-475092.490184
Polynomial regression of 5-th degree	Show source $y = \frac{1}{1000000000} \ x^4 + \frac{49}{250000000} \ x^3 - \frac{626219}{250000000} \ x^2 - \frac{4705737}{10000000000} \ x + \frac{250000126501}{500000000}$	-28854476.4095

Figure 12 [4]

With coefficient of determination ~ 0.99 as shown below in figure 13.

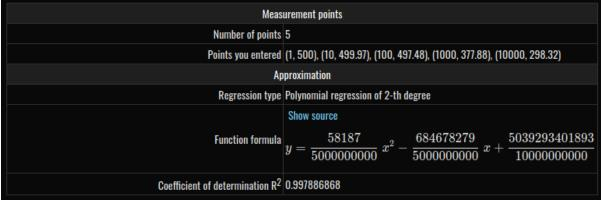


Figure 13

Thus, heavy insulation at the lower end is a necessity which can be achieved with other wonder materials like sorbothane and/or aerogel.

References

[1] "Experimental review of graphene" Daniel R. Cooper, Benjamin D'Anjou, Nageswara Ghattamaneni, Benjamin Harack, Michael Hilke, Alexandre Horth, Norberto Majlis, Mathieu Massicotte, Leron Vandsburger, Eric Whiteway, and Victor Yu, McGill University, Montreal, Canada, H3A 2T8

[2] "Thermophysical properties of graphene-based nanofluids" KhaledElsaid

[3] https://www.graphpad.com/quickcalcs/linear1/

[4] https://calculla.com/regression_calculator