<u>MYSTERIES</u> OF THE PRIME NUMBERS

OR RULES EXISTING IN THE CHAOS OF PRIME NUMBERS

mgr inż. Andrzej Łukaszewicz

Poland

23-04-2020

Prime number – natural number which has only two divisors: 1 and itself.

Theorem 1:

Prime numbers shall be divided into "proper prime numbers" and "forced prime numbers".

Definition 1:

Proper prime numbers are greater than the first composite number (number 4). So these are prime numbers >=5.

Definition 2:

Forced prime numbers are smaller than the first composite number.

So these are prime numbers 2 and 3.

Searching for the proper prime numbers

To find proper prime numbers we need to use a spiral.

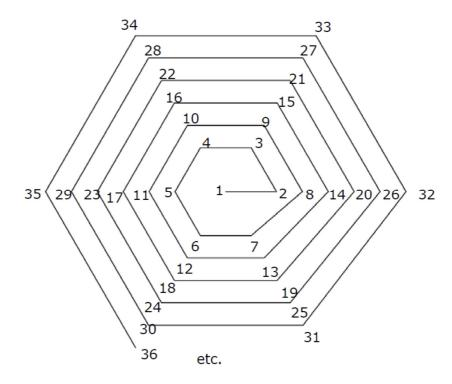


Figure 1. The spiral

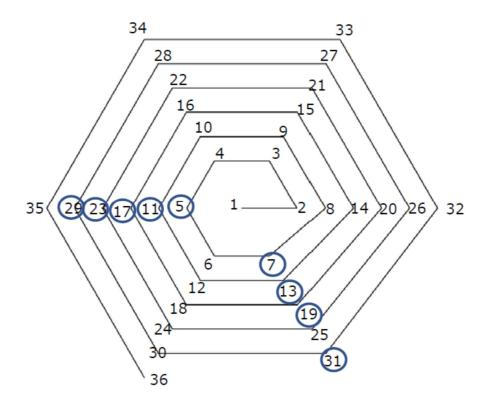


Figure 2. Proper prime numbers on the spiral.

Theorem 2

All proper prime numbers are located at the same two corners of the spiral.

To check if all proper prime numbers are in the same corners of the spiral we create a table in which the next numbers from the rows below are increased by the value of 6.

1	2	3	4	5	6
7	8	9	10	11	12
13	14	15	16	17	18
19	20	21	22	23	24
25	26	27	28	29	30
31	32	33	34	35	36
37	38	39	40	41	42
43	44	45	46	47	48
49	50	51	52	53	54
55	56	57	58	59	60
61	62	63	64	65	66
67	68	69	70	71	72
73	74	75	76	77	78
79	80	81	82	83	84
etc.					1

We remove even numbers from the table, and 2 as the forced prime number.

1	2	3	4	5	6
7	8	9	10	11	12
13	14	15	16	17	18
19	20	21	22	23	24
25	26	27	28	29	30
31	32	33	34	35	36
37	38	39	40	41	42
43	44	45	46	47	48
49	50	51	52	53	54
55	56	57	58	59	60
61	62	63	64	65	66
67	68	69	70	71	72
73	74	75	76	77	78
79	80	81	82	83	84

Table 2

We also remove numbers divisible by 3

	 1		
1	3	5	
7	9	11	
13	15	17	
19	21	23	
25	27	29	
31	33	35	
37	39	41	
43	45	47	
49	51	53	
55	57	59	
61	63	65	
67	69	71	
73	75	77	
79	81	83	

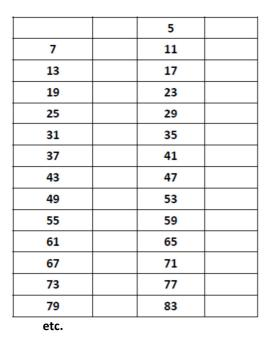
Table 3

And 1 – it is not a prime number

	· · · · · · · · · · · · · · · · · · ·
1	5
7	11
13	17
19	23
25	29
31	35
37	41
43	47
49	53
55	59
61	65
67	71
73	77
79	83

Table 4

As we can see, all the proper prime numbers are located at two vertices of the spiral.



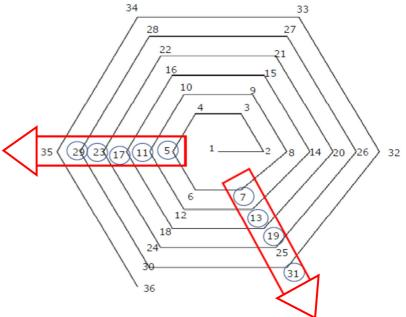


Figure. 3

Theorem 3:

All proper prime numbers lie on parallel straight lines satisfy the equations:

$$f(n) = 5 + 6 * n$$
 $n = 0...i$
 $f(m) = 7 + 6 * m$ $m = 0...k$

Definition 3:

Lines with all proper prime numbers we call: Axis 5 and Axis 7.

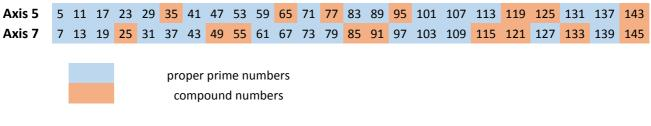


Figure 4. Following numbers on Axes 5 and 7

An interesting thing is that for *m* and *n* <= -2

- we get negative values from Axis 7 on Axis 5
- we get negative values from Axis 5 on Axis 7

The shadow of the prime number

Definition 4

The shadow of the prime number is a set of complex numbers "pretending" prime numbers on **Axis 5** and **Axis 7**.

These numbers are located at a distance from the value of the given proper prime number from it and they are:

For Axis 5 and Axis 7:

 $CL_{p(i)} = Lp_{(i)} + Lp_{(i)} * 6 * j$

CL_{p(i)} – shadow of the (i) prime number

Lp(i) – (i) proper prime number

j = 1...n



Figure 5. Shadow of prime numbers on Axis 5



Figure 6. Shadow of prime numbers on Axis 7

As we can see, there are numbers that are not prime numbers on Axis 7.

We calculate the shadow of prime numbers cast from Axis 5 to Axis 7 to find them.




Figure 7. Shadow of prime numbers cast from Axis 5 to Axis 7

After removing the shadows of consecutive prime numbers, only proper prime numbers remain on Axis 5 and Axis 7.

If we add the numbers 2 and 3 (forced prime numbers) we get:

ALL THE FOLLOWING PRIME NUMBERS

which we will determine using the general compound function.

$$f(n,m) = -\begin{cases} 2\\ 3\\ 5+6*n & n = 0...i\\ 7+6*m & m = 0...k \end{cases}$$

Since prime numbers are calculated using a linear function and lying on straights, all non-trivial derivatives of functions (3) according to the Riemann hypothesis will always be on a critical line.