KIC 8462852 Intrinsic variability

Fernando Martnez Isla*

E-mail: Fer1370gmail.com

Abstract

The light curve of KIC 8462852 in dips around day 1520 and 1570 shows features matching accurately its rotational period. Therefore the probable explication of this mysterious variability must be some phenomenon of the star itself. Intrinsic variability.

Subject headings: stars: individual (KIC8462852) stars: variables: general

Introduction

KIC 8462852 is an F3 star in the Kepler field. It was discovered to undergo irregular dimming events, lasting for one or a few days with reductions in flux as large as 20 % (¹Boyajian et al. 2016).

Additionally has been observed a progresive decrease of about 3 % over the four years of Kepler data (²Montet et al. 2016) and other decrease in photometry along the last century (³Schaefer 2016) Although the latter is disputed as an artifact by other authors (⁴Lund et al. 2016).

Rotational period matching the light curve

The rotation period is 0.88 days, obtained from the Fourier transform of the Kepler photometry. (¹Boyajian et al. 2016) It is precisely a time span observed in some of these "dips",

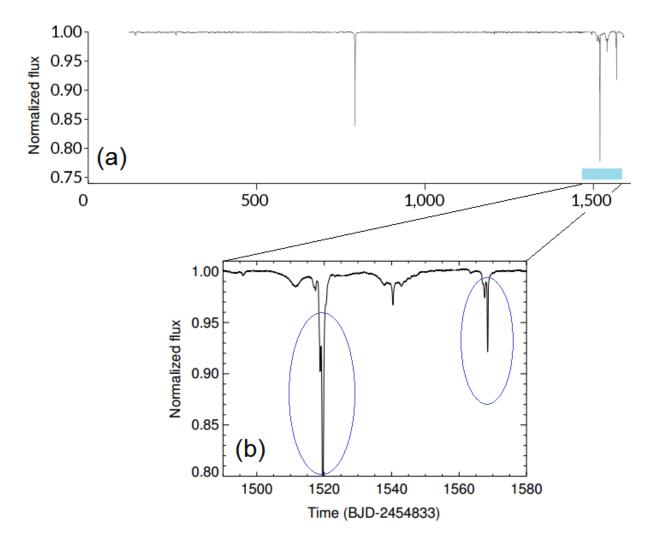


Figure 1: (a) Kepler light curve for KIC 8462852 showing the entire 4 years of data collected. (b) The two dips with "double spike".

as shown in Figure 2 and 3. It would be an unlikely coincidence for external objects. This is a very clear signal/hint that variability is intrinsic to the star, not due to occultations by external objects.

It would be an unlikely coincidence that the movement of external and distant objects were synchronized with the rotation of the star.

These graphics in fig.2 and 3 with high temporal resolution come from Kepler data which can be found in archive.stsci.edu/kepler⁵ The two dips studied are found in the files of 2013.

Dip 1519: file KPLR008462852-2013098041711

Dip 1568: file KPLR008462852-2013131215648

Strength $\#$	Kepler Day	Drop approx.	Lightcurve shape
1	1519	20~%	* Double bump matches rotation period.
2	793	15~%	Clean curve.
3	1568	8 %	* Double bump matches rotation period.
4	1540	3~%	Weakest and complex.

Table 1: Major dips

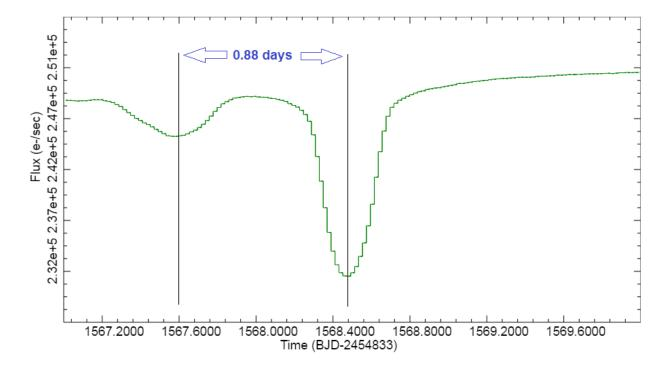


Figure 2: The coincidence in day 1568 is the cleanest and spectacular. Distance between peaks: 1568.48 - 1567.60 = 0.88 days

Discussion

Most proposals hypotheses are based on occultations by external objects. From large groups of comets to alien structures. (In a search in arxiv 3 results appear talking about SETI, between 9 total) The nature of these decreases brightness are presently unknown. But the coincidence with the period of rotation in some of the main dips suggests that it is an intrinsic variability of the star, something on its surface. and sometimes occurs irregularly, with greater intensity in one hemisphere.

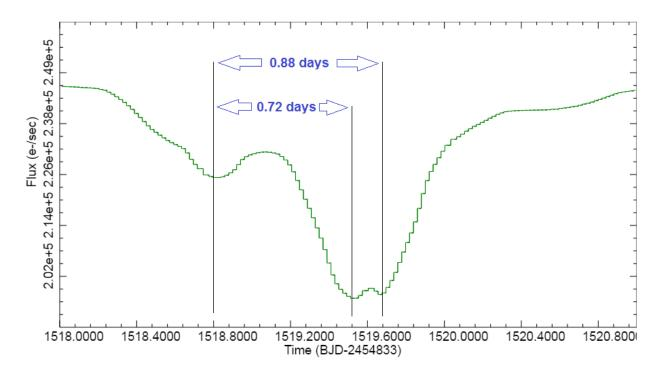


Figure 3: The stronger dip in day 1518. Distance between peaks: 1519.68 - 1518.80 = 0.88 days 1519.52 - 1518.80 = 0.72 days

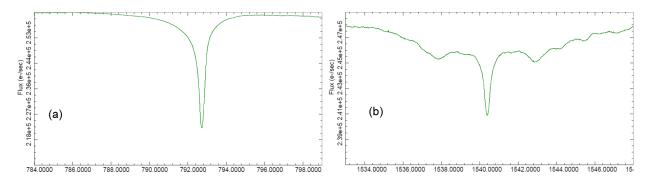


Figure 4: (a) Dip around day 790. Clean decrease (uniform acceleration approx.) for a few days. peak, and fast recovery. The phenomenon in this case could be more regularly distributed over the surface of the star, or maybe it appeared in a polar area permanently visible. (b) Other dip with lower intensity and more complex structure around day 1540. (Different vertical scales to facilitate vision.)

References

- T. S. Boyajian et al, Planet Hunters X. KIC 8462852 Where's the Flux?, MNRAS arxiv.org/abs/1509.03622
- (2) B.T. Montet, J.D. SimonJ., KIC 8462852 Faded Throughout the Kepler Mission, arXiv

preprint. arxiv.org/abs/1608.01316

- (3) Bradley E.Schaefer, KIC8462852 Faded at an Average Rate of 0.164 Magnitudes Per Century From 1890 To 1989, Astroph. Journal Letters. arxiv.org/abs/1601.03256
- (4) Michael B. Lund et al., The Stability of F-star Brightness on Century Timescales, arXiv preprint. arxiv.org/abs/1605.02760
- (5) Kepler Data. archive.stsci.edu/kepler