The Electromagnetic Wave Electric Field Force Thruster

Author: Zhixian Lin

Contents

| Abstract | I |
|--|---|
| The Principle of Electromagnetic Wave Electric Field Force Thruster | 2 |
| 2. The Force on Electromagnetic Wave Electric Field Force Thruster | |
| 3. Performance of the Electromagnetic Wave Electric Field Force Thruster | |
| 4. Does EWEFFT Violate the Law of Momentum Conservation | |
| | |
| 5. Design a Spacecraft with EWEFFT | |
| 6. Conclusion | 6 |

Abstract

We know that on the electromagnetic wave propagation path, the direction of electric field at a point changes periodically. If there is a charged object at the point also changes its charge property periodically with the same frequency, then the electric field force direction on the object will not change. Therefore, the object will do directional movement. Based on this, it is possible to design a spacecraft without propellant. And the calculation suggests that the thrust can be much higher than radiation pressure.

Key words: propellant-less propulsion, electromagnetic wave propulsion, electromagnetic propulsion, electromagnetic wave force, propulsion

1. The Principle of Electromagnetic Wave Electric Field Force

Thruster

We know that on the electromagnetic wave propagation path, the direction of electric field at a point changes periodically. If there is a charged object at the point also changes its charge property periodically with the same frequency, then the electric field force direction on the object will not change. Based on this, I designed the Electromagnetic Wave Electric Field Force Thruster (EWEFFT).

We assume that the polarization direction of the electromagnetic wave and the thruster are on the same plane. And the electromagnetic wave is a directional wave.

Figure 1: The Left Half of the Electromagnetic Wave Cycle.

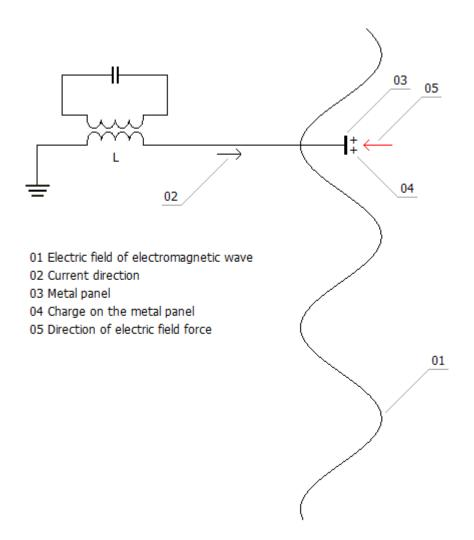
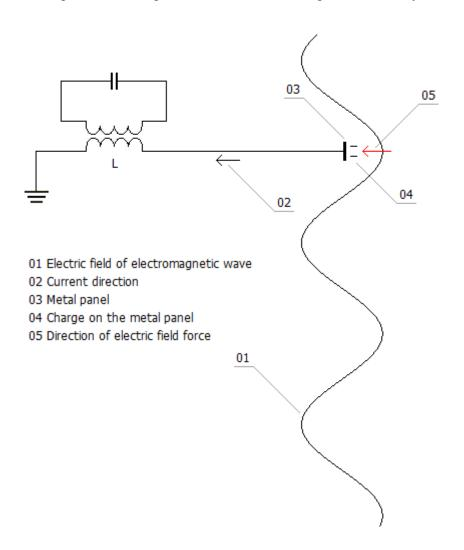


Figure 2: The Right Half of the Electromagnetic Wave Cycle.



From the figure 1 and 2, we can see that the direction of electric field force can keep the same if the charge on the metal panel synchronizes with the electromagnetic wave. Because the direction of electric field force on the metal panel does not change, so the thruster will do directional movement.

2. The Force on Electromagnetic Wave Electric Field Force Thruster

We assume that electric field of the electromagnetic wave at the metal panel changes according to the following formula:

$$E(t) = E 0 \times \sin(\omega \times t) \tag{2-1}$$

E 0 is the amplitude of E. ω is the angular frequency of the electromagnetic

wave. t is the time.

Declare the electromagnetic wave cycle is T, then we have:

$$T = \frac{2 \times \pi}{\omega} \tag{2-2}$$

Assume that the current in the inductor L changes according to the following formula:

$$i(t) = I \, 0 \times \sin(\omega \times t + \frac{\pi}{2}) \tag{2-3}$$

In is the amplitude of i. $\frac{\pi}{2}$ is the phase difference for synchronizing E(t) and C(t).

Then quantity of electric charge on the metal panel will be:

$$C(t) = \int i(t)dt \tag{2-4}$$

Assume the initial quantity of charge on the metal panel is 0, then we have:

$$C(t) = \frac{I \cdot 0 \times \sin(\omega \times t)}{\omega}$$
 (2-5)

Then electric field force on the metal panel is:

$$f(t) = C \times E \tag{2-6}$$

The average electric field force on the metal panel is:

$$F = \frac{\int_0^T f(t)dt}{T}$$
 (2-7)

Solve (2-7), then we have:

$$F = \frac{E \ 0 \times I \ 0}{2 \times \omega} \tag{2-8}$$

3. Performance of the Electromagnetic Wave Electric Field Force

Thruster

If the Poynting's vector of the electromagnetic wave is 1000 W/m2, then E_0 is 868 V/m. If the wavelength of the electromagnetic wave is 10 m, then ω is 1.884E8. And if I_0 is 100 A, then we can figure out F is 2.3E-4 N. F can be much higher

than radiation pressure if I0 is high enough and the wavelength of the electromagnetic wave is long enough. And we can make the electromagnetic wave beam narrower to increase the Poynting's vector without increasing power of the electromagnetic wave source, and then the F is increased.

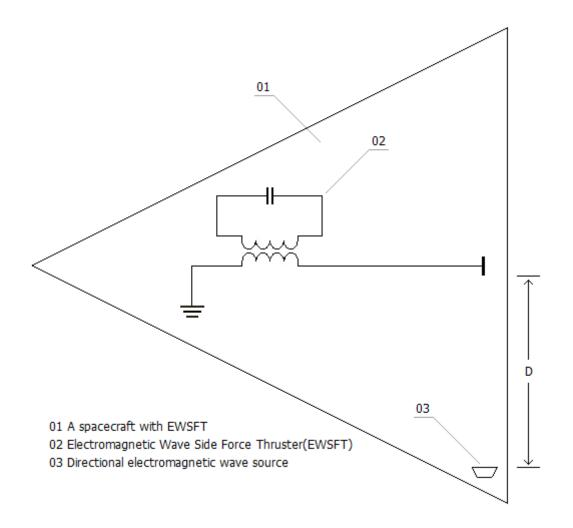
4. Does EWEFFT Violate the Law of Momentum Conservation

We assume that the distance between the electromagnetic wave source and EWEFFT is very long. Because the electromagnetic wave is a directional wave, then the electric field force on EWEFFT can be much higher the radiation pressure. Although EWEFFT may also generate some electromagnetic wave, but its wave is not directional wave, just need the distance is long enough, the reaction force from EWEFFT to the source can be very week, much weaker than the force from the source to EWEFFT. So the action force and the reaction force are not the same, this violates Newton's Third Law. But we know that electromagnetic field also has momentum, if we consider the electromagnetic field momentum, then momentum is still conserved.

5. Design a Spacecraft with EWEFFT

If the distance between the electromagnetic wave source and EWEFFT "D" is very long, and because the electromagnetic wave is a directional wave, then the force on EWEFFT can be much higher than the reaction force from EWEFFT to the source. So we can put EWEFFT and the source on the same spacecraft, just need their distance is long enough. And even though there maybe a little reaction force between EWEFFT and the wave source, their reaction force can only be perpendicular to the electric field force on the metal panel of EWEFFT. So the reaction force from EWEFFT to the source will not offset the electric field force on the metal panel of EWEFFT.

Figure 3: Electromagnetic Wave Electric Field Force Spacecraft.



6. Conclusion

Although EWEFFT looks like a violation of Newton's Third Law, but it does not violate any principle of electromagnetism. And the calculation suggests that the thrust of EWEFFT can be much higher than radiation pressure. Based on EWEFFT, it is possible to design a spacecraft without propellant.