# Foundations of a mathematical model of physical reality

By J.A.J. van Leunen

Last modified: 10 juli 2015

#### **Abstract**

This paper starts from the idea that physical reality implements a network of a small number of mathematical structures. Only in that way can be explained that observations of physical reality fit so well with mathematical methods.

The mathematical structures do not contain mechanisms that ensure coherence. Thus apart from the network of mathematical structures a model of physical reality must contain mechanisms that manage coherence such that dynamical chaos is prevented.

Reducing complexity appears to be the general strategy. The structures appear in chains that start with a foundation. The strategy asks that especially in the lower levels, the subsequent members of the chain emerge with inescapable self-evidence from the previous member. The chains are interrelated and in this way they enforce mutual restrictions.

As a consequence the lowest levels of a corresponding mathematical model of physical reality are rather simple and can easily be comprehended by skilled mathematicians.

In order to explain the claimed setup of physical reality, the paper investigates the foundation of the major chain. That foundation is a skeleton relational structure and it was already discovered and introduced in 1936.

The paper does not touch more than the first development levels. The base model that is reached in this way puts already very strong restrictions to more extensive models.

Some of the features of the base model are investigated and compared with results of contemporary physics.



If the model introduces new science, then it has fulfilled its purpose.

# Contents

1	Intr	oduction5					
2	The	majo	ain				
	2.1	The	foundation	5			
	2.2	Exte	ending the major chain	6			
3	Con	sequ	ences of the currently obtained model	7			
4	Sup	porti	ng continuums	8			
	4.1	Representing continuums and continuous functions					
	4.2	2 Symmetry flavors		10			
	4.3	Wel	l-ordered reference operators	11			
	4.3.	1	Progression ordering	11			
	4.3.	2	Cartesian ordering	11			
	4.3.	3	Spherical ordering	11			
	4.4	Sym	metry centers	12			
	4.5	Emb	pedding symmetry centers	12			
	4.6	Cen	tral governance	13			
5	Mod	dules					
	5.1	Mod	dule content	14			
	5.1.	1	Progression window	14			
	5.2	Sym	metry center as platform	14			
	5.3	Map	into a continuum	14			
	5.4	Coh	erent elementary modules	15			
	5.5	The	function of coherence	15			
6	The	ortho	omodular base model	16			
7	Field	ds		17			
	7.1	Map	os	17			
	7.2	Para	ameter spaces	. 17 . 17			
	7.3	Emb	pedding field	18			
	7.4	Sym	metry related fields	18			
	7.5	Free	space	19			
	7.6	Info	rmation transfer	19			
8	Emb	oeddi	ng	20			
	8.1	Sele	ction	20			
	8.2	The	mapper	20			
	8.3	Coh	erence	20			
	8.4	Emb	pedding set elements	22			

	8.5	Emb	edding the full set	23
	8.6	Subs	space dimension	24
9	Atta	ching	characteristics to a module	24
	9.1	Mod	lule subspace	24
	9.2	Histo	ory, presence and future	26
	9.3	Map	of well-ordered coherent set	27
	9.4	Coh	erent swarm	27
	9.5	The	coherent map	28
	9.6	Stoc	hastic generation	28
	9.7	Gen	eration cycle	29
	9.8	Mod	lel wide progression steps and cycles	29
	9.9	Swa	rm behavior	29
	9.9.	1	Partial creation and annihilation	29
	9.10	Swa	rm characteristics	30
	9.11	Swa	rm diversity	30
	9.11	.1	Fermions	31
	9.11	.2	Massive Bosons	32
	9.11	.3	Spin axis	32
	9.12	Mas	s and energy	32
	9.12	.1	Having mass	32
	9.12	.2	Information messengers	32
	9.12	.3	Mass energy equivalence	33
	9.13	Rela	tion to the wave function	33
1(	) Tr	aces	of embedding	34
	10.1	Emb	edding potentials	34
	10.1	.1	Inertia	35
	10.2	Sym	metry related potential	36
	10.2	.1	Difference with gravitation potential	36
11	L Co	ompo	sites	37
	11.1	Clos	ed strings	37
	11.2	Ope	n strings	37
	11.3	Bind	ing	37
	11.3	.1	Orthomodular model	
	11.3	.2	Gravitation	
	11.3	.3	Symmetry related potential	37
	11.3	.4	Binding in Fourier space	38

	11.4	Conf	temporary physics	39
	11.4	4.1	Atoms	39
	11.4	4.2	Hadrons	39
	11.4	4.3	Standard model	39
12	T	he sp	ace-progression model	40
	12.1	Met	ric	40
13	N	/loven	nent	41
14	R	estric	ting the orthomodular base model	42
15	R	ole of	the incoherent subspaces	42
16	С	onclu	sion	42
Ар	pendix	x		44
1	Qua	aterni	onic calculus	44
	1.1	Qua	ternions	44
	1.2	Sym	metry flavors	45
	1.3	Sym	metry flavor conversion tools	46
	1.3.	1	Conjugation	46
	1.3.	.2	Rotation	46
	1.4	Diffe	erential calculus	47
	1.4.	1	The coupling equation	47
	1.4.	.2	Transformations	48
	1.4.	.3	The non-homogeneous wave equation	49
	1.4.	4	Diversity	49
	1.4.	.5	Restrictions of the non-homogeneous wave equation	50
	1.5	Spac	e-progression models	51
	1.5.	.1	The Maxwell-Huygens wave equation	52
	1.5.	.2	Relativity	52
2	Rela	ated h	istoric discoveries	53

## 1 Introduction

Physical reality is that what physicists try to model in their theories. It appears that observations of features and phenomena of physical reality can often be explained by mathematical structures and mathematical methods. This is not strange, because these mathematical structures and methods are often designed by using examples that are obtained by observing reality as a guidance.

This leads to the unorthodox idea that physical reality itself mimics a small set of mathematical structures. In that case physical reality will show the features and phenomena of these structures.

In humanly developed mathematics, mathematical structures appear in chains that start from a foundation and subsequent members of the chain emerge with inescapable self-evidence from the previous member. The chains are often interrelated and impose then mutual restrictions. It is obvious to expect a similar setup for the structures that are maintained by physical reality.

Physical reality is known to show coherence. Its behavior is far from chaotic. The mimicked mathematical structures do not contain mechanisms that ensure coherence. Thus apart from the network of mathematical structures a model of physical reality must contain mechanisms that manage coherence such that dynamical chaos is prevented.

In physical reality, reducing complexity appears to be the general strategy.

One chain is expected to play a major role and its foundation can be viewed as the major foundation of the investigated model of physical reality. The discovery of this foundation is essential for explaining how the network of mimicked mathematical structures is configured.

# 2 The major chain

## 2.1 The foundation

This paper uses the skeleton relational structure that in 1936 was discovered by Garret Birkhoff and John von Neumann as the major foundation of the model. Birkhoff and von Neumann named it "quantum logic"[1].

The ~25 axioms that define an orthocomplemented weakly modular lattice form the first principles on which according to this paper the model of physical reality is supposed to be built [2]. Another name for this lattice is *orthomodular lattice*. Quantum logic has this lattice structure. Classical logic has a slightly different lattice structure. It is an orthocomplemented modular lattice. Due to this resemblance, the discoverers of the orthomodular lattice gave quantum logic its name. The treacherous name "quantum logic" has invited many scientists to deliberate in vain about the significance of the elements of the orthomodular lattice as logical propositions. For our purpose it is better to interpret the elements of the orthomodular lattice as *construction elements* rather than as *logic propositions*.

By taking this point of view, the selected foundation can be considered as part of a recipe for modular construction. What is missing are the binding mechanism and a way to hide part of the relations that exist inside the modules from the outside of the modules. That functionality is supposed to be realized in higher levels of the model.

## 2.2 Extending the major chain

The next level of the major chain of mathematical structures *emerges with inescapable self-evidence* from the selected foundation.

Not only quantum logic forms an orthomodular lattice, but also the set of closed subspaces of an infinite dimensional separable Hilbert space forms an orthomodular lattice [1].

Where the orthomodular lattice was discovered in the thirties, the Hilbert space was introduced shortly before that time [3]. The Hilbert space is a vector space that features an inner product. The orthomodular lattice that is formed by its set of subspaces makes the Hilbert space a very special vector space.

The Hilbert space adds extra functionality to the orthomodular lattice. This extra functionality concerns the superposition principle and the possibility to store numeric data in eigenspaces of normal operators. In the form of Hilbert vectors the Hilbert space features a finer structure than the orthomodular lattice has.

These features caused that Hilbert spaces were quickly introduced in the development of quantum physics.

Numbers do not exist in the realm of a pure orthomodular lattice. Via the Hilbert space, number systems emerge into the model. Number systems do not find their foundation in the major chain. Instead they belong to another chain of mathematical structures. The foundation of that chain concerns mathematical sets.

The Hilbert space can only handle members of a division ring for specifying superposition coefficients, for the eigenvalues of its operators and for the values of its inner products. Only three suitable division rings exist: the real numbers, the complex numbers and the quaternions. These facts were already known in the thirties but became a thorough mathematical prove in the second half of the twentieth century [4].

Separable Hilbert spaces act as structured storage media for discrete data that can be stored in real numbers, complex numbers or quaternions. Quaternions enable the storage of 1+3D dynamic geometric data that have an Euclidean geometric structure.

The confinement to division rings puts strong restrictions onto the model. These restrictions reduce the complexity of the whole model.

Thus, selecting a skeleton relational structure that is an orthomodular lattice as the foundation of the model already puts significant restrictions to the model. On the other hand, as can be shown, this choice promotes modular construction. In this way it eases system configuration and the choice significantly reduces the relational complexity of the final model.

# 3 Consequences of the currently obtained model

The orthomodular lattice can be interpreted as a *part of a recipe for modular construction*. What is missing are means to *bind modules* and means to *hide relations* that stay inside the module from the outside of the module. This functionality must be supplied by extensions of the model. It is partly supplied by the superposition principle, which is introduced via the separable Hilbert space.

The current model does not yet support coherent dynamics and it does not support continuums. The selected foundation and its extension to a separable Hilbert space can be interpreted in the following ways:

- Each discrete construct in this model is supposed to expose the skeleton relational structure that is defined as an orthomodular lattice.
- Each discrete construct in this model is either a module or a modular system.
- Every discrete construct in this model can be represented by a closed subspace of a single infinite dimensional separable quaternionic Hilbert space.
- Every module and every modular system in this model can be represented by a closed subspace of a single infinite dimensional separable quaternionic Hilbert space.

#### However

 Not every closed subspace of the separable Hilbert space represents a module or a modular system.

Modular construction eases system design and system configuration. Modular construction handles its resources in a very economically way. With sufficient resources present it can generate very complicated constructs.

The modular construction recipe is certainly the most influential rule that exists in the generation of physical reality. Even without intelligent design it achieved the construction of intelligent species.

## 4 Supporting continuums

The separable Hilbert space can only handle discrete numeric data. Physical reality also supports continuums. The eigenspaces of the operators of the separable Hilbert space are countable. Continuums are not countable. Thus, separable Hilbert spaces cannot support continuums.

Soon after the introduction of the Hilbert space, scientists tried to extend the separable Hilbert space to a non-separable version that supports operators, which feature continuums as eigenspaces. With his bra-ket notation for Hilbert vectors and operators and by introducing generic functions, such as the Dirac delta function, Paul Dirac introduced ways to handle continuums [5]. This approach became proper mathematical support in the sixties when the Gelfand triple was introduced [6].

Every infinite dimensional separable Hilbert space owns a Gelfand triple. In fact the separable Hilbert space can be seen as *embedded* inside this Gelfand triple. How this embedding occurs in mathematical terms is still obscure. It appears that the embedding process allows a certain amount of freedom that is exploited by the mechanisms, which are contained in physical reality and that have the task to ensure spatial and dynamic coherence.

In the separable Hilbert space the closed subspaces have a well-defined numeric dimension. In contrast, in the non-separable companion the dimension of closed subspaces is in general not defined. The embedding of subspaces of the separable Hilbert space in a subspace of the non-separable Hilbert space that represents an encapsulating composite will at least partly hide the characteristics and interrelations of embedded constituents. This hiding is required for constituents of modular systems.

## 4.1 Representing continuums and continuous functions

Paul Dirac introduced the bra-ket notation that eases the formulation of Hilbert space habits [5]. By using bra-ket notation, operators that reside in the separable Hilbert space and correspond to continuous functions, can easily be defined by starting from an orthogonal base of vectors. This works both in separable Hilbert spaces as well as in non-separable Hilbert spaces. Operators map Hilbert vectors onto other Hilbert vectors. Via the inner product the operator T may be linked to an adjoint operator  $T^*$ .

$$\langle Tx, y \rangle \equiv \langle x, T^*y \rangle \tag{1}$$

$$\langle Tx, y \rangle = \langle y, Tx \rangle^* = \langle T^*y, x \rangle^* \tag{2}$$

A linear quaternionic operator T, which owns an adjoint operator  $T^*$  is normal when

$$T^*T = TT^* \tag{3}$$

 $(T + T^*)/2$  is a self adjoint operator and  $(T - T^*)/2$  is an imaginary operator

Let  $\{q_i\}$  be the set of rational quaternions in a selected quaternionic number system and let  $\{|q_i\rangle\}$  be the set of corresponding base vectors. They are eigenvectors of a normal operator  $\mathcal{R}=|q_i\rangle q_i\langle q_i|$ . Here we enumerate the base vectors with index i.

$$\mathcal{R} = |q_i\rangle q_i\langle q_i| \tag{4}$$

 ${\cal R}$  is the configuration parameter space operator.

 $(\mathcal{R} + \mathcal{R}^*)/2$  is a self-adjoint operator. Its eigenvalues can be used to order the eigenvectors. The ordered eigenvalues can be interpreted as progression values.

 $(\mathcal{R} - \mathcal{R}^*)/2$  is an imaginary operator. Its eigenvalues can be used to order the eigenvectors. The eigenvalues can be interpreted as spatial values and can be ordered in several ways.

Let f(q) be a quaternionic function.

$$f = |q_i\rangle f(q_i)\langle q_i| \tag{5}$$

f defines a new operator that is based on function f(q). f has discrete quaternionic eigenvalues.

In a non-separable Hilbert space, such as the Gelfand triple, the continuous function  $\mathcal{F}(q)$  can be used to define an operator, which features a continuum eigenspace.

$$\mathcal{F} = |q\rangle \mathcal{F}(q)\langle q| \tag{6}$$

Via the continuous quaternionic function  $\mathcal{F}(q)$ , the operator  $\mathcal{F}$  defines a curved continuum  $\mathcal{F}$ . This operator and the continuum reside in the Gelfand triple, which is a non-separable Hilbert space.

$$\Re = |q\rangle q\langle q| \tag{7}$$

The function  $\mathcal{F}(q)$  uses the eigenspace of the reference operator  $\mathfrak{R}$  as a flat parameter space that is spanned by a quaternionic number system  $\{q\}$ . The continuum  $\mathcal{F}$  represents the target space of function  $\mathcal{F}(q)$ .

Here we no longer enumerate the base vectors with index i. We just use the name of the parameter.

In general the dimension of a subspace loses its significance in the non-separable Hilbert space.

The continuums that appear as eigenspaces in the non-separable Hilbert space can be considered as quaternionic functions that also have a representation in the corresponding infinite dimensional separable Hilbert space. Both representations use a flat parameter space that is spanned by quaternions.

The parameter space operators will be treated as reference operators. The rational quaternionic eigenvalues  $\{q_i\}$  that occur as eigenvalues of the reference operator in the separable Hilbert space map onto the rational quaternionic eigenvalues  $\{q_i\}$  that occur as subset of the quaternionic eigenvalues  $\{q\}$  of the reference operator in the Gelfand triple.

Embedding occurs in a continuum that is defined by a quaternionic function  $\mathfrak{C}(q)$ .

## 4.2 Symmetry flavors

Quaternions can be mapped to Cartesian coordinates along the orthonormal base vectors 1, i, j and k; with ij = k

Due to the four dimensions of quaternions, quaternionic number systems exist in 16 well-ordered versions  $\{q^x\}$  that differ only in their discrete Cartesian symmetry set. The quaternionic number systems  $\{q^x\}$  correspond to 16 versions  $\{q^x\}$  of rational quaternions.

Half of these versions are right handed and the other half are left handed.


The superscript  $^x$  can be  $^{\textcircled{0}}$ ,  $^{\textcircled{1}}$ ,  $^{\textcircled{2}}$ ,  $^{\textcircled{3}}$ ,  $^{\textcircled{4}}$ ,  $^{\textcircled{5}}$ ,  $^{\textcircled{6}}$ ,  $^{\textcircled{7}}$ ,  $^{\textcircled{8}}$ ,  $^{\textcircled{9}}$ ,  $^{\textcircled{10}}$ ,  $^{\textcircled{10}}$ ,  $^{\textcircled{12}}$ ,  $^{\textcircled{13}}$ ,  $^{\textcircled{4}}$ , or  $^{\textcircled{15}}$ .

This index represents the *symmetry flavor* of the indexed subject.

A reference operator  $\mathcal{R}^x = |q_i^x\rangle q_i^x\langle q_i^x|$  in separable Hilbert space  $\mathfrak{H}$  maps into a reference operator  $\mathfrak{R}^x = |q^x\rangle q^x\langle q^x|$  in Gelfand triple  $\mathcal{H}$ .

- If the real part is ignored, then still 8 symmetry flavors result
- Symmetry flavors are marked by special indices, for example  $a^{\scriptsize\textcircled{4}}$
- They are also marked by colors  $N, R, G, B, \overline{B}, \overline{G}, \overline{R}, \overline{N}$
- Half of them is right handed, R
- The other half is left handed, L
- The colored rectangles reflect the directions of the coordinate axes

Symmetry flavors of members of coherent sets:



Per definition, members of coherent sets  $\{a_i^x\}$  of quaternions all feature the same symmetry flavor that is marked by superscript  $^x$ .

Also continuous functions and continuums feature a symmetry flavor. Continuous quaternionic functions  $\psi^x(q^{\textcircled{0}})$  and corresponding continuums do not switch to other symmetry flavors  $^y$ .

The reference symmetry flavor  $\psi^{\textcircled{0}}(q^{\textcircled{0}})$  of a continuous function  $\psi^x(q^{\textcircled{0}})$  is the symmetry flavor of the parameter space  $\{q^{\textcircled{0}}\}$ .

If the continuous quaternionic function describes the density distribution of a set  $\{a_i^x\}$  of discrete objects  $a_i^x$ , then this set must be attributed with the same symmetry flavor x. The real part describes the location density distribution and the imaginary part describes the displacement density distribution.

## 4.3 Well-ordered reference operators

The eigenvalues of a normal operator T that resides in a separable Hilbert space can be ordered with respect to the real part of the eigenvalues.  $(T+T^*)/2$  is the corresponding self-adjoint operator. If each real value occurs only once, then the operator T can be well-ordered. The imaginary part of the eigenvalues can then still be ordered in different ways.  $(T-T^*)/2$  is the corresponding imaginary operator. For example it can be ordered according to Cartesian coordinates or according to spherical coordinates. Also each of these orderings can be done in different ways.

The property of being well-ordered is restricted to operators with countable eigenspaces.

#### 4.3.1 Progression ordering

A single self-adjoint reference operator that offers an infinite set of rational eigenvalues can synchronize a *category of well-ordered normal operators*. The ordered eigenvalues of the self-adjoint operator act as progression values. In this way the infinite dimensional separable Hilbert space owns a model wide clock. With this choice the separable Hilbert space steps with model-wide progression steps.

A selected well-ordered normal reference operator that resides in an infinite dimensional separable quaternionic Hilbert space is used in the specification of the companion quaternionic Gelfand triple. In that way progression steps in the separable Hilbert space and flows in the companion Gelfand triple.

#### 4.3.2 Cartesian ordering

The whole Hilbert space can at the same time be spanned by the eigenvectors of a reference operator whose eigenvalues are well-ordered with respect to the real parts of the eigenvalues, while the imaginary parts are ordered with respect to a Cartesian coordinate system.

For Cartesian ordering, having an origin is not necessary. In affine Cartesian ordering only the direction of the ordering is relevant. Affine Cartesian ordering exists in eight symmetry flavors.

#### 4.3.3 Spherical ordering

Spherical ordering starts with a selected Cartesian set of coordinates. Spherical ordering can be done by first ordering the azimuth and after that the polar angle is ordered. Finally, the radial distance from the center can be ordered. Another procedure is to start with the polar angle, then the azimuth and finally the radius. Such, spherical orderings may create a *symmetry center*. Since the ordering starts with a selected Cartesian coordinate system, spherical ordering will go together with affine Cartesian ordering.

## 4.4 Symmetry centers

Symmetry centers have a well-defined spatial origin. That origin floats on the eigenspace of the reference operator  $\mathcal{R}^{\textcircled{0}}$ . Symmetry centers are formed by a dedicated category of *compact imaginary normal operators*. The corresponding closed subspaces have a fixed dimension. An infinite dimensional separable Hilbert space can house a set of subspaces that each represent such a symmetry center. Each of these subspaces then corresponds to a dedicated well-ordered and spherically ordered reference operator  $\mathfrak{S}^x$ . The superscript  $^x$  distinguishes between symmetry flavors. Symmetry centers are spanned by the eigenvectors  $\{|\mathfrak{s}_i^x\rangle\}$  of the symmetry center reference operator  $\mathfrak{S}^x$ .

$$\mathfrak{S}^{x*} = -\mathfrak{S}^x \tag{1}$$

Only the location of the center is a progression dependent value. This value is not eigenvalue of operator  $\mathfrak{S}^x$ . The location of the center is eigenvalue of a central governance operator  $\mathfrak{g}$ .

Symmetry flavors relate to affine Cartesian ordering. Each symmetry center will own a single symmetry flavor. The symmetry flavor of the symmetry center relates to the Cartesian coordinate system that acts as start for the spherical ordering. The combination of affine Cartesian ordering and spherical ordering puts corresponding axes in parallel. Spherical ordering relates to spherical coordinates. Starting spherical ordering with the azimuth corresponds to half integer spin. Starting spherical ordering with the polar angle corresponds to integer spin. These selections add to the properties of the symmetry centers.

The model suggests that symmetry centers are maintained by special mechanisms that ensure the spatial coherence of the symmetry center. Several types of such mechanisms exist.

Each symmetry center corresponds to a subspace of the infinite dimensional separable Hilbert space. That subspace is spanned by the eigenvectors of a corresponding symmetry center reference operator.

Symmetry centers are *resources* where coherence ensuring mechanisms can take dynamic locations that are stored in quaternionic eigenvalues of dedicated operators, in order to generate coherent location swarms.

Symmetry centers feature a *symmetry related charge* that depends on the difference between the symmetry flavor of the symmetry center and the symmetry flavor of the reference operator  $\mathcal{R}^{\textcircled{0}}$ , which equals the symmetry flavor of the embedding continuum  $\mathfrak{C}$ . The symmetry related charges raise a *symmetry related field*  $\varphi$ . The symmetry related field influences the position of the symmetry center in the embedding continuum.

#### Symmetry centers cover a subspace that has a fixed finite dimension.

#### 4.5 Embedding symmetry centers

Together with the locations of the symmetry centers, the well-ordered eigenspace of a quaternionic normal operator  $\mathcal{R}^{\textcircled{0}}$  that resides in an infinite dimensional separable Hilbert space acts as a reference operator from which the parameter space of the embedding continuum  $\mathfrak{C}$  will be derived. This parameter space resides as continuum eigenspace of a corresponding operator  $\mathfrak{R}^{\textcircled{0}}$  in the Gelfand triple. This parameter space also acts as parameter space of a symmetry related field  $\varphi$ . It is

sparsely covered by locations of symmetry centers. The symmetry related centers contain symmetry related charges. The locations of these charges are influenced by the symmetry related field  $\varphi$ .

## 4.6 Central governance

The eigenvalues of the central governance operator  $\mathcal G$  administer the relative locations of the symmetry centers with respect to the reference operator  $\mathcal R^{\textcircled{0}}$  which resides in the separable Hilbert space  $\mathfrak S$  and maps to the reference continuum  $\mathfrak R^{\textcircled{0}}$  in the Gelfand triple  $\mathcal H$ . The central governance operator  $\mathcal G$  resides in the separable Hilbert space  $\mathfrak S$ .

The reference continuum  $\mathfrak{R}^{\textcircled{0}}$  acts as a parameter space of the function  $\varphi(q)$  that specifies the symmetry related field  $\varphi$ , which is eigenspace of the corresponding operator.

Each symmetry center owns a symmetry related charge, which is located at its geometric center. Each symmetry related charge owns an individual field that contributes to the overall symmetry related field  $\varphi$ .

The reference continuum  $\mathfrak{R}^{\textcircled{0}}$  also acts as a parameter space of the function  $\mathfrak{C}(q)$  that specifies the embedding continuum  $\mathfrak{C}$ , which is eigenspace of the corresponding operator  $\mathfrak{C}$ .

A fundamental difference exists between field  $\varphi$  and field  $\mathfrak C$ . However both fields obey the same quaternionic differential calculus. The difference originates from the artifacts that cause the discontinuities of the fields. In the symmetry related field  $\varphi$  these artifacts are the symmetry related charges. In the embedding continuum  $\mathfrak C$  these artifacts are the embedding events. What happens in not too violent conditions will be described by the wave equation of the corresponding field and will be affected by the local and current conditions. Since the elementary modules are located inside their individual symmetry center, the embedding continuum will also be affected by what happens to the symmetry centers.

Double differentiation of field  $\varphi$  shows the relation between  $\varphi$  and g.

$$\nabla^* \nabla \varphi = g \tag{1}$$

## 5 Modules

Modules are represented by closed subspaces, but not every closed subspace represents a module or modular system. In fact only a small minority of the closed subspaces will act as actual modules. What renders a closed subspace into a module and what combines modules into subsystems or systems? The answers to these questions can only be found by investigating the contents of the closed subspaces.

A special category of modules are *elementary modules*. Elementary modules are not constituted of other modules. They are the atoms of the orthomodular lattice. All elementary modules reside on a their own individual symmetry center.

#### 5.1 Module content

In free translation, the spectral theorem for normal operators that reside in a separable Hilbert space states: "If a normal operator maps a closed subspace onto itself, then the subspace is spanned by an orthonormal base consisting of eigenvectors of the operator." The corresponding eigenvalues characterize this closed subspace.

It is possible to select a quaternionic normal operator for which a subset of the eigenvectors span the closed subspace and the corresponding eigenvalues describe the dynamic geometric data of this module. By ordering the real values of these eigenvalues, the geometric data become functions of what we will call *progression*.

#### 5.1.1 Progression window

Here we only consider elementary modules for which the content is **well-ordered**. This means that every progression value is only used once.

For the most primitive modules the closed subspace may be reduced until it covers a generation cycle in which the statistically averaged characteristics of the module mature to fixed values. The resulting closed subspace acts as a *sliding progression window*.

The sliding window separates a deterministic history from a partly uncertain future. Inside the sliding window **a dedicated mechanism fills the eigenspace** of operator  $\sigma = |a_j\rangle a_j\langle a_j|$ . The mechanism is a function of progression. If it is a cyclic function of progression, then the module is recurrently regenerated.

#### 5.2 Symmetry center as platform

All elementary modules are supposed to reside in an individual symmetry center. However, at every progression instant the elementary module occupies only one location of the symmetry center. During the regeneration cycle of the module the occupied locations form a coherent location swarm and at the same time the locations form a hopping path. Symmetry centers float on an embedding medium. That embedding continuum corresponds to a well-ordered normal reference operator, whose eigenvectors span the whole infinite dimensional separable Hilbert space.

#### 5.3 Map into a continuum

By imaging the discrete eigenvalues into a reference continuum, the discrete eigenvalues form a **swarm**  $\{a_j^x\}$ , which is a subset of the rational quaternions  $\{s_i^x\}$  that form the symmetry center on which the module resides. At the same time the discrete eigenvalues form a **hopping path**. With other words the swarm forms a spatial map of the dynamic hopping of the point-like object.

We use a map  $\mathcal{M}_1$  of the swarm into the reference continuum that is the eigenspace of the reference operator  $\mathfrak{R}^{(0)}$ , which resides in the Gelfand triple  $\mathcal{H}$ .

In the model, two maps  $\mathcal{M}_1$  and  $\mathcal{M}_2$  are relevant. The first map  $\mathcal{M}_1$  has the flat reference continuum  $\mathfrak{R}^{\textcircled{0}} = \{q^{\textcircled{0}}\}$  as target. *This reference continuum is not affected by the imaging*. Only the locations of the symmetry centers are affected by the influence of the symmetry related field  $\varphi$ . The second map  $\mathcal{M}_2$  has the curved continuum  $\mathfrak{C}$  as target.  $\mathfrak{C}$  *is affected by the embedding process*.

If the image of the hopping path is closed in the reference continuum  $\mathfrak{R}^{\textcircled{0}}$ , then the swarm stays at the same location in the map  $\mathcal{M}_1$  onto the reference continuum  $\mathfrak{R}^{\textcircled{0}}$ . This does not need to be the case for the map  $\mathcal{M}_2$  into the embedding continuum  $\mathfrak{C}$ . The two target continuums  $\mathfrak{R}$  and  $\mathfrak{C}$  reside as eigenspaces in the Gelfand triple.

We will interpret the two maps to work in succession. The second map  $\mathcal{M}_2$  maps the reference continuum  $\mathfrak{R}^{\textcircled{0}}$  that resides in the Gelfand triple into the embedding continuum  $\mathfrak{C}$ , which also resides in the Gelfand triple.

#### 5.4 Coherent elementary modules

Coherent elementary modules are directly related to a symmetry center. The elements of the coherent location swarm that characterizes the coherent elementary module are taken from the symmetry center. In the map to the reference continuum, coherent elementary modules feature a closed hopping path. Further, for coherent elementary modules, the map of the location swarm into the reference continuum corresponds to an operator that is defined by a continuous function. That continuous function is a normalized location density distribution and it has a Fourier transform.

Coherence is ensured by a mechanism that selects the eigenvalues such that a coherent swarm is generated.

Coherent elementary modules are characterized by the symmetry flavor of their symmetry center  $\mathfrak{S}^x$ . When mapped into a reference continuum that is eigenspace of reference operator  $\mathfrak{R}^{\textcircled{0}} = |q^{\textcircled{0}}\rangle q^{\textcircled{0}}\langle q^{\textcircled{0}}|$  the module is characterized by a **symmetry related charge**, which is *located at the center of symmetry*. The symmetry related charge is a property of the local **symmetry center**  $\mathfrak{S}^x$ .

The size and the sign of the symmetry related charge depends on the difference of the symmetry flavor of the local symmetry center with respect to the symmetry flavor of the reference continuum  $\mathcal{R}^{\textcircled{0}}$ . The coherent swarm  $\{a_i^x\}$  has the symmetry flavor of the local symmetry center  $\mathfrak{S}^x$ .

#### 5.5 The function of coherence

Embedding of point-like objects into the affected embedding continuum spreads the reach of the separate embedding locations and offers the possibility to bind modules. The spread of the embedded point-like object is defined by the Green's function of the non-homogeneous wave equation. However, spurious embedding locations have not enough strength and not enough reach to implement an efficient binding effect. In contrast, coherent location swarms offer enough locality and enough strength in order to bind two coherent swarms that are sufficiently close.

Imaging of the location swarm into the reference continuum is only used to define coherence and to indicate the influence of the symmetry related charges. The embedding into the affected continuum is used to exploit the corresponding potential binding effect of the swarm.

## 6 The orthomodular base model

We have achieved a level in which the major chain of mathematical structures does no longer offer an inescapable self-evident extension. The model uses separable and non-separable Hilbert spaces in order to store numeric data that can describe a series of discrete objects that are embedded in a continuum. The real parts of the parameters can be used to order the parameters and the target values of functions. If properly ordered these descriptions can represent a sequence of static status quos. However, this model contains no means to control the *coherence* between the subsequent members of the sequence.

We will call this stage of the model development "*The orthomodular base model*". Any further development of the model involves the insertion of mechanisms that ensure the coherence between the subsequent members of the sequence of static status quos.

The orthomodular base model describes the relational structure of modular systems. Via the management mechanisms it can add characteristics to the modules. These characteristics are based on eigenvalues of normal operators that reside in the separable Hilbert space and have eigenvectors in the closed subspace that represents the module. The Hilbert spaces only support storage and description. The management mechanisms represent the actual drivers of the model.

The numeric data that occur in the orthonormal base model must be taken from division rings. The most elaborate choice for these data are quaternions. The peculiarities of these quaternions influence the features and the behavior of the discrete objects and the fields that occur in the orthonormal model.

Many of these peculiarities are hardly known by scientists. As far as they apply to this paper these subjects are treated in the Appendix.

Concepts such as symmetry centers and coherent location swarms are not part of the orthonormal base model, but these features make use of the structure and the properties of the orthonormal base model. The same holds for the symmetry related field and the embedding continuum.

## 7 Fields

Operators can represent quaternionic functions. This is applicable both in the separable Hilbert space and in the Gelfand triple.

In this paper, fields are continuums that are target spaces of quaternionic functions that define eigenspaces of operators, which reside in the Gelfand triple.

Quaternionic functions and their differentials can be split in a real scalar functions and imaginary vector functions.

Quaternionic functions can represent fields and continuums, but they can also represent density distributions of discrete dynamic locations. Quaternionic differentiation is treated in the appendix.

Double differentiation of a basic field leads to a non-homogeneous wave equation that relates the basic field to the corresponding density distributions of discrete dynamic locations of the artifacts that cause the local discontinuities of the basic field.

The symmetry related field  $\varphi$  and the embedding continuum  ${\mathfrak C}$  are basic fields.

The symmetry related field  $\varphi$  is based on the existence of symmetry centers.

The embedding continuum  $\mathfrak C$  is based on the existence of a deformable function that describes the embedding of discrete artifacts.

#### 7.1 Maps

The orthomodular base model consist of two related Hilbert spaces.

- A separable Hilbert space  $\mathfrak{H}$  that acts as a descriptor of the properties of all discrete objects.
- ullet A non-separable Hilbert space  ${\mathcal H}$  that acts as a descriptor of the properties of all continuums.

The non-separable Hilbert space  $\mathcal H$  embeds the separable Hilbert space  $\mathfrak S$ . The two Hilbert spaces are coupled by the well-ordered reference operator c and reference operator  $\mathfrak R^{\textcircled{\tiny 0}}$ .

Controlling mechanisms fill the module related subspaces with data and embed Hilbert space  $\mathfrak S$  into Hilbert space  $\mathcal H.$ 

A closed subspace in  $\mathfrak H$  maps into a subspace of  $\mathcal H$ . Only countable subspaces of  $\mathcal H$  have a sensible dimension.

#### 7.2 Parameter spaces

The reference operators  $\mathfrak{R}^x$  that reside in the Gelfand triple delivers simple fields that can act as flat parameter spaces. These fields are not affected by the maps. Reference operator  $\mathfrak{R}^{\textcircled{0}}$  acts as the playground of symmetry centers that define local symmetry related charges.

Symmetry centers are special forms of parameter spaces that reside in the separable Hilbert space. They also have a representation in the Gelfand triple. In the separable Hilbert space they have a fixed finite dimension.

Symmetry centers are spanned by the eigenvectors  $\{|s_i^x\rangle\}$  of a compact symmetry center reference operator  $\mathfrak{S}^x$ . The superscript  $^x$  distinguishes between symmetry flavors.

## 7.3 Embedding field

In  $\mathcal{H}$  the operator  $\mathfrak{C} = |q^{\textcircled{0}})\mathfrak{C}(q^{\textcircled{0}})\langle q^{\textcircled{0}}|$  is defined by function  $\mathfrak{C}(q^{\textcircled{0}})$  and represents an embedding continuum  $\mathfrak{C}$ . This continuum gets affected by the embedding process and thus deforms dynamically.

The embedding continuum is always and everywhere present. It is deformed and vibrated by discrete artifacts that are embedded in this field.

In  $\mathcal{H}$ , the representations of symmetry centers float over the parameter space  $\mathfrak{R}^{\textcircled{0}}$  of the embedding continuum. The locations of the symmetry centers are affected by the symmetry related field  $\varphi$ .

## 7.4 Symmetry related fields

Due to their four dimensions, quaternionic number systems exist in sixteen versions that only differ in their symmetry flavor. The elements of coherent sets of quaternions belong to the same symmetry flavor. It is the symmetry flavor of the symmetry center that supports the location swarm. Differences between symmetry flavors of a symmetry center and the symmetry flavor of the eigenspace of the surrounding reference operator  $\mathcal{R}^{\textcircled{0}}$  cause the presence of a symmetry related charge at the location of a symmetry center. The countable reference parameter space  $\mathcal{R}^{\textcircled{0}}$  in the separable Hilbert space  $\mathfrak{H}$  maps onto the continuum parameter space  $\mathfrak{R}^{\textcircled{0}}$ , which resides in the Gelfand triple  $\mathcal{H}$ .

Symmetry related charges are point-like objects. These charges **generate a field**  $\varphi$  that differs from the embedding continuum. This symmetry related field also plays a role in the binding of modules, but that role differs from the role of the embedding continuum  $\mathfrak{C}$ .

Symmetry related charges are located at the geometric centers of local symmetry centers. The size and the sign of the symmetry related charge depends on the difference of the symmetry flavor of the symmetry center with respect to the symmetry flavor of the embedding continuum. Symmetry centers that belong to different symmetry related charges try to compensate the symmetry differences. Equally signed charges repel and differently signed charges attract. The attached coherent location sets that are attached to the symmetry centers will be affected by these effects. This can be interpreted as if the symmetry related field acts as a parameter space for the embedding continuum.

The symmetry related field can affect the locations of the symmetry related charges in the first map  $\mathcal{M}_1$ . This means that with the centers of symmetry also the corresponding coherent swarms are relocated.

The symmetry related charges do not directly affect the embedding continuum  $\mathfrak{C}$ . Their effects are confined to map  $\mathcal{M}_1$ . However, with their action the symmetry related charges **relocate** the centers of the corresponding coherent swarms. The elements of the swarms deform the embedding continuum.

The symmetry related charges are point charges. As a consequence the range of the field that is generated by a single charge is rather limited. The corresponding Green's function diminishes as 1/r with distance r from the charge  $\mathfrak{C}$ .

Fields of point charges superpose. A wide spread distribution of symmetry related point charges can generate a corresponding wide spread symmetry related field. Still, relevant values of the symmetry related field depend on the nearby existence of symmetry related charges.

Coherent swarms reside on symmetry centers. The coherent swarms are recurrently regenerated. The symmetry centers are not recurrently generated, but instead they can get relocated. Together with these symmetry centers the corresponding symmetry related charges and the residing swarms get relocated.

## 7.5 Free space

In the separable Hilbert space, the eigenvectors of the well-ordered reference operator  $\mathcal{R}^{\textcircled{0}}$  that do not belong to a module subspace together span free space. The elementary modules reside on symmetry centers whose center locations float on the eigenspace of  $\mathcal{R}^{\textcircled{0}}$ .

At every progression instant only one element of the swarm  $\{a_j^x\}$  is used. Thus "free space" surrounds all elements of the swarm. It forms the continuum  $\mathfrak{C}$ , which is deformed by the embedding of the selected swarm element.

#### 7.6 Information transfer

Information travels in the embedding continuum  $\mathfrak{C}(q)$ . It is transported by wave fronts that occur in this continuum. These wave fronts are solutions of the homogeneous wave equation. For not too violent conditions, the embedding process is described by the non-homogeneous wave equation.

$$\nabla^* \nabla \chi = \nabla_0 \nabla_0 \chi + \langle \nabla, \nabla \rangle \chi = \frac{\partial^2 \chi}{\partial \tau^2} + \frac{\partial^2 \chi}{\partial x^2} + \frac{\partial^2 \chi}{\partial y^2} + \frac{\partial^2 \chi}{\partial z^2} = \rho$$
 (1)

The homogeneous wave equation is a restriction of the non-homogeneous wave equation that results after zeroing the triggers  $\rho$ .

# 8 Embedding

#### 8.1 Selection

At each progression instant only a single eigenvalue  $a_i^x$  is selected from the eigenspace of the symmetry center reference operator  $\mathfrak{S}^x$ . In a regeneration cycle a complete coherent swarm  $\{a_i^x\}$  of eigenvalues is selected. The set  $\{a_i^x\}$  correspond to sets of eigenvectors  $\{|a_i^x\rangle\}$  that span a corresponding subspace. This restricts reference operator  $\mathfrak{S}^x = |s_i^x\rangle s_i^x\langle s_i^x|$  to operator  $\mathfrak{S}^x = |a_j^x\rangle a_j^x\langle a_j^x|$ . The corresponding closed subspace acts as a sliding window within a larger subspace that covers all progression values, including the history of the sliding window. The sliding window covers the recurrent regeneration of the set  $\{a_i^x\}$ . During this period the statistical properties of the set stabilize.

## 8.2 The mapper

The mapper  $\wp^x$  maps coherent swarms  $\{a_i^x\}$  onto the continuum  $\mathfrak C$  defined by function  $\mathfrak C(q)$ .

The action of the mapper can be split into four steps.

The three first steps form a map from a subspace of the eigenspace of  $\mathfrak{S}^x$  to the corresponding eigenspace of  $\mathfrak{R}^{\textcircled{0}}$ .

The first step converts eigenspace  $\sigma^x$  into  $\sigma^{\textcircled{0}}$ . It only switches the symmetry flavor of the swarm operator  $\sigma^x$ .

The second step maps  $\sigma^{\textcircled{0}}$  onto  $\mathcal{R}^{\textcircled{0}}$ .

The mapper  $\wp^x$  is affected by the movements of the symmetry related charges that are initiated by the symmetry related field  $\wp$ . It means that the symmetry centers on which the coherent location swarms reside are *relocated* due to the effects of the symmetry related field on the locations of the symmetry related charges. The symmetry related charges are located at the geometric centers of the symmetry centers. They are point-like objects. The symmetry related field is constituted from the contributions that are generated by the individual symmetry related charges.

The symmetry related field  $\varphi$  uses  $\Re^{\textcircled{0}}$  as its parameter space.

The third step embeds  $\mathfrak S$  into  $\mathcal H$  by mapping  $\mathcal R^{\textcircled{0}}$  to  $\mathfrak R^{\textcircled{0}}$ . It is a map between quaternions with rational valued components and a continuum consisting of quaternions that have real valued components. The discrete set and the continuum have the same symmetry flavor, which is the reference symmetry flavor.

The fourth step is performed completely inside  $\mathcal{H}$  by operator  $\mathfrak{C}$ .

The symmetry flavor switch occurs in  $\mathfrak{H}$  and the deformation of the continuum by the embedding process occurs in  $\mathcal{H}$ .

Apart from the conversion of the symmetry flavor the mapper  $\wp^x$  equals the map to the embedding continuum. Thus

#### 8.3 Coherence

Closed subspaces of a separable Hilbert space are characterized by a countable set of eigenvalues of a normal operator that maps this subspace on itself.

Due to the four dimensions of quaternions, quaternionic number systems exist in 16 versions that only differ in their discrete symmetry set. For example right handed quaternions exist and left handed quaternions exist.

Dedicated mechanisms ensure the coherence of the set of selected eigenvalues. For each coherent set  $\{a_i^x\}$  the responsible mechanism takes the eigenvalues from the eigenspace of a symmetry center reference operator  $\mathfrak{S}^x$ .

A *coherent set* of selected discrete quaternionic eigenvalues is defined by two main criteria:

- 1. All members of the set  $\{a_i^x\}$  are taken from the same symmetry center.
  - a. All members of the set belong to the same symmetry flavor.
  - b. All members of the set have the same spin value.
  - c. The selected set is well-ordered.
- 2. The set can be described by a continuous density distribution.

An *ordered coherent set* is ordered with respect to the real parts of its members. In a *well-ordered coherent set* all members have different real parts.

The second requirement involves a  $\operatorname{\textit{map}} \wp^x(\{a_i^x\})$  onto a continuum that  $\operatorname{\textit{embeds}}$  the elements  $\{a_i^x\}$  of the coherent set. The continuum is defined by the  $\operatorname{\textit{quaternionic function}} \mathfrak{C}(q^{\textcircled{0}})$ , which has a flat parameter space that is spanned by a quaternionic number system  $\{q^{\textcircled{0}}\}$ . The real valued continuous location density distribution  $\rho_0(q^{\textcircled{0}})$  describes the density distribution of set  $\{a_i^x\}$  within set  $\{q_i^x\}$ .

A well-ordered coherent set contains a well-defined hopping path. Also the hops form a discrete distribution. The landing locations form a well ordered swarm and the hops are also ordered. However, the subsequent hops have quite stochastic directions and sizes. Still the continuous location density distribution  $\rho_0(q^{\textcircled{0}})$  that describes the set of locations also characterizes the density distribution of the hops. Both are functions of the progression that is stored in the real parts of the eigenvalues.

The hops are eigenvalues of a hop operator. The hop operator and the landing location operator share the corresponding eigenvectors.

It is possible to define an imaginary function  $\rho(q^{\textcircled{0}})$  that defines the *average local displacement*. Together with the location density distribution  $\rho_0(q^{\textcircled{0}})$  it forms a quaternionic function:

$$\rho(q^{\textcircled{0}}) = \rho_0(q^{\textcircled{0}}) + \rho(q^{\textcircled{0}}).$$

We will call this function a *density function*. The well-ordered coherent set  $\{a_j^x\}$ , which can be described by a dynamic continuous density distribution  $\rho(q^{\textcircled{0}})$  may also have a *Fourier transform*  $\tilde{\rho}(p)$ . In that case we call the set a *coherent swarm*. The coherent swarm owns a *displacement generator*. This means that at first approximation the swarm  $\{a_j^x\}$  *moves as one unit.* Having a Fourier transform is a higher level coherence requirement.

Defined in this way, the density function has lost its relation with the symmetry flavor of the discrete set  $\{a_j^x\}$ . However, it is possible to restore that relation by defining:

$$\rho^{x}(q^{\textcircled{0}}) = \rho_{0}(q^{\textcircled{0}}) + \boldsymbol{\rho}^{x}(q^{\textcircled{0}})$$

The directions of the hops are stochastically distributed. This would mean that  $\rho^{x}(q^{\textcircled{0}}) = \mathbf{0}$ . However, the embedding causes an extra curvature of the continuum. This means that the curvature of the embedding continuum  $\mathfrak{C}$  may change and that a corresponding flow is generated in this continuum. This produces a relative flow of the map of density distribution  $\rho^{x}$  with respect to  $\mathfrak{C}$ .

## 8.4 Embedding set elements

Embedding a single element  $a_j^x$  of the subset  $\{a_j^x\}$  of the eigenspace of  $\sigma^x$  in continuum  $\mathfrak C$  involves first the conversion to the reference symmetry flavor. Next this element is mapped from the eigenspace of  $\mathfrak R^{\textcircled{0}}$  in  $\mathfrak S$  into to the eigenspace of  $\mathfrak R^{\textcircled{0}}$  in  $\mathcal H$ . The symmetry related fields may cause a relocation of the center of symmetry. Finally this discrete quaternion is embedded as a discrete artefact in continuum  $\mathfrak C$ .

Locally the curved continuum  $\mathfrak C$  is represented by  $\psi$ , which usually is nearly flat. In that case, for  $\psi$  we can use the quaternionic nabla  $\nabla$ .

$$\nabla = \left\{ \frac{\partial}{\partial \tau}, \frac{\partial}{\partial x}, \frac{\partial}{\partial y}, \frac{\partial}{\partial z} \right\} \tag{1}$$

 $\psi$  is considered to cover the image of the local symmetry center. Thus, it covers the images of all elements of  $\{a_i^x\}$ . This makes  $\psi$  a normalizable function.

The duration of the embedding is very short and is quickly released. Current mathematics lacks a proper description of the full embedding process, but it already contains equations that properly describe the situation before, after and during the embedding.

What happens can be described by the non-homogeneous wave equation.

$$\nabla \nabla^* \psi = \nabla_0 \nabla_0 \psi + \langle \nabla, \nabla \rangle \psi = \rho_i \tag{2}$$

Before and after the embedding  $\rho_j$  equals zero. In this condition any solution of the homogeneous wave equation will proceed as it did before.

During the embedding  $\rho_j$  represents the embedded discrete quaternion. The embedding results in the emission of a spherical wave front, which is a solution of the homogeneous wave equation. The non-homogeneous wave equation may be limited by special conditions:

$$\nabla_0 \nabla_0 \psi = -\lambda^2 \psi \tag{3}$$

This reduces the non-homogeneous wave equation to a screened Poisson equation:

$$\langle \nabla, \nabla \rangle \psi - \lambda^2 \psi = \rho_i \tag{4}$$

The 3D solution of this equation is determined by the screened Green's function G(r).

Green functions represent solutions for point sources.

$$G(r) = \frac{\exp(-\lambda r)}{r} \tag{5}$$

$$\psi = \iiint G(\mathbf{r} - \mathbf{r}') \, \rho(\mathbf{r}') \, d^3 \mathbf{r}' \tag{6}$$

The continuum is touched and as a reaction it gets curved. The embedded particle will vanish, but traces in the continuum stay and represent the curvature. However, also these traces fade away.

Solutions of the wave equation can be found via the continuity equations:

$$\nabla \psi = \phi \; ; \; \nabla^* \phi = \rho_i \tag{7}$$

And

$$\nabla^* \psi = \zeta \; ; \nabla \zeta = \rho_j \tag{8}$$

Solutions of the homogeneous wave equation that cover an odd number of dimensions are known to represent wave fronts or combinations of wave fronts. These wave fronts proceed with fixed speed c. However, due to their diminishing amplitude, the spherical wave fronts fade away.

Embedding a single element of  $\{a_j^x\}$  may cause the emission of a single spherical wave front. The amplitude of spherical wave fronts diminishes as 1/r with distance r from the source. This is also the form of the Green's function of the Poisson equation for the three dimensional isotropic case. This fact forms the origin of the curvature of the embedding continuum  $\psi$ .

Embedding a single hop may cause the emission of a single one-dimensional wave front. The amplitude of one-dimensional wave fronts keeps constant. The direction of the one dimensional wave front relates to the direction of the hop. This phenomenon may represent quanta that leave or enter the object that is represented by the swarm  $\{a_j^x\}$ .

## 8.5 Embedding the full set

If the full set is considered, then this means that the view integrates over the full cycle of progression steps that represent the generation of the swarm  $\{a_i^x\}$ .

If embedding of the full set  $\{a_j^x\}$  is considered, then  $\rho$  represents the density distribution of the full set. In that case the continuity equations:  $\nabla \zeta = \rho$  and  $\nabla^* \phi = \rho$  determine what happens to the embedding continuum  $\psi$ , which locally represents  $\mathfrak C$ . As already indicated, due to the extra curvature the map of  $\rho$  may flow relative to  $\psi$ . The set  $\{a_j^x\}$  is well-ordered. It means that each of its elements only exists during a small interval. Before that interval the element did not exist. It is **generated** by a

stochastic mechanism. After the embedding this element of  $\{a_j^x\}$  vanishes into history. Only its value is stored in an eigenvalue of operator  $\sigma^x = |a_j^x\rangle a_j^x\langle a_j^x|$  that maps the subspace spanned by  $\{|a_j^x\rangle\}$  onto itself. The operator  $\sigma^x$  and the corresponding subspace have a dynamic definition. That definition covers a certain period, which represents a sliding progression window.

In the embedding continuum  $\mathfrak{C}$ , the traces of what happened are the emitted vibrations and wave fronts that independent of the progression window keep proceeding. The spherical wave fronts do not vanish, but they fade away. With them the deformation also fades away. However, the recurrent embedding process keeps this deformation alive in a dynamical fashion. It drags the deformation with the subspace that represents the corresponding module.

The averaged Green's functions now indicate the averaged effects of the recurrent embedding on the deformation of  $\psi$ . The result is that the corresponding potential no longer represents a singularity.

## 8.6 Subspace dimension

In  $\mathfrak H$  the dimension of the subspace that represents the set  $\{a_j^x\}$  has a clear significance. In order to comprehend what this dimension and the spread of the set do to the function  $\psi$  we use the Green's function. The Green's function represents the influence of the embedding of a single point-like artifact into  $\psi$ . That artifact can be a landing point or a hop. If we do this for the three dimensional case, then the shape of the Green's function is  $g_j=1/r$ .

We replace  $\rho_j$  by  $\rho/N$ , multiply by the Green's function  $g_j$  and integrate over the space covered by  $\psi$ . Here N represents the number of elements in the set.  $\rho_j$  represents the effect of the single element  $a_j^x$ . For example, in case of an isotropic Gaussian distribution  $\rho/N$  the contributions to the integral will equal  $\mathfrak{G}(r) = \mathrm{ERF}(r)/r$ . In total N of those contributions [7] will be added. N  $\mathfrak{G}(r)$  represents the gravitation potential.

This indicates that N directly relates to mass, which determines the strength of deformation of  $\psi$ .

If 
$$\|\rho\| = N$$
, then  $\nabla^* \phi = \rho$  means  $\|\nabla^* \phi\| = N$ .

This is a version of the coupling equation, which holds for all quaternionic normalizable functions  $\phi$  and  $\rho$ , where  $\phi$  is differentiable. If there are N landing locations, then there are also N hops.

# 9 Attaching characteristics to a module

#### 9.1 Module subspace

We take one closed subspace as an example.

In free translation, the spectral theorem for normal operators that reside in a separable Hilbert space states: "If a normal operator maps a closed subspace onto itself, then the subspace is spanned by an orthonormal base consisting of eigenvectors of the operator."

The corresponding eigenvalues characterize this closed subspace.

The normal operator  $\sigma^x = |a_i^x\rangle a_i^x\langle a_i^x|$  that maps the closed subspace onto itself may correspond to a  $\textit{companion operator} \ |\wp^x(a_i^x)\rangle \wp^x(a_i^x)\langle \wp^x(a_i^x)|$  that resides in the non-separable companion of the Hilbert space. The target of the mapper  $\wp^x$  is a curved continuum that is characterized by the reference symmetry flavor. The superscript  $\ ^x$  indicates the symmetry flavor of the set  $\{a_i^x\}$  of eigenvalues of operator  $\sigma^x$ . This symmetry flavor corresponds to the symmetry flavor of the symmetry center from which the elements  $\{a_i^x\}$  are taken.

The Hilbert spaces are structured storage places and in that way they can describe things. They possess no means that enable them to control what happens. That is the task of management mechanisms. However, the mechanism is restricted by the properties of the Hilbert spaces.

Here we take the position that the eigenvalues of operator  $\sigma^x = |a_i^x\rangle a_i^x\langle a_i^x|$  are generated by a mechanism that implements a stochastic process. This process does not reside in the Hilbert spaces, but part of its behavior can be **described** by a series of operators. Some of these operators reside in the separable Hilbert space  $\mathfrak{S}$ . Other participating operators reside in the non-separable Hilbert space  $\mathcal{H}$ .

 $\{a_i^x\}$  forms a well-ordered coherent set. All elements belong to different progression values. They belong to the same symmetry flavor and with respect to the subset of the quaternionic number system  $\{s^x\}$  inside the image of the symmetry center they own a continuous density distribution  $\rho_0(s^x)$ .

The stochastic process can be considered as a combination of a stochastic selector, such as a Poisson process and a binomial process, which is implemented by a 3D spread function. The binomial process locally attenuates the Poisson process. The corresponding **stochastic spread function** S produces a distribution of discrete locations that can be described by a density distribution  $\rho(S^x)$ .

The involved operators and mechanisms are:

- In the separable Hilbert space a well-ordered *reference operator*  $\mathcal{R}^{\textcircled{0}} = \left| q_i^{\textcircled{0}} \right\rangle q_i^{\textcircled{0}} \left\langle q_i^{\textcircled{0}} \right|$  provides the parameter space of many of the involved functions. The set of eigenvalues  $\left\{ q_i^{\textcircled{0}} \right\}$  of this operator represent all rational members of a quaternionic number system  $\left\{ q^{\textcircled{0}} \right\}$  that features a symmetry flavor, which is indicated with superscript  $\overset{\textcircled{0}}{}$ .
- A symmetry center that is defined by operator  $\mathfrak{S}^x$  floats on the eigen space of reference operator  $\mathfrak{R}^{\textcircled{0}}$ . It features a symmetry flavor, which is indicated with superscript  $^x$ .
- In the non-separable Hilbert space a *reference operator*  $\mathfrak{R}^{\textcircled{0}} = |q^{\textcircled{0}}\rangle q^{\textcircled{0}}\langle q^{\textcircled{0}}|$  provides the parameter space of many of the involved functions. The set of eigenvalues  $\{q^{\textcircled{0}}\}$  of this operator represent all members of a quaternionic number system  $\{q^{\textcircled{0}}\}$  that features a symmetry flavor, which is indicated with index  $^{\textcircled{0}}$ .
- The *density operator*  $\rho = |a_j^x\rangle \rho(a_j^x)\langle a_j^x|$ , resides in separable Hilbert space  $\mathfrak S$  and represents the density  $\rho(a_i^x)$  of the discrete distribution  $\{a_j^x\}$  that is generated by the stochastic spread function  $\mathcal S$  during a period of progression that covers the progression values of the set  $\{a_i^x\}$ .
- The **stochastic selection mechanism** selects parameter values  $a_j^x$  from the symmetry center according to the density operator  $|a_j^x\rangle\rho(a_j^x)\langle a_j^x|$  that represents the density  $\rho(q_i^x)$  of the discrete distribution  $\{a_j^x\}$  within the set  $\{q_i^x\}$  that is generated by the stochastic spread function  $\mathcal{S}$ .
- The eigenvectors  $\{|a_j^x\rangle\}$  that belong to the eigenvalues  $\{a_j^x\}$  of operator  $\sigma^x = |a_j^x\rangle a_j^x\langle a_j^x|$  span the considered closed subspace and characterize the module that is represented by this subspace.
- Due to the action of the symmetry related fields, the mapper  $\wp^x$  reallocates the symmetry center on which the location swarm  $\{a_i^x\}$  resides.
- The *target space operator*  $|q^{\textcircled{0}}\rangle \mathfrak{C}(q^{\textcircled{0}})\langle q^{\textcircled{0}}|$  resides in the non-separable Hilbert space  $\mathcal{H}$  and is implemented by a continuous mapping function  $\mathfrak{C}(q^{\textcircled{0}})$ .

• The *density operator*  $|q^x\rangle \wp^x \big((\rho(q^x))\big)\langle q^x|$  resides in the non-separable Hilbert space  $\mathcal H$  and represents the density  $\wp^x ((\rho(q^x)))$  of the discrete distribution  $\{\wp^x (a_j^x)\}$  that is generated by the stochastic spread function  $\mathcal S$  via the convolution  $\mathcal P=\wp\circ\mathcal S$  of the map  $\wp$  and the spread function  $\mathcal S$ .

Thus the selection mechanism and the combination of the operators that reside in the separable Hilbert space produce a sequence of eigenvalues  $\{a_j^x\}$  of operator  $\sigma^x = |a_i^x\rangle a_i^x\langle a_i^x|$  that map onto the closed target set in the continuum that is formed by the density operator  $|q^x\rangle \mathscr{D}^x ((\rho(q^x)))\langle q^x|$  that represents the convolution  $\mathcal{P} = \mathscr{D}^x \circ \mathcal{S}$ .

 $\{a_i^x\}$  is a coherent subset of  $\{s_i^x\}$ , which form the eigenvalues of  $\mathfrak{S}^x = |s_i^x\rangle s_i^x\langle s_i^x|$ .

 ${\mathfrak C}$  represents the continuum eigenspace of the target space operator  $|q^{\scriptsize\textcircled{\scriptsize0}}\rangle{\mathfrak C}(q^{\scriptsize\textcircled{\scriptsize0}})\langle q^{\scriptsize\textcircled{\scriptsize0}}|.$ 

Since  $\mathcal{P}(q)$  is a continuous function,  $\{\mathcal{P}(a_j^x)\}$  is a discrete coherent subset of the continuous target space  $\{\mathfrak{C}(q^{\textcircled{0}})\}$ .

The target subset  $\{\mathcal{P}(a_j^x)\}$  represents the freedom that is left by the embedding of the separable Hilbert space into the non-separable Hilbert space. This imaging process is described by the convolution:

$$\mathcal{P} = \wp^{\chi} \circ \mathcal{S}_{i} \tag{1}$$

 $S_i$  is a stochastic spatial spread function and varies with each subsequent progression step.

The mapper  $\wp^x$  produces an exact map that is influenced by the symmetry related charges.

The exact target location  $\mathcal{P}(a_j^x)$  is not known beforehand, but after selection of the source eigenvalue  $a_j^x$  the image  $\mathcal{D}^x(a_j^x)$  is exactly known and is stored in the eigenspaces of the respective operators. With other words history is no longer uncertain and is accurately stored in the separable Hilbert space and in its companion Gelfand triple.

Averaged over all selections,  $\mathcal{P}$  produces a blurred image.

The average  $\mathbf{a}^x$  of the imaginary parts of all  $\{a_j^x\}$  is the center location of the set. The combination of all involved operators and the selection mechanism produces a blurred image of  $\mathbf{a}^x$ .

The blur only concerns the imaginary part of the quaternion(s).

## 9.2 History, presence and future

In the orthomodular base model, the eigenvalues of the reference operators are not touched by management mechanisms or by the embedding process.

**Presence** is marked by a progression value that occurs in the real part of quaternionic eigenvalues of the category of well-ordered normal operators. History is marked by lower real parts of these quaternionic eigenvalues. **Progression sensitive operators** are members of the category of well-ordered normal operators and are characterized by the fact that they have known and fixed eigenvalues when the real part of the eigenvalue is lower than the present progression value. At the

same time the current eigenvalues of these operators are influenced by the controlling mechanisms. *Future* eigenvalues of these operators are considered to be unknown.

In the orthomodular base model *presence, history and future are artificial concepts*. History is defined with respect to the current real value of the eigenvalues of the reference operators, which belong to the category of well-ordered normal operators.

The eigenspaces of *progression sensitive operators* exactly describe the history. The history is fixed. Thus also the historic eigenvalues are not touched by management mechanisms or by the embedding process. However, these operators do not yet describe the *future*. The future is constructed by the management mechanisms and the embedding process. This means that these mechanisms depend on the progression parameter. The mechanisms only affect *the current eigenvalues*. These eigenvalues describe the presence.

**Progression sensitive operators** are related to functions that use a flat parameter space which is defined using the reference operators  $\mathcal{R}^{\textcircled{0}}$  and  $\mathfrak{R}^{\textcircled{0}}$  or indirectly by using reference operator  $\mathfrak{S}^x$ .

The subspace that represents a module covers a sliding part of the last history. The dimension N of the subspace determines the number of covered progression instances. Inside the subspace progression rules the cyclic regeneration process. The subspace covers one cycle of that regeneration process. This period is governed by a controlling mechanism. N is smaller than the product of the number of steps inside the regeneration cycle and the (fixed) dimension of the subspaces that represent the symmetry centers.

The progression window covers a recycling period in which the statistical properties of the set  $\left\{a_j^x\right\}_N$  stabilize. This period is a property of the stochastic generation mechanism. The stochastic generation mechanisms exist in a series of types that each have their own characteristics.

## 9.3 Map of well-ordered coherent set

Since the source eigenvalues  $\{a_j^x\}$  are all quaternions, they can be ordered with respect to their real value. All source eigenvalues have different real parts. That real value contains the sequence number. The set of source eigenvalues forms a **well-ordered coherent set**. As a consequence, the image of the map of the source eigenvalues onto the continuum eigenspace can be described by a dynamic continuous location density distribution in which the sequence number acts as the progression parameter. This also means that  $\{a_j^x\}$  describes a **hopping path**.

#### 9.4 Coherent swarm

The well-ordered coherent set  $\{a_j^x\}$ , which can be described by a dynamic continuous location density distribution  $\rho(q^x)$  may also have a Fourier transform. In that case we call the set a **coherent swarm**. The coherent swarm owns a displacement generator. This means that at first approximation the swarm  $\{a_j^x\}$  **moves as one unit**. Having a Fourier transform is a higher level coherence requirement.

Having a Fourier transform means that the swarm can be represented by a wave package. On movement, wave packages tend to disperse. Since the dynamic continuous location density distribution only describes the swarm, it is continuously regenerated. As a consequence, movement does not disperse the swarm's wave package. Thus, due to recurrent regeneration, no danger of dispersion exists.

On the other hand the representation by a wave package indicates that the swarm  $\{a_j^x\}$  may take the form of an interference pattern. That interference pattern is still a location swarm. It is not constructed by interfering waves!

#### 9.5 The coherent map

Thus, in the **special case** that a companion operator  $|\wp^x(a_i^x)\rangle\wp^x(a_i^x)\langle\wp^x(a_i^x)|$  of the normal operator  $o^x = |a_i^x\rangle a_i^x\langle a_i^x|$  that maps the subspace onto itself exists and the source eigenvalues  $\{a_i^x\}$  form a well ordered coherent set, then the embedding of the module can be described by a progression dependent continuous mapping function  $\wp$ , which produces a blurred image  $\mathcal{P}(a)$  of the average of the source eigenvalues.  $\wp$  uses a flat parameter space that is spanned by a quaternionic number system. This **mapper** includes the actions of the symmetry related fields. The coherent set of source eigenvalues can be considered to be generated by a mechanism that can be characterized by a source location spread function  $\mathcal{S}$ . This function has fixed statistical characteristics, uses quaternions as its target values and progression as its parameter value. The progression parameter is taken from the parameter space of  $\wp$ . Now the blurred image  $\mathcal{P}$  is the convolution of the mapping function  $\wp$  and the source location spread function  $\wp$ .

$$\mathcal{P} = \wp \circ \mathcal{S} \tag{1}$$

The coherent set of source eigenvalues can be described by a discrete source location density distribution  $\{a_i^x\}$ . If these eigenvalues are generated in a sequence, then for each member of this sequence the represented object can be considered to occupy a single source location. In this way the object can be considered to hop between the elements of the coherent swarm of eigenvalues. Each landing location corresponds with a hop. The sequence number can act as the progression parameter. The progression parameter is stored in the real part of the landing location eigenvalue.

We will call this special case "the coherent map".

#### 9.6 Stochastic generation

A Poisson process or equivalent stochastic generator may produce germs that are used by the spread function.

The spread function produces the locations. The combination of the sequence number and location is stored in the eigenvalue. The spread function is spherical symmetric and is best treated in spherical coordinates. The location is specified in the independent variables radius r, polar angle  $\varphi$  and azimuth  $\theta$ . The order of these specifications may vary between mechanism types. This order and the direction in which the angles run influence the hopping path.

The generation process takes place in the realm of the separable Hilbert space. The interpretation of the sequence number as progression value may occur as an aftermath. During swarm generation, the notion of speed is meaningless.

The embedding process occurs in the realm of the Gelfand triple. With respect to hopping nothing moves in the embedding continuum. This means that hopping speed is irrelevant. However, the embedding process generates deformations and or vibrations of the embedding continuum. These movements are independent of the hop size. They may depend on hop direction.

## 9.7 Generation cycle

The generation by the stochastic spatial spread function  $\mathcal{S}$  is done before the map  $\mathcal{D}$ . This means that it occurs in the realm of the separable Hilbert space and this generation process is not (yet) affected by the embedding in the non-separable Hilbert space.

The stochastic generation process determines the short term cyclic part of the dynamical behavior of the object. The corresponding cycle period lasts until the spatial statistical characteristics of the generation result stabilize. Thus, the stochastic generation process is characterized by spatial statistical characteristics that are obtained after averaging over complete cycles of the generation process. These characteristics are the statistical characteristics of the coherent swarm.

The collection  $\{\mathcal{P}(a_i^x)\}$  taken over the full generation cycle represents a spatial map of the cyclic dynamic behavior of the object.

## 9.8 Model wide progression steps and cycles

Each closed subspace that represents a coherent swarm is governed by a mechanism that ensures dynamic and spatial coherence. In fact many different types of such mechanisms exist. They correspond to elementary particle types. If these modules combine into composites, then the generation cycles must synchronize. This asks for a model wide progression step that is much shorter than any swarm generation cycle. A RTOS-like management mechanism must schedule the generation of composites from completed modules.

#### 9.9 Swarm behavior

The coherent swarm moves as one unit. This means that the represented object features two kinds of movement. The first kind stays internal to the swarm. During the corresponding generation process, the hopping speed has no significance. The second kind concerns the swarm as a whole. The speed of the swarm makes physical sense.

Inside the swarm, the represented object hops from swarm element to swarm element. The hopping path is folded and if the swarm is at rest, then the hopping path is closed. Adding extra hops causes movement of the swarm. Adding a closed string of hops in a cyclic fashion causes an oscillation of the swarm. From observations it follows that in composites, such as atoms only certain oscillation modes are tolerated. Adding an arbitrary open string of hops may open the hopping path. In that case the sum of all hops is no longer zero. As a consequence the swarm will move. This motion gets its origin in the separable Hilbert space. And is mapped onto the continuum. This movement is recognizable relative to the parameter space.

A dynamic local change of the mapping function  $\wp$  may move the swarm relative to other swarms. Such changes may occur when discrete objects deform the embedding continuum. Or if the symmetry related field relocates the local symmetry center. This kind of movement gets its origin in the non-separable Hilbert space. Relative to the parameter space, only the effect of the relocation is recognizable.

#### 9.9.1 Partial creation and annihilation

Removing a string of hops from the hopping path can be interpreted as a partial annihilation occurrence. Thus, part of the object is temporary converted into an information messenger, which travels with optimal speed away from its source. Complete annihilation does not occur this way. Complete annihilation involves annihilation of the symmetry center.

Adding a string of hops to the hopping path can be interpreted as a partial generation occurrence. Thus, an information messenger is temporary converted into a new part of the object. Complete creation does not occur this way. Complete creation involves creation of the symmetry center.

#### 9.10 Swarm characteristics

The swarm has a central location, which in separable Hilbert space is defined as the average  $\boldsymbol{a}$  of the imaginary parts of the coherent set of source eigenvalues  $\{a_i^x\}$ . It is the center of the local symmetry center. In the non-separable Hilbert space it is defined by the image  $\wp(\boldsymbol{a})$ . This target value corresponds to an object source location  $\boldsymbol{a}$  in the flat parameter space of  $\wp$ . The source location may move as a function of progression.

In the continuum the observed image of the swarm cannot move faster than the speed with which information can be transported.

The speed of transfer of information is set by the speed of information carriers. These information carriers are one-dimensional wave fronts. The quaternionic wave equation describes the way in which these wave fronts proceed.

The statistical characteristics of the swarm and the symmetry flavor of the swarm are sources for the properties that characterize the types of the objects that are represented by a coherent swarm.

#### 9.11 Swarm diversity

The mechanism that generates the swarm determines the characteristics of the swarm. Apart from the number of elements of the swarm, the properties of the swarm appear to depend on its symmetry flavor. The symmetry flavor and the spin of the swarm are mainly set by the symmetry center on which the swarm resides.

Due to the four dimensions of quaternions will quaternionic number systems, coherent swarms, quaternionic continuums and continuous quaternionic functions exist In 16 versions that only differ in their symmetry flavor. Symmetry centers occupy three dimensions and exist in eight symmetry flavors.

Here we use the diversity that is represented by the standard model of contemporary physics as reference for naming elementary object types.

Elementary particle types have different masses. In the orthomodular base model this means that the corresponding closed subspaces have different dimensions and that correspondingly the swarms have different numbers of elements. It takes a type dependent number of progression steps for regenerating the corresponding swarm.


#### 9.11.1 Fermions

Embedding couples coherent swarms that possess symmetry flavor  $\sigma^x$  to an embedding continuum that has symmetry flavor  $\psi^{\textcircled{0}}$ . If this symmetry flavor of the embedding continuum is fixed, then varying the symmetry flavor of the coherent swarm creates sixteen different elementary object types. Half of these types concern anti-particles. Again half of these sub-types concern left-handed quaternions and the other half are right-handed. Isotropic types represent another way of categorization. Anisotropic types occur in three versions that are deviated by the dimension in which the anisotropy occurs.

The difference in the symmetry flavors between the members of the pair  $\{\sigma^x, \psi^y\}$  can be related to the electric charge, the color charge and the spin of the corresponding elementary particle. The electric charge, the color charge and the spin are determined by the properties of the local symmetry center and the symmetry flavor of the embedding continuum.

Fermions are known to have half integer spin. In contemporary physics, their "color" structure becomes noticeable when composites are formed.

- Symmetry flavors are marked by special indices, for example  $o^{\textcircled{4}}$
- They are also marked by colors  $N, R, G, B, \overline{B}, \overline{G}, \overline{R}, \overline{N}$
- Half of them is right handed, **R**
- The other half is left handed, L
- $\sigma^{\text{(0)}}$  is the reference symmetry flavor
- The colored rectangles reflect the directions of the axes



The value of symmetry related charge relates to the number of dimensions in which symmetry flavors differ. The sign of the symmetry related charge relates to the direction in which the difference occurs. It also relates to the difference in handedness of the involved quaternions.

Color charge appears to relate to the index of the dimension in which the difference occurs. Isotropic differences correspond to "neutral" colors.

Quarks have "partial" symmetry related charge. Up-quarks have symmetry related charge + %e. Down-quarks have symmetry related charge - % e.

#### 9.11.2 Massive Bosons

Fermions and massive bosons appear to contribute to a common gravitation potential. This means that bosons embed in the same embedding field as fermions do. Massive bosons couple to an embedding continuum in a similar way as fermions do. Boson swarms feature color-neutral symmetry flavors. Bosons are known to feature integer spin.

This can be explained when the symmetry centers of fermions are generated in an azimuthal angle first and a polar angle second way, while the symmetry centers of bosons are generated in an polar angle first and an azimuthal angle second fashion. The polar angle takes  $2\pi$  radians and the azimuthal angle takes  $\pi$  radians.

Massive bosons are observable as  $W_-$ ,  $W_+$  and Z particles.  $W_+$  is the antiparticle of  $W_-$ . Until now, there is no indication of the existence of quark-like bosons. At least their "color" structure cannot be observed.

#### 9.11.3 Spin axis

Fermion swarms and boson swarms contain a hopping path that can be walked into two directions. That hopping path may implement spin.

If the swarm is at rest (does not move), then the hopping path is closed. Relative to its symmetry center the swarm does not move, but it might oscillate.

For bosons the spin axis may be coupled to the polar axis. The polar angle runs from 0 through  $2\pi$ . For fermions the spin axis may be coupled to the azimuth axis. The azimuthal angle runs from 0 through  $\pi$ .

Nothing is said yet about the fact and the corresponding influence that the number of hops can be even or odd. And nothing is said yet about whether the opening hop and the closing hop are coupled in a symmetric or asymmetric sense.

#### 9.12 Mass and energy

#### 9.12.1 Having mass

Having mass can be interpreted as the capability to deform the continuum that embeds the concerned object. More mass corresponds to more deformation.

The dimension of the closed subspace, which represents a discrete object has a physical significance. Any eigenvector that contributes to spanning the closed subspace increases the dimension of the subspace. If all elements of the swarm contribute separately to the deformation of the embedding continuum, then the total deformation is proportional to the dimension of the subspace. In that case, this dimension relates to the mass of the object that corresponds to the swarm. If extra hops are added that cause movements or oscillations, then this adds to the mass in the form of kinetic energy. The extra hops may enter or leave in strings. Inside the swarm the hops that cause oscillation are stored as closed strings. Outside of the swarm the strings are open and appear as information messengers.

The fact that fermions and massive bosons contribute to a common gravitation potential means that they deform the same embedding continuum.

#### 9.12.2 Information messengers

Information messengers represent open strings of hops. At the same time they are solutions of the homogeneous wave equation. This means that they can be viewed as strings of one dimensional wave fronts. One dimensional wave fronts do not diminish their amplitude as function of the

distance to their emission point. In an otherwise flat continuum the one dimensional wave fronts and thus the information messengers proceed with the speed of information transfer. The energy carried by information messengers is proportional to the number of one-dimensional wave fronts that they contain. If the duration of emission, absorption and passage is fixed, then the apparent frequency of information messengers is proportional to their energy.

In contemporary physics the information messengers are known as *photons*. From experiments we know that the energy of photons is proportional to their frequency. Thus if photons are information messengers then this suggests that at least locally, the emission, the absorption and the passage of information messengers takes a fixed number of progression cycles.

#### 9.12.3 Mass energy equivalence

Creation and annihilation of elementary particles shows the equivalence of mass and energy.

#### 9.12.3.1 Suggested creation process

Creation of elementary particles starts with the combination of two photons that came from opposite directions into an intermediate object. The intermediate object is a very short lived massive object that consists of as many paired elements as wave fronts are contained in the constituting photons. The wave fronts will convert into hops. The long chain of paired hops will then rip apart into two folded hopping strings that each form a coherent location swarm. Next the two swarms will split and move in opposite directions. At some instant in this procedure two symmetry centers are generated that will carry the generated particles.

#### 9.12.3.2 Suggested annihilation process

Annihilation of elementary particles starts with the combination of an elementary particle and its anti-particle that come from opposite directions into an intermediate object. The intermediate object is a very short lived massive object that consists of as many paired elements as elements are contained in the constituting coherent location swarms. As part of the procedure the corresponding symmetry centers are annihilated. The hops will convert into wave fronts. The long chain of paired wave fronts will then rip apart into two separate chains of wave fronts. Next these photons leave in opposite directions.

## 9.13 Relation to the wave function

The concept of wave function is used by contemporary physics in order to represent the state of a quantum physical object. The wave function is a complex amplitude probability distribution. Its squared modulus is a normalized density distribution of locations where the owner of the wave function can be detected. The value of this continuous distribution equals the probability of finding the owner at the location that is defined by the value of the parameter of the distribution.

If the detection is actually performed, then the object will be converted into something else. By the adherents of the Copenhagen interpretation, this fact is known as "the collapse of the wave function".

The normalized density distribution of locations where the owner of the wave function can be detected corresponds to the map of a coherent swarm on a flat continuum eigenspace of the companion operator in the orthomodular base model.

Thus the concept of the coherent map of a well-ordered coherent set on a flat continuum eigenspace of the companion operator in the orthonormal base model leads directly to an equivalent of the concept of the wave function in contemporary physics. Both concepts cannot be verified by

experiments. The equivalence indicates that the suggested coherent map extension of the orthomodular base model runs in a sensible direction.

# 10 Traces of embedding

The actual embedding of a discrete eigenvalue  $a_j^x$  in the embedding continuum does not last longer than a single progression step. For each object, the embedding occurs only once at every used progression step. The source eigenvalue  $a_j^x$  was taken from the local symmetry center and is stored in the eigenspace of the location operator that resides in the separable Hilbert space. Immediately afterwards the embedding is released and is replaced by another embedding of a source eigenvalue that is taken from a slightly different location  $a_{j+1}^x$  and then mapped onto its target location in the embedding continuum. This recurrent embedding process generates the map of the well-ordered coherent set of source eigenvalues  $\{a_i^x\}$ .

In the non-separable Hilbert space the map  $\{\wp(a_j^x)\}$  affects the target subspace of the continuum eigenspace. This is done in a special way. Locally, the effect is determined by the non-homogeneous wave equation. The homogeneous wave equation and the Poisson equation are restrictions of the non-homogeneous wave equation. The homogeneous wave equation controls the situation just before and just after the actual embedding action. The Poisson equation determines the situation during the actual embedding action. The embedding results in the emission of a 3D wave front. The solution of the Poisson equation folds and thus deforms the target subspace of the embedding continuum. After release of the embedding, the 3D wave front keeps proceeding, but it will quickly diminish its amplitude as function of the distance to the emission location. The effects of the solutions of the non-homogeneous wave equation for all participating elements of the swarm combine and form an embedding potential.

In general can be said that the embedding of discrete artifacts trigger vibrations and deformations of the embedding continuum. The vibrations can be wave fronts and oscillations and are solutions of the homogeneous wave equation. These solutions are restricted by local conditions and by the configuration of the triggers. For free particles these solutions are isotropic in one, two or three dimensions. In atoms the embedding of the electrons determine the configuration of triggers that cause spherical harmonics as solutions of the homogeneous wave equation.

Electric charges appear to gather in centers of symmetry. In spherical symmetric conditions this coincides with the local center of gravitation symmetry.

## 10.1 Embedding potentials

In this model, embedding potentials form the averages over a small period of progression and over a region of space of the effects of deformations of the embedding continuum and emissions of wave fronts that occur during the embedding of particles. The deformation is described by solutions of the Poisson equation, which is a restriction of the non-homogeneous wave equation. Mathematically these potentials are described by Green's functions or by weighted averages of these Green's functions. The Green's function of a single embedding is spherical symmetric. It describes how the embedding continuum is deformed by a single embedding occurrence.

The shape of the Green's function G(r) of a single embedding corresponds with the shape of the amplitude  $A(r,\tau)$  of the spherical wave front that is emitted at the embedding instant. The wave fronts that are emitted during the embedding of the members of the location swarm are isotropic 3D wave fronts. Their spreading is controlled by the 3D version of the Huygens principle. This means that their amplitude decreases with the distance r from the source as 1/r.

The spherical wave fronts quickly fade away and their effect is smoothed by the averaging.

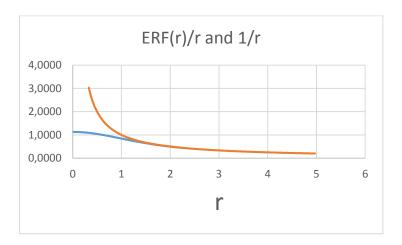
Here we consider a simplified situation. With an isotropic density distribution  $\rho_0(r)$  in the swarm the scalar potential  $\psi_0(R)$  can be estimated as:

$$\psi_0(R) = \iiint_0^R \rho_0(\mathbf{r}') G(\mathbf{r} - \mathbf{r}') d^3 \mathbf{r}'$$
(1)

R is the distance to the center of the swarm.

If the density distribution  $\rho_0(\mathbf{r})$  approaches a 3D Gaussian distribution, then this integral equals [10]:

$$\psi_0(R) = \text{ERF}(R)/R \tag{2}$$



We suppose that this distribution is a good estimate for the structure of the swarm of a free electron. It is remarkable that this potential (the blue curve) has no singularity at R=0. At the same time, already at a short distance of the center the function very closely approaches 1/R (the orange curve).

The term  $\mathrm{ERF}(R)$  indicates the influence of the spread of the embedding locations. This view can be used to determine the spatially averaged effect of the single embeddings. The set  $\left\{a_j^{x}\right\}_N$  corresponds to N instances of such spatially averaged contributions. This approach shows that curvature and thus mass is directly related to the size of the set and to dimension of the subspace that represents the module.

In contemporary physics the embedding potential  $\psi_0(R)$  is known as the gravitation potential. It describes the deformation of the embedding continuum.

## 10.1.1 Inertia

If the swarm moves with uniform speed v, then this goes together with a vector potential  $\phi$ .

$$\psi(R) = \iiint_0^R v \, \rho_0(\mathbf{r}') \, G(\mathbf{r} - \mathbf{r}') d^3 \mathbf{r}' = v \, \psi_0(R)$$
(1)

If this swarm suddenly accelerates, then this goes together with a field  $\epsilon$  that counteracts the acceleration.

$$\boldsymbol{\epsilon} = \dot{\boldsymbol{\psi}}(R) = \dot{\boldsymbol{v}}\,\psi_0(R) \tag{2}$$

## 10.2 Symmetry related potential

All elements of the coherent swarm are taken from the same symmetry center and have for that reason the same symmetry flavor. Embedded symmetry centers have their own dynamics, which is controlled by the symmetry related field. Only the elements of the coherent swarm will be embedded in the embedding continuum. The effects of symmetry flavor coupling work over the whole reach of the symmetry center and thus over the whole reach of the coherent swarm. In the embedding continuum the source of this influence is located at the target value of the mapping function  $\mathcal{P}(a)$ . The symmetry related charge at this location depends on the difference between the symmetry flavor of the coherent swarm and the symmetry flavor of the embedding continuum.

Also here the quaternionic wave equation describes what happens, but the charge stays at its center location. The governing equation is:

$$\nabla^* \nabla \varphi = \nabla_0 \nabla_0 \varphi + \langle \nabla, \nabla \rangle \varphi = \mathcal{G} \tag{1}$$

Here  $\varphi$  represents the quaternionic symmetry related potential and g represents the distribution of symmetry related charges and currents.

For the static symmetry related potential this reduces to

$$\langle \nabla, \nabla \rangle \varphi = g$$

## 10.2.1 Difference with gravitation potential

The symmetry related potential deviates in many aspects from the gravitation potential. Where every element of the swarm contributes separately to the gravitation potential, will the local symmetry related potential only depends on the symmetry flavor of the complete swarm. It is generated by the symmetry center and not by the separate elements of that center. The virtual location of the electrostatic charge coincides with the location of the center of symmetry of the swarm. For elementary particles, the strength of the symmetry related potential does not depend on the number of involved swarm elements. The charge is set by the symmetry center on which the elementary particle resides.

# 11 Composites

Closed subspaces can combine into wider subspaces. If in the disjunction no eigenvectors of the location operator are shared between the constituents, then the constituents stay independent and keep their characteristics. Still superposition coefficients may rule the relative contribution of these properties. The properties are added per property type and these sums are not affected by the superposition.

# 11.1 Closed strings

Elementary particles are represented by coherent location swarms that also implement a folded hopping path. At rest this hopping path is closed. Adding extra hops may open the hopping path. This means that the sum of all hops may no longer equal zero. As a consequence the swarm moves. If a closed string of hops is added, then on average the swarm still stays at the same location, but at the same time the swarm oscillates. Such oscillations occur inside atoms.

The added hops act for the whole swarm as displacement generators. The corresponding quaternions act as superposition coefficients.

Quaternionic superposition coefficients may act as rotators. Special rotators can switch the color charge of quarks. They do not affect color-neutral swarms.

#### 11.2 Open strings

The closed strings of superposition coefficients enter and leave the composite as open strings.

*Messengers* are open strings that relate to particular swarm oscillations. They are known as *photons*.

Messengers are also represented by strings of one-dimensional wave fronts.

Gluons are open strings that relate to swarm rotations. They can switch the color charge of quarks

Color confinement stimulates that in composites the combined color charge is neutralized.

#### 11.3 Binding

The potentials are a means to bind constituents of composites. Embedding potentials form pitches. If the particles move or oscillate the pitches become ditches.

#### 11.3.1 Orthomodular model

The orthomodular base model suggests that at every progression step in every participating elementary particle only one swarm element is influenced by the currently existing potentials.

# 11.3.2 Gravitation

In the orthomodular base model, this is obvious for the gravitation potential which describes the deformation of the embedding continuum that is caused by these constituents. All embedding events contribute separately to the deformation of the embedding continuum. The constituents produce pitches into the embedding continuum and when they oscillate these pitches transform into ditches. The strength of the gravitation potential depends on the number and the coherence of the involved swarm elements.

#### 11.3.3 Symmetry related potential

The origin of the symmetry related potential can also take a role in the binding of constituents, but this is questionable. The source of the symmetry related potential is probably located at the center of mass of the composite and is not located at the centers of mass of the constituents. If the sources of

this potential would be located on the centers of mass of the constituents, then in case of oscillating constituents, this would result in ongoing emission of electromagnetic radiation.

#### 11.3.4 Binding in Fourier space

In this paper binding between elementary modules is not yet touched. It will not be treated in detail.

If binding between modules is considered, then it is sensible to pass to Fourier space and take the Fourier transforms of the quaternionic functions that represent the location density distributions. In this way the location probability density distributions become characteristic functions and convolutions that represent mutual blurring convert in "simple" multiplications. This is the approach that is applied in quantum field dynamics. It is also the approach that is applied in Fourier optics.

For example the wave equation for the embedding continuum and the corresponding continuity equations can be transformed to Fourier space.

$$\nabla^* \nabla \psi = \nabla_0 \nabla_0 \psi + \langle \nabla, \nabla \rangle \psi = \rho \tag{1}$$

$$\phi = \nabla \psi \tag{2}$$

$$\nabla^* \phi = \rho \tag{3}$$

$$p^* p \ \tilde{\psi} = p_0 p_0 \ \tilde{\psi} + \langle \boldsymbol{p}, \boldsymbol{p} \rangle \ \tilde{\psi} = \tilde{\rho} \tag{4}$$

$$\widetilde{\phi} = p \, \widetilde{\psi} \tag{5}$$

$$p^*\tilde{\phi} = \tilde{\rho} \tag{6}$$

## 11.3.4.1 Comparing to Fourier optics

In Fourier optics the lenses play the role of boundary conditions and the Fourier transform of the Point Spread Function is used as imaging quality characteristic for the lens. It is known as the Optical Transfer Function (OTF) of the lens. Thus the Point Spread Function acts as a Green's function for the lens. The Fourier transform of the target picture equals the product of the OTF and the Fourier transform of the object distribution. The OTF depends on the angular and chromatic distribution of the participating objects. The OTF also depend on the homogeneity of the phases of the participating probability waves. The OTF of a series of subsequent imaging components equals the product of the OTF's of the separate components. This simple rule only holds for ideal conditions in which angular distributions, chromatic distributions and phase homogeneity play a negligible role.

In quantum physics the embedding continuum  $\psi$  presents the boundary conditions. Its Fourier transform  $\widetilde{\psi}$  acts as a corresponding mapping quality characteristic. The Fourier transform of the map  $\wp$  of the distribution of symmetry center locations  $\wp$  onto the embedding continuum equals the product of the mapping quality characteristic, the Fourier transform  $\widetilde{\rho}$  of the density distribution of the location swarm of the used particle and the Fourier transform of the distribution of symmetry center locations  $\widetilde{\wp}$ .

Thus here the density distribution of the location swarm together with the mapping quality of the embedding continuum are the equivalent of the Optical Transfer Function of a linear imaging device.

Using

$$\mathcal{P}^{x} = \wp^{x} \circ \mathcal{S}$$

And locally

$$\wp^{\textcircled{0}} = \mathfrak{C} = \psi$$

$$S \Rightarrow \rho$$

The mapper  $\wp$  is affected by symmetry related field  $\varphi$ . Together this gives:

$$\tilde{\mathcal{P}} = \tilde{\wp} \, \tilde{\rho} = \tilde{\varphi} \, \tilde{\psi} \, \tilde{\rho}$$

Thus  $\mathcal{P}$  can be interpreted to map  $\mathcal{G}$  onto  $\mathfrak{C}$ . The Fourier transform of the image is

$$\widetilde{\mathcal{P}}\widetilde{a} = \widetilde{\varphi}\widetilde{\psi}\widetilde{\rho}\widetilde{a}.$$

This is a significant simplification of what actually happens.

In quantum physics the diversity of the elementary particles takes the role of the chromatic distribution of participating objects in optical imaging. It is also possible to interpret the location swarm as an extra imaging component.

#### 11.4 Contemporary physics

Here we compare with results of contemporary physics.

#### 11.4.1 Atoms

For stable composites, such as atoms, an ongoing emission of electromagnetic radiation is obviously not the case. Still the behavior of atoms with respect to absorption and emission of photons indicate that the electrons oscillate in concordance with the patterns of spherical harmonics. However, this oscillation occurs in the embedding continuum and does not concern the "location" of the electron charge.

For atoms and its composites, the strength of the symmetry related potential does not depend on the number of involved swarm elements.

The shell of atoms is described by spherical harmonics that are solutions of the homogeneous wave equation. This equation describes vibrations of the embedding continuum. These vibrations are caused by (non-isotropic) recurrent embedding of the electrons. The restriction of the wave equation to the conditions that define the spherical harmonics is the Helmholtz equation.

#### 11.4.2 Hadrons

In hadrons the situation is different. There the binding is regulated by gluons. Gluons are capable of rotating quarks such that their color charge switches to another value. Gluons can join in strings. As rotators they act in pairs. Gluons do not affect isotropic swarms.

#### 11.4.3 Standard model

In the standard model of contemporary physics the symmetry related potential that governs the binding of electrons in atoms is considered to be the electromagnetic potential.

The standard model suggests the existence of other potentials that implement weak and strong forces. Gluons play a role in the strong force. Massive bosons play a role in the weak force. Introducing strong and weak forces suggests that the potentials act on the full swarm and not on the individual swarm elements.

# 12 The space-progression model

The embedding continuum  $\mathfrak C$  is defined by an almost continuous quaternionic function  $\mathfrak C(q^{\scriptsize\textcircled{@}})$ , which in the non-separable Hilbert space  $\mathcal H$  is specified by operator  $\mathfrak C=|q^{\scriptsize\textcircled{@}}\rangle\mathfrak C(q^{\scriptsize\textcircled{@}})\langle q^{\scriptsize\textcircled{@}}|$ . It has a flat parameter space that is spanned by the eigenvalues of reference operator  $\mathfrak R^{\scriptsize\textcircled{@}}=|q^{\scriptsize\textcircled{@}}\rangle q^{\scriptsize\textcircled{@}}\langle q^{\scriptsize\textcircled{@}}|$ . The continuum  $\mathfrak C$  corresponds to the map  $\mathscr D$ , which images eigenvalues of reference operator  $\mathcal R^{\scriptsize\textcircled{@}}=|q^{\scriptsize\textcircled{@}}\rangle q^{\scriptsize\textcircled{@}}_i\langle q^{\scriptsize\textcircled{@}}_i|$  in  $\mathfrak S$  onto continuum  $\mathfrak C$ . The real parts of the parameters store progression. Progression steps in  $\mathfrak S$  and flows in  $\mathcal H$ .

The length of a path between two points in  $\mathfrak C$  will generally be different from the distance between the corresponding parameter locations. Similar reasoning's hold for the image of a square and the image of a cube. These differences may change dynamically. Apart from these displacements and distortions, also rotations (vortices) may occur. At every progression instant the map  $\mathfrak D$  is uniquely defined. Its inverse is in general not defined. A map of a volume onto the surface of a space cavity will not be excluded.

Point-like artifacts are recurrently selected from a symmetry center  $\{\mathfrak{s}_i^{\mathbf{x}}\}$  by a type specific stochastic mechanism and then embedded in continuum  $\mathfrak{C}$ . Their target location is determined by map  $\mathfrak{D}$ . The selections form a coherent spatial swarm  $\{a_j^{\mathbf{x}}\}$ , which represents the point-like object in  $\mathfrak{S}$ . The spatial centers of the swarms move with respect to  $\{q_i^{(0)}\}$  and thus their image in  $\mathcal{H}$  moves with respect to  $\mathfrak{C}$ .

#### 12.1 Metric

 $\mathfrak C$  has a flat parameter space that is spanned by a quaternionic number system.

In almost flat space, the quaternionic nabla can rely on the fact that displacements in the embedding continuum depend on displacements in parameter space in a simple way:

$$ds_{flat} = c_0^{\tau} dq_{\tau} + c_0^{x} \mathbf{i} dq_{x} + c_0^{y} \mathbf{j} dq_{y} + c_0^{z} \mathbf{k} dq_{z} = c^{\mu}(q) dq_{\mu}$$
 (1)

Here the coefficients  $c_0^{\mu}(q)$  are real functions.  $dq_{\mu}$  are real numbers.

However, more generally holds in curved space:

$$ds_{\mathfrak{C}} = c^{\tau} dq_{\tau} + c^{x} dq_{x} + c^{y} dq_{y} + c^{z} dq_{z} = c^{\mu}(q) dq_{\mu}$$
 (2)

Here the coefficients  $c^{\mu}(q)$  are full quaternionic functions.

$$ds(q) = ds_{\nu}(q)e^{\nu} = d\mathfrak{C} = \sum_{\mu=0...3} \frac{\partial \mathfrak{C}}{\partial q_{\mu}} dq^{\mu} = c_{\mu}(q)dq^{\mu}$$
(3)

 $d\mathfrak{C}$  is a quaternionic differential.

q is the quaternionic location.

 $c^{\mu}$  is a quaternionic function.

At very small scale where  ${\mathfrak C}$  is nearly flat holds Pythagoras:

$$c^{2}dt^{2} = ds ds^{*} = dq_{x}^{2} + dq_{y}^{2} + dq_{y}^{2} + dq_{z}^{2}$$

$$\tag{4}$$

and Minkowski:

$$dq_{\tau}^{2} = d\tau^{2} = c^{2} dt^{2} - dq_{x}^{2} - dq_{y}^{2} - dq_{z}^{2}$$
(5)

In strongly curved space the differential of the embedding continuum function  $\mathfrak C$  defines a kind of quaternionic metric.

$$ds ds^* = c_{\mu}(q)dq^{\mu} (c_{\nu}(q)dq^{\nu})^* = c_{\mu}(q) c_{\nu}^*(q) dq^{\mu}dq^{\nu} = g_{\mu\nu}(q) dq^{\mu}dq^{\nu}$$
 (6)

# 13 Movement

Until now, in this paper no alternatives to subsequent hopping are considered. This paper takes a very simple view on the movement of particles. The particle may move due the influence of neighbor symmetry related charges or it may move due to deformation of the embedding continuum. The hops correspond to a simple Green's function and the swarm adds them into a new Green's function that represents the full swarm. That Green's function may be taken as the base for the symmetry related potential. The kinematics of the full swarm is controlled by the symmetry related charge, which is located on the center of mass.

$$\phi = \nabla \varphi = \nabla_0 \varphi_0 - \langle \nabla, \varphi \rangle + \nabla \varphi_0 + \nabla_0 \varphi + \nabla \times \varphi \tag{1}$$

$$\mathcal{E} \equiv -\nabla \varphi_0 - \nabla_0 \varphi \tag{2}$$

$$\mathcal{B} \equiv \nabla \times \boldsymbol{\varphi} \tag{3}$$

$$\varkappa = \nabla_0 \varphi_0 - \langle \nabla, \boldsymbol{\varphi} \rangle \tag{4}$$

$$\nabla_0 \mathbf{\mathcal{B}} = -\nabla \times \mathbf{\mathcal{E}} = \nabla \times \nabla_0 \boldsymbol{\varphi} \tag{5}$$

$$\rho_0 \equiv \langle \nabla, \mathcal{E} \rangle = -\langle \nabla, \nabla \varphi_0 \rangle - \langle \nabla, \nabla_0 \varphi \rangle = -\langle \nabla, \nabla \rangle \varphi_0 - \nabla_0 \langle \nabla, \varphi \rangle \tag{6}$$

$$\boldsymbol{\rho} \equiv \boldsymbol{\nabla} \times \boldsymbol{\mathcal{B}} - \nabla_0 \boldsymbol{\mathcal{E}} = \boldsymbol{\nabla} \times \boldsymbol{\nabla} \times \boldsymbol{\varphi} + \nabla_0 \boldsymbol{\nabla} \varphi_0 + \nabla_0 \nabla_0 \boldsymbol{\varphi}$$
 (7)

$$= \nabla \langle \nabla, \boldsymbol{\varphi} \rangle + \nabla_0 \nabla \varphi_0 - \langle \nabla, \nabla \rangle \boldsymbol{\varphi} + \nabla_0 \nabla_0 \boldsymbol{\varphi}$$

$$\nabla^* \nabla \varphi = \nabla^* \phi = \mathcal{G} = \rho + \nabla^* \mathcal{H} \tag{8}$$

Equations (2), (3), (5), (6) and (7) are recognizable as Maxwell equations. However, Maxwell equations use coordinate time t rather than proper time  $\tau$ .

Equation (8) concerns the quaternionic non-homogeneous wave equation of the symmetry related field.

The inertia of the swarm is related to rest mass m. On its turn this m is related to the number of involved swarm elements. The symmetry related force is counteracted by the inertia force:

$$\boldsymbol{F} = Q\left(\boldsymbol{\mathcal{E}} + \boldsymbol{p} \times \frac{\boldsymbol{\mathcal{B}}}{m}\right) = \nabla_0 \boldsymbol{p} \tag{9}$$

Where Q,  $\mathcal{E}$  and  $\mathcal{B}$  in equation (9) concern the symmetry related field, will  $\boldsymbol{p}$  and m concern the movement of the embedded particle.

A movement of the complete swarm is described by a propagator. It is the swarm's Green's function  $G(q_a,q_b)$  that corresponds to a move from  $q_a$  to  $q_b$ :

$$\{\nabla^*\nabla - m^2\}G(q_a, q_b) = \delta(q_a - q_b) \tag{10}$$

$$\{p^*p - m^2\}\widetilde{G}(q_a, q_b) = 1 \tag{11}$$

# 14 Restricting the orthomodular base model

Not all closed subspaces of the separable Hilbert space will represent modules that act as construction elements. Only closed subspaces for which a location generating mechanism governs, will act as modular construction elements. The management mechanisms that ensure spatial coherence will enforce this rule. The type dedicated mechanisms take their resources from a local symmetry center. The mechanisms appear to work in a step-wise fashion. This introduces a model-wide notion of progression in the model. Progression steps in the separable Hilbert space and it flows in the non-separable Hilbert space. The restriction converts the static model into a dynamic model in which special mechanisms ensure spatial and dynamical coherence. These are coupled due to the fact that the well-ordered coherent set of source eigenvalues represents a spatial map of the dynamic behavior of the source eigenvalue. At the same time the continuity of the mapping function  $\wp$  ensures that the coherence is preserved in the image  $\mathcal P$  of the set.

# 15 Role of the incoherent subspaces

Incoherent subspaces correspond to closed subspaces that do not correspond to a well-ordered coherent set of eigenvalues. If the subspace still is spanned by eigenvectors of the reference operator, then these eigenvalues may still produce an image in the continuum eigenspace of the companion location operator in the non-separable Hilbert space. Those images may produce spurious traces of embedding.

# 16 Conclusion

It appears sensible to suggest that physical reality mimics a network of mathematical structures that is controlled by a set of coherence ensuring management mechanisms. This setup aims at reducing relational complexity and it prevents dynamical chaos. The network consists of chains of structures that each start with a rather simple foundation. The major chain starts with an orthomodular lattice.

In this way an orthomodular base model emerges with inescapable evidence. This model treats all discrete objects as modules or modular systems that are embedded in continuums. This is supported by an infinite dimensional separable Hilbert space and a companion non-separable Hilbert space.

Both Hilbert spaces act as structured storage media. The management mechanisms ensure the dynamic and spatial coherence. This leads to a model in which progression steps in the discrete part and flows in the continuous part of the model.

The introduction of symmetry centers enables the distinction between two fields that influence the kinematics of the discrete objects that appear as modules in the model. The symmetry centers house the artifacts that indirectly interact with the symmetry related field.

The embedding process creates the triggers that deforms the embedding continuum in a dynamical way and causes vibrations in that continuum. Without these triggers the embedding continuum is not affected.

The symmetry related field overlays the embedding continuum and features electric charges that are concentrated on local symmetry centers. In spherical symmetric conditions this coincides with the local center of gravitation symmetry.

The habits and diversity of quaternions play an essential role in the extension of the orthomodular base model. These habits cause a large variety of module types that differ in their properties and in their behavior. The generation of the modules is controlled both by these habits and by stochastic management mechanisms. The behavior of the modules and of the continuums is restricted by the embedding process.

History is precisely determined and stored in the Hilbert spaces. The controlling mechanisms act in a short period around the current progression value. Each mechanism acts in a sliding window that is represented by a closed subspace of the separable Hilbert space. The future is unknown, but it is restricted by the capabilities of the controlling mechanisms. These capabilities are restricted by the properties of the Hilbert spaces.

This paper does not consider the mutual binding of elementary modules. Nor does it treat the effects of arbitrary boundary conditions.

The development of mathematical tools that are used by physicists did not always occur in sync with the sometimes violent development of physical theories. Sometimes choices were made that would not have been taken when the proper mathematical tools were developed in an earlier phase. The paper shows that when looking back on this development, some leading physicists did not always provide the most sensible choice. They cannot be blamed for that choice, but as a consequence, the models of contemporary physics are more complicated than is necessary and do not reach as deep as is possible. It will be difficult to repair that situation.

If the target is to investigate the foundations of physical reality, then it is sensible to apply the most advanced mathematical tools and obey the restrictions that are set by these tools.

# **Appendix**

# 1 Quaternionic calculus

Quaternions have features and capabilities that are hardly known by most physicists [8]. Some of them are treated here.

Quaternions are hyper-complex numbers that consist of a real scalar and a three dimensional real vector [8]. The vector plays the role of the imaginary part. Quaternions keep these parts in one compact unit. This has the advantage that it is immediately clear that these parts belong together.

In most situations, it is not necessary to treat quaternions as one unit. Contemporary physics has selected for the option to treat the real part and the imaginary part separately. This has generated unhappy far reaching consequences that come to the front when dimensions get coupled as is the case with elementary particles.

#### 1.1 Quaternions

We indicate the real part of quaternion a by the suffix  $a_0$ .

We indicate the imaginary part of quaternion a by bold face a.

$$a = a_0 + \boldsymbol{a} \tag{1}$$

$$a^* = a_0 - a \tag{2}$$

The product of two quaternions does not commute and exists in two versions:

$$f = f_0 + \mathbf{f} = d e$$

$$f_0 = d_0 e_0 - \langle \boldsymbol{d}, \boldsymbol{e} \rangle \tag{3}$$

$$f = d_0 e + e_0 d \pm d \times e \tag{4}$$

The  $\pm$  sign indicates the influence of right or left handedness of the number system.

 $\langle d, e \rangle$  is the inner product of d and e.

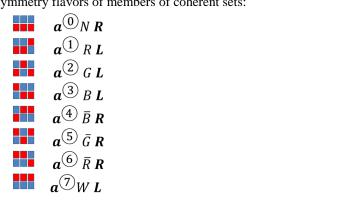
 $d \times e$  is the outer product of d and e.

# 1.2 Symmetry flavors

Due to their four dimensions, quaternionic number systems exist in 16 versions that differ in their discrete symmetry sets. Half of these versions are right handed and the other half are left handed.

Quaternions can be mapped to Cartesian coordinates along the orthonormal base vectors 1, i, j and k; with ij = k

If the real part is ignored, then still 8 symmetry flavors result
Symmetry flavors are marked by special indices, for example a<sup>4</sup>
They are also marked by colors N, R, G, B, B, G, R, N
Half of them is right handed, R
The other half is left handed, L
The colored rectangles reflect the directions of the coordinate axes
Symmetry flavors of members of coherent sets:



Members of coherent sets  $\{a_i^x\}$  of quaternions all feature the same symmetry flavor that is marked by superscript x.

Also continuous functions and continuums feature a symmetry flavor. Continuous quaternionic functions  $\psi^x(q^{\textcircled{0}})$  and corresponding continuums do not switch to other symmetry flavors  $\overset{x}{}$ .

The reference symmetry flavor  $\psi^{\textcircled{0}}(q^{\textcircled{0}})$  of a continuous function  $\psi^x(q^{\textcircled{0}})$  is the symmetry flavor of the parameter space  $\{q^{\textcircled{0}}\}$ .

If the continuous quaternionic function describes the density distribution of a set  $\{a_i^x\}$  of discrete objects  $a_i^x$ , then this set must be attributed with the same symmetry flavor x.

# 1.3 Symmetry flavor conversion tools

## 1.3.1 Conjugation

Quaternionic conjugation

$$(\boldsymbol{\psi}^{\chi})^* = \boldsymbol{\psi}^{(7-\chi)} \tag{1}$$

The superscript  $^x$  can be  $^{\textcircled{0}}$ ,  $^{\textcircled{1}}$ ,  $^{\textcircled{2}}$ ,  $^{\textcircled{3}}$ ,  $^{\textcircled{4}}$ ,  $^{\textcircled{5}}$ ,  $^{\textcircled{6}}$ , or  $^{\textcircled{7}}$ .

#### 1.3.2 Rotation

Quaternions are often used to represent rotations.

$$c = ab/a \tag{1}$$

rotates the imaginary part of b that is perpendicular to the imaginary part of a over an angle  $2\theta$ , where  $a = |a| exp(2\pi i\theta)$ .

Via quaternionic rotation, the following normalized quaternions  $\varrho^x$  can shift the indices of symmetry flavors of coordinate mapped quaternions and for quaternionic functions:

$$\varrho^{\text{(1)}} = \frac{1+i}{\sqrt{2}}; \ \varrho^{\text{(2)}} = \frac{1+j}{\sqrt{2}}; \ \varrho^{\text{(3)}} = \frac{1+k}{\sqrt{2}}; \ \varrho^{\text{(4)}} = \frac{1-k}{\sqrt{2}}; \ \varrho^{\text{(5)}} = \frac{1-j}{\sqrt{2}}; \ \varrho^{\text{(6)}} = \frac{1-i}{\sqrt{2}}$$
(2)

$$ij = k; jk = i; ki = j \tag{2}$$

$$\varrho^{(6)} = \left(\varrho^{(1)}\right)^* \tag{3}$$

For example

$$\psi^{(3)} = \varrho^{(1)}\psi^{(2)}/\varrho^{(1)} \tag{4}$$

$$\psi^{\widehat{3}}\varrho^{\widehat{1}} = \varrho^{\widehat{1}}\psi^{\widehat{2}} \tag{5}$$

$$\psi^{\textcircled{0}} = \varrho^{x}\psi^{\textcircled{0}}/\varrho^{x}; \ \psi^{\textcircled{7}} = \varrho^{x}\psi^{\textcircled{7}}/\varrho^{x} \tag{6}$$

Also strings of symmetry flavor convertors may change the index of symmetry flavor of the multiplied quaternion or quaternionic function. The convertors can act on each other.

For example:

$$\varrho^{(1)}\varrho^{(2)} = \varrho^{(2)}\varrho^{(3)} = \varrho^{(3)}\varrho^{(1)} = \frac{1+i+j+k}{2}$$
(7)

The result is an isotropic quaternion. This means:

$$\rho^{(1)}\psi^{(2)}/\rho^{x} = \rho^{(2)}\psi^{(3)}/\rho^{x} = \psi^{(x+1)}$$
(8)

Here (x + 1) means  $\mathbf{i} \to \mathbf{j} \to \mathbf{k} \to \mathbf{i} \to \mathbf{j} \to \mathbf{k}$ , or  $(1) \to (2) \to (3) \to (1) \to (2) \to (3)$  and so on.

#### 1.4 Differential calculus

In a rather flat continuum we can use the quaternionic nabla

$$\nabla = \left\{ \frac{\partial}{\partial \tau}, \frac{\partial}{\partial x}, \frac{\partial}{\partial y}, \frac{\partial}{\partial z} \right\} = \frac{\partial}{\partial \tau} + i \frac{\partial}{\partial x} + j \frac{\partial}{\partial y} + k \frac{\partial}{\partial z} = \nabla_0 + \nabla$$
(1)

$$\Phi = \Phi_0 + \mathbf{\Phi} = \nabla \psi \tag{2}$$

$$\Phi_0 = \nabla_0 \psi_0 - \langle \nabla, \psi \rangle \tag{3}$$

$$\mathbf{\Phi} = \nabla_0 \boldsymbol{\psi} + \nabla \psi_0 + \nabla \times \boldsymbol{\psi} \tag{4}$$

In Maxwell equations the equivalent terms have been given separate names. Maxwell equations use coordinate time t rather than proper time  $\tau$ . See the section movement and the section on space-progression models.

#### 1.4.1 The coupling equation

The coupling equation represents a peculiar property of the quaternionic differential equation.

We start with two normalized functions  $\psi$  and  $\varphi$  and a normalizable function  $\Phi=m\ \varphi$ .

Here m is a fixed quaternion. Function  $\phi$  can be adapted such that m becomes a real number.

$$\|\psi\| = \|\varphi\| = 1 \tag{1}$$

These normalized functions are supposed to be related by:

$$\Phi = \nabla \psi = m \, \varphi \tag{2}$$

$$\Phi = \nabla \psi$$
 defines the **differential equation**. (3)

$$\nabla \psi = \Phi$$
 formulates a differential *continuity equation*. (4)

$$\nabla \psi = m \ \varphi$$
 formulates the *coupling equation*. (5)

## 1.4.1.1 Special forms of the coupling equation

The existence of symmetry flavors of quaternionic functions gives rise to special forms of the coupling equation for symmetry flavors  $\{\psi^x, \psi^y\}$  of the shared base function  $\psi^{\textcircled{0}}$ .

For two cases the situation is uncovered by the Dirac equation. It represents an equation for the free electron and an equation for the free positron.

For example, the Dirac equation for the free electron in quaternionic format runs:

$$\nabla \psi = m_e \, \psi^* \tag{1}$$

 $\psi^*$  and  $\psi$  are symmetry flavors of the same base function.

The Dirac equation for the free positron runs:

$$\nabla^* \psi^* = m_e \, \psi \tag{2}$$

These equations differ in the sign of a curl term [12]. Together they constitute a special non-homogeneous wave equation:

$$\nabla^* \nabla \psi = \nabla^* (m_\rho \, \psi^*) = m_\rho^2 \, \psi \tag{3}$$

#### 1.4.2 Transformations

The value of  $\phi$  in

$$\phi = \nabla \psi \tag{1}$$

does not change after the transformation

$$\psi \to \psi + \xi = \psi + \nabla^* \chi \tag{2}$$

where

$$\nabla \xi = \nabla \nabla^* \chi = 0 \tag{3}$$

The rotations

$$\psi \to \vartheta \psi \vartheta^{-1}; \ \varphi \to \vartheta \varphi \vartheta^{-1}$$
 (4)

do not affect the validity of

$$\phi = \nabla \psi \tag{5}$$

if

$$\nabla(\vartheta\psi\vartheta^{-1}) = \vartheta(\nabla\psi)\vartheta^{-1} \tag{6}$$

while

$$\vartheta \phi \vartheta^{-1} = \vartheta (\nabla \psi) \vartheta^{-1} = \nabla (\vartheta \psi \vartheta^{-1}) \tag{7}$$

#### 1.4.3 The non-homogeneous wave equation

Locally, the wave function is considered to act in a rather flat continuum  $\chi$ .

The quaternionic wave equation exists in a homogeneous ( $\rho = 0$ ) and in non-homogeneous ( $\rho \neq 0$ ) form.

$$\nabla^* \nabla \chi \equiv \nabla_0 \nabla_0 \chi + \langle \nabla, \nabla \rangle \chi = \rho \tag{1}$$

The function  $\rho$  represents the temporary presence of one or more discrepant discrete objects.

Depending on local conditions the (non-)homogeneous wave equations has several groups of solutions.  $\rho$  may trigger vibrations that are solutions of the homogeneous wave equation.

Near the embedding location the homogeneous wave equation applies between two embedding occurrences and the non-homogeneous wave equation applies during the embedding.

#### 1.4.4 Diversity

The non-homogeneous wave equation corresponds to two continuity equations.

With 
$$\nabla \chi = \varphi$$
 follows  $\nabla^* \varphi = \rho$  (2)

 $\psi$  involves the embedding continuum.  $\rho$  involves the description of the coherent swarm of triggers.

The non-homogeneous wave equation couples the sign flavor of the embedding continuum to the sign flavor of the coherent location swarm. Whether this occurs in the first or in the second continuity equation is not yet clear.

We can apply the Dirac equation for the electron and the positron as a template. There we used the equation for the elementary particle as the first continuity equation and the equation of the antiparticle as the second continuity equation. For example:

$$\nabla \psi^{(0)} = m_x \psi^{(0)} \tag{3}$$

$$\nabla^* \psi^{\otimes} = m_x \psi^{\oplus} \tag{4}$$

$$\nabla^* (\nabla \psi^{(0)}) = m_x \nabla^* \psi^{(0)} = m_x^2 \psi^{(0)}$$
(5)

Superscript  $\otimes$  represents the sign flavor of the swarm of the elementary particle before it gets embedded.

This template represents the diversity of the fermions.  $\psi^{\bigcirc}$  represents the swarm of the electron.

#### 1.4.5 Restrictions of the non-homogeneous wave equation

Depending on local and temporal conditions the non-homogeneous wave equation can be restricted to different versions. Examples are the homogeneous wave equation, the Poisson equation, the screened Poisson equation and the Helmholtz equation.

#### 1.4.5.1 The homogeneous wave equation

The homogeneous wave equation is taken as:

$$\nabla^* \nabla \chi = \nabla_0 \nabla_0 \chi + \langle \nabla, \nabla \rangle \chi = \frac{\partial^2 \psi}{\partial \tau^2} + \frac{\partial^2 \psi}{\partial x^2} + \frac{\partial^2 \psi}{\partial y^2} + \frac{\partial^2 \psi}{\partial z^2} = 0$$
 (1)

$$\nabla^* \nabla \chi_0 = 0 \tag{2}$$

Equation (2) has 3D isotropic wave fronts as one group of its solutions.  $\chi_0$  is a scalar function. By changing to polar coordinates it can be deduced that a general solution is given by:

$$\chi_0(r,\tau) = \frac{f_0(ir - c\tau)}{r} \tag{3}$$

Where  $c=\pm 1$  and  $\boldsymbol{i}$  represents a base vector in radial direction. In fact the parameter  $\boldsymbol{i}r-c\tau$  of  $f_0$  can be considered as a complex number valued function.

$$\nabla^* \nabla \chi = 0 \tag{4}$$

Here  $\chi$  is a vector function.

Equation (4) has one dimensional wave fronts as one group of its solutions:

$$\chi(z,\tau) = f(iz - c\tau) \tag{5}$$

Again the parameter  $iz - c\tau$  of f can be interpreted as a complex number based function.

The imaginary i represents the base vector in the x, y plane. Its orientation  $\theta$  may be a function of z.

That orientation determines the polarization of the one dimensional wave front.

## 1.4.5.2 Poisson equation

The Poisson equation is a special condition of the non-homogeneous wave equation in which some terms are zero or have a special value.

$$\nabla^* \nabla \chi = \nabla_0 \nabla_0 \chi + \langle \nabla, \nabla \rangle \chi = \rho \tag{1}$$

$$\nabla_0 \nabla_0 \chi = -\lambda^2 \chi \tag{2}$$

$$\langle \nabla, \nabla \rangle \chi - \lambda^2 \chi = \rho \tag{3}$$

The 3D solution of this equation is determined by the screened Green's function G(r).

Green functions represent solutions for point sources.

$$G(r) = \frac{\exp(-\lambda \, r)}{r} \tag{4}$$

$$\chi = \iiint G(\mathbf{r} - \mathbf{r}') \, \rho(\mathbf{r}') \, d^3 \mathbf{r}' \tag{5}$$

G(r) has the shape of the Yukawa potential [14]

In case of  $\lambda = 0$  it is the Coulomb or gravitation potential of a point source.

#### 1.5 Space-progression models

Different versions of the wave equation exist. One is based on Maxwell's equations. Another is based on quaternionic differential calculus. This version is treated above. It runs as:

$$\frac{\partial^2 \psi}{\partial t^2} + \frac{\partial^2 \psi}{\partial x^2} + \frac{\partial^2 \psi}{\partial y^2} + \frac{\partial^2 \psi}{\partial z^2} = 0 \tag{1}$$

The two wave equations correspond to two different space-progression models.

#### 1.5.1 The Maxwell-Huygens wave equation

In Maxell format [13] the wave equation uses coordinate time t. It runs as:

$$\frac{\partial^2 \psi}{\partial t^2} - \frac{\partial^2 \psi}{\partial x^2} - \frac{\partial^2 \psi}{\partial y^2} - \frac{\partial^2 \psi}{\partial z^2} = 0 \tag{1}$$

Papers on Huygens principle work with this formula or it uses the version with polar coordinates.

For isotropic conditions in three participating dimensions the general solution runs:

$$\psi = f(r - ct)/r$$
, where  $c = \pm 1$ ;  $f$  is real (2)

This follows from

$$\langle \nabla, \nabla \rangle \psi \equiv \frac{1}{r^2} \left( \frac{\partial}{\partial r} \left( r^2 \frac{\partial \psi}{\partial r} \right) \right) = \frac{f''(r - ct)}{r} = \frac{1}{c^2} \partial^2 \psi / \partial t^2$$
 (3)

In a single participating dimension the general solution runs:

$$\psi = f(x - ct)$$
, where  $c = \pm 1$ ;  $f$  is real (4)

#### 1.5.2 Relativity

The orthomodular base model applies the homogeneous quaternionic wave equation for establishing the model's speed of information transfer. This equation offers 1D wave fronts as one of its possible solutions.

These wave fronts can act as information carriers. They proceed with constant speed  $c=\pm 1$ . Their amplitude does not diminish with distance from the source. Thus these carriers can travel huge distances and still keep their integrity. In contrast 3D wave fronts proceed with the same speed, but their amplitude diminishes as 1/r with distance r from the source.

In his introduction of special relativity in 1905, Einstein used the Maxwell based wave equation [10] in order to derive the speed of information transfer in his models. This resulted in a spacetime model that features a Minkowski signature.

The Maxwell based wave equation uses coordinate time t. The quaternionic wave equation uses progression  $\tau$ . Comparing these two parameters becomes difficult when space is curved, but for infinitesimal steps, space can be considered to be flat and the progression step becomes a proper time step. In that situation holds:

Coordinate time step vector = proper time step vector + spatial step vector 
$$(1)$$

Or in Pythagoras format:

$$(\Delta t)^2 = (\Delta \tau)^2 + (\Delta x)^2 + (\Delta y)^2 + (\Delta z)^2$$
(2)

The formula indicates that the coordinate time step corresponds to the step of a full quaternion, which is a superposition of a proper time step and a spatial step.

An infinitesimal spacetime step  $\Delta s$  is usually presented as an infinitesimal proper time step  $\Delta \tau$ .

$$(\Delta s)^{2} = (\Delta t)^{2} - (\Delta x)^{2} - (\Delta y)^{2} - (\Delta z)^{2}$$
(3)

The signs on the right side form the Minkowski signature (+, -, -, -).

Quaternions offer a Euclidean signature (+, +, +, +) as is shown in formula (2).

The Lorentz transform uses a speed parameter that is compared with the maximum speed of information transfer. Einstein and most contemporary physics models use coordinate time based speed for this purpose.

The orthomodular base model will use progression based speed for that purpose. As a consequence it supports a space-progression model that features a Euclidean signature.

# 2 Related historic discoveries

Physical models use mathematical tools. The development of mathematical tools did not evolve in sync with the development of the physical models that use these tools. Complicated mathematical tools may take several decades before they mature.

- [1] Quantum logic was introduced by Garret Birkhoff and John von Neumann in their 1936 paper. G. Birkhoff and J. von Neumann, *The Logic of Quantum Mechanics*, Annals of Mathematics, Vol. 37, pp. 823–843
- [2] The lattices of quantum logic and classical logic are treated in detail in: <a href="http://vixra.org/abs/1411.0175">http://vixra.org/abs/1411.0175</a>.
- [3] The Hilbert space was discovered in the first decades of the 20-th century by David Hilbert and others. <a href="http://en.wikipedia.org/wiki/Hilbert">http://en.wikipedia.org/wiki/Hilbert</a> space.
- [4] In the second half of the twentieth century Constantin Piron and Maria Pia Solèr proved that the number systems that a separable Hilbert space can use must be division rings. See: "Division algebras and quantum theory" by John Baez. <a href="http://arxiv.org/abs/1101.5690">http://arxiv.org/abs/1101.5690</a> and <a href="http://www.ams.org/journals/bull/1995-32-02/S0273-0979-1995-00593-8/">http://arxiv.org/abs/1101.5690</a> and
- [5] Paul Dirac introduced the bra-ket notation, which popularized the usage of Hilbert spaces. Dirac also introduced its delta function, which is a generalized function. Spaces of generalized functions offered continuums before the Gelfand triple arrived.
- [6] In the sixties Israel Gelfand and Georgyi Shilov introduced a way to model continuums via an extension of the separable Hilbert space into a so called Gelfand triple. The Gelfand triple often gets the name rigged Hilbert space. It is a non-separable Hilbert space. http://www.encyclopediaofmath.org/index.php?title=Rigged Hilbert space.
- [7] Potential of a Gaussian charge density:

http://en.wikipedia.org/wiki/Poisson%27s equation#Potential of a Gaussian charge density.

- [8] Quaternionic function theory and quaternionic Hilbert spaces are treated in: <a href="http://vixra.org/abs/1411.0178">http://vixra.org/abs/1411.0178</a> .
- [9] In 1843 quaternions were discovered by Rowan Hamilton. http://en.wikipedia.org/wiki/History of quaternions

Later in the twentieth century quaternions fell in oblivion.

[10] http://en.wikipedia.org/wiki/Wave equation#Derivation of the wave equation

- [11] http://en.wikipedia.org/wiki/Yukawa\_potential
- [12] "The Dirac equation in quaternionic format"; <a href="http://vixra.org/abs/1505.0149">http://vixra.org/abs/1505.0149</a>
- [13] "Quaternionic versus Maxwell based differential calculus"; <a href="http://vixra.org/abs/1506.0111">http://vixra.org/abs/1506.0111</a>