On Huygens' Principle, Extinction Theorem, and Equivalence Principle — Part II: Metal-Material Combined System in Inhomogeneous Anisotropic Environment

Renzun Lian

Abstract—In this paper, we generalize Huygens' principle (HP), extinction theorem (ET), and Franz-Harrington formulation (FHF) in two parts. In Part I, the traditional HP, ET, and FHF in homogeneous isotropic environment are generalized to inhomogeneous anisotropic lossy environment; the traditional FHF of homogeneous isotropic material system is generalized to inhomogeneous anisotropic lossy material system and then to piecewise inhomogeneous anisotropic lossy material system; the traditional HP, ET, and FHF of simply connected material system are generalized to multiply connected system and then to non-connected system; the traditional FHF of external scattering field and internal total field are generalized to internal scattering field and internal incident field. In Part I, it is proved that the generalized HP (GHP) and generalized ET (GET) are equivalent to each other; the GHP, GET, and generalized FHF (GFHF) satisfy so-called topological additivity, i.e., the GHP/GET/GFHF of whole electromagnetic (EM) system equals to the superposition of the GHP/GET/GFHF corresponding to all sub-systems.

In this Part II, the above results obtained in previous Part I, which focuses on the EM system constructed by material bodies, are further generalized to the metal-material combined EM system in inhomogeneous anisotropic lossy environment, and traditional surface equivalence principle is generalized to line-surface equivalence principle.

Index Terms—Current decomposition method, equivalent line current, extinction theorem (ET), Franz-Harrington formulation (FHF), Huygens' boundary, Huygens' principle (HP), inhomogeneous anisotropic lossy media, line-surface equivalence principle, metal-material combined system.

I. INTRODUCTION

H^{UYGENS'} principle (HP) [1], extinction theorem (ET) [2], and Franz-Harrington formulation (FHF) [3]-[5] are the important components of classical electromagnetic (EM) theory, and they have had many successful applications in EM engineering society. In the Part I of this paper [6], they are generalized from the following aspects: ■ In the aspect of EM media, the traditional HP, ET, and FHF in homogeneous isotropic environment are generalized to inhomogeneous anisotropic lossy environment; the traditional FHF of homogeneous isotropic material system is generalized to inhomogeneous anisotropic lossy material system and then to piecewise inhomogeneous anisotropic lossy material system.

■ In the aspect of topological structure of EM system, the traditional HP and ET for the case that Huygens' surface is a single closed surface is generalized to the case that "Huygens' surface" is constituted by multiple closed surfaces; the traditional FHF of a simply connected material body is generalized to a multiply connected material body and then to the EM system constructed by non-connected material bodies.

• In the aspect of formulating fields, the traditional FHF of external scattering field and internal total field are generalized to the FHF of internal incident field and internal scattering field.

For the EM system constructed by material bodies, it is found in Part I that:

• The generalized Huygens' principle (GHP), generalized extinction theorem (GET), and generalized Franz-Harrington formulation (GFHF) satisfy so-called topological additivity, i.e., the GHP/GET/GFHF of whole EM system equals to the superposition of the GHP/GET/GFHF corresponding to all sub-systems.

• The GHP is equivalent to GET, i.e., the GHP of any field satisfies GET, and any GET corresponds to the GHP of a field.

• The GFHF of external scattering field and internal incident field is not the mathematical expression of GHP, and it is solely the summation of scattering field GHP and incident field GHP.

• The GFHF of internal total field satisfies so-called *weak* extinction theorem instead of extinction theorem. If the piecewise Green's functions proposed in Part I are utilized, the GFHF of internal total field satisfies so-called artificial extinction theorem, and this artificial theorem is helpful to unify the mathematical form of GFHF for various topological structures.

• The GHP is a special *surface equivalence principle (SEP)*, but SEP is not necessarily GHP. The GHP can be particularly called as *physical equivalence principle*, because it simultaneously satisfies *the concept of action at a distance, the law of causality*, and *the principle of superposition*. It is not necessary

Paper submitted January 22, 2018.

R. Z. Lian is with the School of Electronic Engineering, University of Electronic Science and Technology of China, Chengdu 611731, China. (e-mail: rzlian@vip.163.com).

for SEP to simultaneously satisfy these fundamental physical requirements.

• The GFHF is not the mathematical expression of GHP and GET, and it is only the mathematical expression of SEP. The values of GFHF are mainly manifested in that various fields are uniformly expressed in terms of an identical set of equivalent surface currents, and this feature is very valuable for many engineering applications, such as solving the EM scattering and constructing the characteristic mode (CM) of material system.

In this Part II, the results obtained in previous Part I will be further generalized to the metal-material combined system in inhomogeneous anisotropic lossy environment, and the material part of system can be any case discussed in Part I. In addition, SEP is generalized to *line-surface equivalence principle*.

This Part II is organized as follows. Some necessary preparations, such as some symbols used in this paper and the topological restrictions of metallic and material parts, are provided in Sec. II. The metallic and material boundaries are decomposed in Sec. III for the preparation of decomposing various currents in Sec. IV. The currents related to metal-material combined system are decomposed in Sec. IV to reveal the dependences among them. The GHP, GET, and GFHF of metal-material combined system are provided in Sec. V, based on the Sec. IV of this Part II and the results given in previous Part I. As an application, the GFHF given in Sec. V is utilized to construct the CM of metal-material combined system in Secs. VI and VII. At last, this paper is concluded in Sec. VIII.

In what follows, the $e^{j\omega t}$ convention is used throughout.

II. PREPARATIONS

Some necessary preparations for deriving the mathematical formulation of GHP, GET, and GFHF corresponding to metal-material combined EM system are done in this section.

A. Some symbols used in this paper

The EM system focused on by this paper is constructed by the metallic line part L^{met} , the metallic surface part S^{met} , the metallic volume part V^{met} , and the material body V^{mat} , and a typical example is shown in Fig. 1. To efficiently derive the mathematical formulation of GHP, GET, and GFHF of the structure in Fig. 1, it is necessary to employ some concepts on point set topology, such as the boundary, interior, exterior, and closure, and the rigorous mathematical definitions for them can be found in [7]. The boundaries of L^{met} , S^{met} , V^{met} , and V^{mat} are respectively denoted as ∂L^{met} , ∂S^{met} , ∂V^{met} , and ∂V^{mat} ; the interior of V^{mat} is denoted as $intV^{mat}$, and the exterior of V^{mat} is denoted as $extV^{mat}$, i.e., $extV^{mat} \triangleq \mathbb{R}^3 \setminus clV^{mat}$, where clV^{mat} represents the closure of V^{mat} . Obviously, both the $intV^{mat}$ and $extV^{mat}$ are open sets [7].

When an external excitation \vec{F}^{inc} incidents on the structure in Fig. 1, the scattering line electric current \vec{J}^{SL} , the scattering surface electric current $\vec{J}^{SS}_{met,surf}$, and the scattering surface electric current $\vec{J}^{SS}_{met,vol}$ will be excited on the ∂L^{met} , ∂S^{met} , and ∂V^{met} respectively [8]; the scattering volume ohmic electric current $\vec{J}^{SV}_{mat,ohm}$, the scattering volume polarization electric

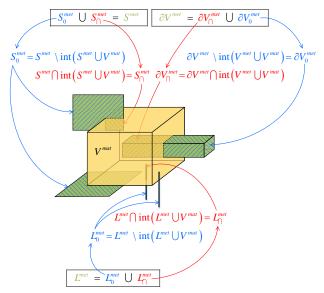


Fig. 1. The metal-material combined system considered in this paper, and the decomposition for its boundary.

current $\vec{J}_{mat,pol}^{SV}$, and the scattering volume magnetization magnetic current $\vec{M}_{mat,mag}^{SV}$ will be induced on the int V^{mat} [8], [9]. Here, the superscript "SL" on \vec{J}^{SL} is the acronyms of term "scattering line", and the other superscripts on various currents can be similarly explained. To simplify the symbolic system of this paper, the summation of $\vec{J}_{met,surf}^{SS}$ and $\vec{J}_{met,vol}^{SS}$ is simply denoted as \vec{J}^{SV} , i.e., $\vec{J}^{SS} \triangleq \vec{J}_{met,surf}^{SS} + \vec{J}_{met,vol}^{SV}$; the summation of $\vec{J}_{mat,olm}^{SV}$ and $\vec{J}_{mat,nom}^{SV}$ is simply denoted as \vec{J}^{SV} , i.e., $\vec{J}^{SV} \triangleq \vec{J}_{mat,olm}^{SV} + \vec{J}_{mat,olm}^{SV}$; the scattering currents $\{\vec{J}^{SL}, \vec{J}^{SS}\}$ and $\{\vec{J}^{SV}, \vec{M}^{SV}\}$ will generate scattering field \vec{L}^{SQ}

The scattering currents $\{J^{sc}, J^{ss}\}$ and $\{J^{sv}, M^{sv}\}$ will generate scattering field \vec{F}^{sca} , and the summation of \vec{F}^{inc} and \vec{F}^{sca} is total field \vec{F}^{tot} , i.e., $\vec{F}^{tot} = \vec{F}^{inc} + \vec{F}^{sca}$, where F = E, H. For the convenience of this paper, the \vec{F}^{sca} is divided into two parts, the \vec{F}^{sca}_{met} generated by metal-based scattering electric currents $\{\vec{J}^{st}, \vec{J}^{ss}\}$ and the \vec{F}^{sca}_{mat} generated by material-based scattering currents $\{\vec{J}^{sv}, \vec{M}^{sv}\}$, and $\vec{F}^{sca} = \vec{F}^{sca}_{met} + \vec{F}^{sca}_{mat}$ because of superposition principle [10].

B. Some restrictions for the topological structure in Fig. 1, from a practical point of view

From a purely mathematical point of view, $L^{met} \subseteq cl L^{met}$, and $S^{met} \subseteq cl S^{met}$, and $V^{met} \subseteq cl V^{met}$ [7]. However, from a practical point of view it is restricted in this paper that

Restrction for
$$L^{met}$$
: $L^{met} = cl L^{met}$ (1.1)

Restrction for
$$S^{met}$$
: $S^{met} = cl S^{met}$ (1.2)

Restrction for
$$V^{met}$$
: $V^{met} = clV^{met}$ (1.3)

and these restrictions can be vividly understood as that there does not exist any "point-type holes" on L^{met} , "point-type and line-type holes" on S^{met} , and "point-type, line-type, and surface-type holes" on V^{met} . In addition, the restrictions (1.1) and (1.2) imply that $L^{met} = \partial L^{met}$ and $S^{met} = \partial S^{met}$ in \mathbb{R}^3 [7]. Based on the same consideration, it is also restricted that

Restrction for
$$V^{mat}$$
: $clV^{mat} \setminus V^{mat} = \partial V^{mat} \cap (L^{met} \cup S^{met} \cup \partial V^{met})$ (1.4)

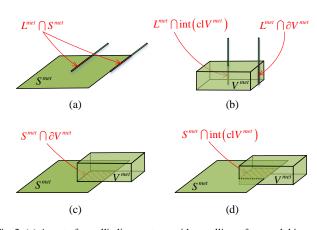


Fig. 2. (a) A part of metallic line contacts with metallic surface, and this case is not considered in this paper; (b) a part of metallic line contacts with or is submerged into metallic body, and this case is not considered in this paper; (c) a part of metallic surface contacts with metallic body, and this case is not considered in this paper; (d) a part of metallic surface is submerged into metallic body, and this case is not considered in this paper; (d) a part of metallic surface is submerged into metallic body, and this case is not considered in this paper.

and this restriction can be vividly understood as that there does not exist any environment-filled "point-type, line-type, and surface-type holes" on V^{mat} ; the "line-type holes" on V^{mat} originate from the submergence of L^{met} into V^{mat} , and the "surface-type holes" on V^{mat} originate from the submergence of S^{met} into V^{mat} . In summary, the "holes" on V^{mat} are metal-filled instead of being environment-filled.

From a practical point of view, it is further restricted that

Restrction for
$$L^{met}$$
: $L^{met} = \operatorname{cl}(L^{met} \setminus (S^{met} \cup V^{met}))$ (1.1')

Restrction for
$$S^{met}$$
: $S^{met} = \operatorname{cl}(S^{met} \setminus V^{met})$ (1.2')

The restriction (1.1') is equivalent to saying that the intersection between L^{met} and $S^{met} \cup V^{met}$ can only be some discrete points, and cannot be any lines; the restriction (1.2') is equivalent to saying that the intersection between S^{met} and V^{met} can only be some discrete points or lines, and cannot be any surfaces. These imply that the structures in Fig. 2 are not considered in this paper.

In addition, it is also restricted that V^{mat} is a simply connected inhomogeneous anisotropic lossy material body, and that the material parameters $\ddot{\sigma}$, $\ddot{\epsilon}$, and $\ddot{\mu}$ are one-order symmetrical tensors as explained in previous Part I [6]. The multiply connected case, the non-connected case, and the piecewise inhomogeneous anisotropic lossy case can be similarly discussed, and corresponding mathematical formulations are formally identical to the formulations given in this paper.

III. BOUNDARY DECOMPOSITION

All currents appearing in the following parts of this paper distribute on the metallic and material boundaries of the structure in Fig. 1, so this section decomposes the boundaries into some sub-boundaries, to prepare for decomposing corresponding currents in the next section.

A. The decomposition for metallic boundary

The L^{met} , S^{met} , and ∂V^{met} can be decomposed as follows:

$$L^{met} = L_0^{met} \bigcup L_{\bigcap}^{met}$$
(2)

$$S^{met} = S_0^{met} \cup S_{\cap}^{met}$$
(3)

$$\partial V^{met} = \partial V_0^{met} \bigcup \partial V_0^{met} \tag{4}$$

where the L_0^{met} and L_{\cap}^{met} are defined as

$$L_0^{met} \triangleq L^{met} \setminus \operatorname{int}(L^{met} \cup V^{mat})$$
(5.1)

$$L_{\bigcap}^{met} \triangleq L^{met} \cap \operatorname{int}(L^{met} \cup V^{mat})$$
(5.2)

and the S_0^{met} and S_{\cap}^{met} are defined as

$$S_0^{met} \triangleq S^{met} \setminus \operatorname{int}(S^{met} \cup V^{mat})$$
(6.1)

$$S_{\cap}^{met} \triangleq S^{met} \cap \operatorname{int}(S^{met} \cup V^{mat})$$
(6.2)

and the ∂V_0^{met} and ∂V_0^{met} are defined as

$$\partial V_0^{met} \triangleq \partial V^{met} \setminus \operatorname{int} \left(V^{met} \cup V^{mat} \right)$$
(7.1)

$$\partial V_{\cap}^{met} \triangleq \partial V^{met} \cap \operatorname{int}(V^{met} \cup V^{mat})$$
 (7.2)

The L_0^{met} and L_{\cap}^{met} can be vividly understood as the part which is not submerged into V^{mat} and the part which is submerged into V^{mat} , and the S_0^{met} and S_{\cap}^{met} can be similarly explained; the ∂V_0^{met} and ∂V_{\cap}^{met} can be vividly understood as the part which contacts with environment and the part which contacts with material body. In addition, it is obvious that

$$L_0^{met} \cap L_{\cap}^{met} = \emptyset$$
(8)

$$S_0^{met} \cap S_{\cap}^{met} = \emptyset$$
(9)

$$\partial V_0^{met} \cap \partial V_0^{met} = \emptyset$$
 (10)

B. The decomposition for material boundary

As pointed out in (1), there doesn't exist any environment-filled "point-type, line-type, and surface-type holes" on V^{mat} , so ∂V^{mat} can be decomposed into the following four parts:

Boundary Point Part	: ∂V_{point}^{mat}	=	Ø	(11.1)
Boundary Line Part	: ∂V_{line}^{mat}	=	L_{\cap}^{met}	(11.2)
Boundary Open Surface Part	: $\partial V_{open \ surf}^{mat}$	=	$S^{\scriptscriptstyle met}_{\cap}$	(11.3)
Boundary Closed Surface Part	$: \partial V_{closed \ surf}^{mat}$	_ =	$\partial V^{mat} \setminus \left(L^{met}_{\bigcap} \bigcup S^{met}_{\bigcap} \right)$	(11.4)

Obviously, the above four parts are pairwise disjoint, and

1) The boundary point part (i.e., the metal-filled "point-type holes" on V^{mat}) does not exist on V^{mat} , based on (1).

2) The boundary line part (i.e., the metal-filled "line-type holes" on V^{mat}) originates from the submergence of metallic lines into material body, and it is constituted by some lines only, and it does not include any surfaces and discrete points.

3) The boundary open surface part (i.e., the metal-filled "surface-type holes" on V^{mat}) originates from the submergence of metallic surfaces into material body, and it is constituted by some open surfaces only, and it does not include any lines, closed surfaces, and discrete points.

4) The boundary closed surface part originates from the contact between material body and environment, the contact between material body and metallic lines (here, the metallic lines are not submerged into material body), the contact between material body and metallic surfaces (here, the metallic surfaces are not submerged into material body), and the contact between material body and metallic bodies. The boundary closed surface part does not include any lines, open surfaces, and discrete points. In fact, the boundary closed surface part $\partial V_{closed surf}^{mat}$ can be further decomposed as follows:

$$\partial V_{closed \ surf}^{mat} = \partial V_0^{mat} \bigcup \partial V_{\cap}^{met} \tag{12}$$

where the ∂V_0^{met} is defined as (7.2), and the ∂V_0^{mat} is defined as

$$\partial V_{0}^{mat} \triangleq \partial V_{closed\ surf}^{mat} \setminus \partial V_{\cap}^{met} \\ = \left(\partial V^{mat} \setminus \left(L_{\cap}^{met} \cup S_{\cap}^{met} \right) \right) \setminus \partial V_{\cap}^{met} \\ = \partial V^{mat} \setminus \left(L_{\cap}^{met} \cup S_{\cap}^{met} \cup \partial V_{\cap}^{met} \right)$$
(13)

If the union of $\partial V_{open surf}^{mat}$ and $\partial V_{closed surf}^{mat}$ is denoted as ∂V_{surf}^{mat} (i.e., the whole material boundary surface part is denoted as $\partial V_{surf}^{mat} \triangleq \partial V_{open surf}^{mat} \bigcup \partial V_{closed surf}^{mat}$), then the whole material boundary ∂V_{surf}^{mat} can be decomposed as follows in detail:

$$\partial V^{mat} = \overbrace{\varnothing}^{\partial V_{poin}^{mat}} \bigcup \overbrace{L_{\square}^{met}}^{\partial V_{lime}^{mat}} \bigcup \underbrace{\overbrace{S_{\square}^{met}}^{\partial V_{lime}^{mat}}}_{\partial V_{opensurf}^{mat}} \bigcup \underbrace{\frac{\partial V_{\square}^{mat}}{\partial V_{\square}^{mat}}}_{\partial V_{cloued surf}^{mat}} (14)$$

IV. CURRENT DECOMPOSITION METHOD

Based on the boundary decomposition given in above section, the *current decomposition method* is provided in this section, and then the relationships among various sub-currents are discussed in detail for deriving GHP, GET, and GFHF in the next section.

A. The decompositions for metal-based scattering currents

Based on (2)-(4) and (8)-(10), the scattering electric currents \vec{J}^{SL} and \vec{J}^{SS} can be correspondingly decomposed as follows:

$$\vec{J}^{SL}(\vec{r}) = \vec{J}_{0}^{SL}(\vec{r}) + \vec{J}_{\cap}^{SL}(\vec{r}) , \quad (\vec{r} \in L^{met})$$
(15)

$$\vec{J}^{SS}(\vec{r}) = \vec{J}_0^{SS}(\vec{r}) + \vec{J}_{\cap}^{SS}(\vec{r}) \quad , \quad \left(\vec{r} \in S^{met} \bigcup \partial V^{met}\right)$$
(16)

where the \vec{J}_0^{SL} and \vec{J}_{\cap}^{SL} are defined as

$$\vec{J}_0^{SL}(\vec{r}) \triangleq \begin{cases} \vec{J}^{SL}(\vec{r}) &, (\vec{r} \in L_0^{met}) \\ 0 &, (\vec{r} \in L_{\cap}^{met}) \end{cases}$$
(17.1)

$$\vec{J}_{\cap}^{SL}(\vec{r}) \triangleq \begin{cases} 0 & , \quad \left(\vec{r} \in L_0^{met}\right) \\ \vec{J}^{SL}(\vec{r}) & , \quad \left(\vec{r} \in L_{\cap}^{met}\right) \end{cases}$$
(17.2)

and the \vec{J}_0^{SS} and \vec{J}_0^{SS} are defined as

$$\vec{J}_{0}^{SS}(\vec{r}) \triangleq \begin{cases} \vec{J}^{SS}(\vec{r}) &, (\vec{r} \in S_{0}^{met} \cup \partial V_{0}^{met}) \\ 0 &, (\vec{r} \in S_{0}^{met} \cup \partial V_{0}^{met}) \end{cases}$$
(18.1)

$$\vec{J}_{\cap}^{SS}(\vec{r}) \triangleq \begin{cases} 0 & , \quad \left(\vec{r} \in S_0^{met} \bigcup \partial V_0^{met}\right) \\ \vec{J}^{SS}(\vec{r}) & , \quad \left(\vec{r} \in S_{\cap}^{met} \bigcup \partial V_{\cap}^{met}\right) \end{cases}$$
(18.2)

B. The decompositions for material-based equivalent currents

In this subsection, the equivalent current on whole material boundary ∂V^{mat} is separately defined according to the boundary decomposition formulation (14).

1) The equivalent surface currents on $\partial V_{closed surf}^{mat}$ (i.e., on $\partial V_0^{mat} \cup \partial V_0^{met}$)

Based on [4], [5], and the Part I of this paper, the equivalent surface currents $\{\vec{J}_{closed surf}^{ES}, \vec{M}_{closed surf}^{ES}\}$ on boundary closed surface part $\partial V_{closed surf}^{mat}$ are as follows:

$$\vec{J}_{closed \ surf}^{ES}(\vec{r}) = \vec{J}_{0}^{ES}(\vec{r}) + \vec{J}_{\partial V_{\cap}^{met}}^{ES}(\vec{r}) , \quad \left(\vec{r} \in \partial V_{closed \ surf}^{mat}\right) (19.1)$$
$$\vec{M}_{closed \ surf}^{ES}(\vec{r}) = \vec{M}_{0}^{ES}(\vec{r}) + \vec{M}_{\partial V_{\cap}^{met}}^{ES}(\vec{r}) , \quad \left(\vec{r} \in \partial V_{closed \ surf}^{mat}\right) (19.2)$$

in which the $\{\vec{J}_0^{ES}, \vec{M}_0^{ES}\}$ are defined as follows: [4], [5]

$$\vec{J}_{0}^{ES}(\vec{r}) \triangleq \left[\hat{n}_{\rightarrow mat}(\vec{r}) \times \vec{H}^{tot}(\vec{r}')\right]_{\vec{r}' \rightarrow \vec{r}}, \quad \left(\vec{r} \in \partial V_{0}^{mat}\right) (20.1)$$

$$\vec{M}_{0}^{ES}(\vec{r}) \triangleq \left[\vec{E}^{iot}(\vec{r}') \times \hat{n}_{\rightarrow mat}(\vec{r})\right]_{\vec{r}' \rightarrow \vec{r}} , \quad \left(\vec{r} \in \partial V_{0}^{mat}\right) (20.2)$$

and the $\left\{\vec{J}_{\partial V_{\cap}^{met}}^{ES}, \vec{M}_{\partial V_{\cap}^{met}}^{ES}\right\}$ are defined as

$$\vec{J}_{\partial V_{\cap}^{met}}^{ES}(\vec{r}) \triangleq \left[\hat{n}_{\rightarrow mat}(\vec{r}) \times \vec{H}^{tot}(\vec{r}') \right]_{\vec{r}' \rightarrow \vec{r}}, \quad \left(\vec{r} \in \partial V_{\cap}^{met} \right) \quad (21.1)$$
$$\vec{M}_{\partial V_{\cap}^{met}}^{ES}(\vec{r}) \triangleq \left[\vec{E}^{tot}(\vec{r}') \times \hat{n}_{\rightarrow mat}(\vec{r}) \right]_{\vec{r}' \rightarrow \vec{r}}, \quad \left(\vec{r} \in \partial V_{\cap}^{met} \right) \quad (21.2)$$

where $\vec{r}' \in \operatorname{int} V^{mat}$, and \vec{r}' approaches to \vec{r} as illustrated in the subscripts in (20) and (21); $\hat{n}_{\rightarrow mat}$ is the normal vector of $\partial V_{closed surf}^{mat}$, and points to $\operatorname{int} V^{mat}$. It should be emphasized that the equivalent surface currents defined in [5] equal to the $\left\{-\vec{J}_{0}^{ES}, -\vec{M}_{0}^{ES}\right\}$, because the normal vector used in [5] is $-\hat{n}_{\rightarrow mat}$ instead of $\hat{n}_{\rightarrow mat}$.

2) The equivalent surface currents on $\partial V_{open \ surf}^{mat}$ (i.e., on S_{\square}^{met})

To efficiently introduce the equivalent surface currents on the boundary open surface part S_{\cap}^{met} , we consider the example illustrated in Figs. 3 (a) and 3 (a') (i.e., a thick metallic slab V_{slab}^{met} is submerged into the material body) at first, and then the S_{\cap}^{met} shown in Figs. 3 (b) and 3 (b') is viewed as the limitation of V_{slab}^{met} when the thickness of V_{slab}^{met} approaches to zero.

The plus and minus faces of V_{slab}^{met} are denoted as $S_{slab;+}^{met}$ and $S_{slab;-}^{met}$ respectively, and the scattering surface electric currents on $S_{slab;+}^{met}$ and $S_{slab;-}^{met}$ are denoted as $\vec{J}_{S_{slab;+}}^{SS}$ and $\vec{J}_{S_{slab;-}}^{SS}$. Obviously, the $S_{slab;+}^{met}$ and $S_{slab;-}^{met}$ are the parts of material boundary (i.e.,

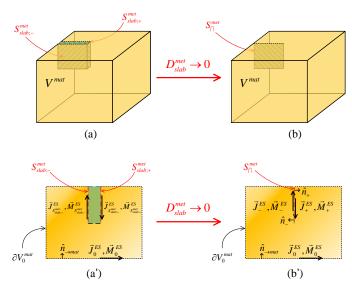


Fig. 3. (a) A thick metallic slab is submerged into material body; (b) a metallic surface is submerged into material body; (a') the sectional view of Fig. 3 (a), and the equivalent surface currents $\{\bar{J}_{S_{max}}^{IS}, \bar{M}_{S_{max}}^{IS}, \bar{M}_{S_{max}}^{IS$

 $S_{slab;+}^{met}, S_{slab;-}^{met} \subset \partial V^{met}$), and the material-based equivalent surface currents on $S_{slab;+}^{met}$ and $S_{slab;-}^{met}$ are denoted as $\left\{ \vec{J}_{S_{slab}^{met}}^{ES}, \vec{M}_{S_{slab}^{met}}^{ES} \right\}$ and $\left\{ \vec{J}_{S_{slab}^{met}}^{ES}, \vec{M}_{S_{slab}^{met}}^{ES} \right\}$ respectively. If the thickness of metallic slab is denoted as D_{slab}^{met} , the following limitations exist:

$$\lim_{\substack{D_{slab}^{met} \to 0}} S_{slab;\pm}^{met} = S_{\cap}^{met}$$
(22)

$$\lim_{D_{slab}^{met} \to 0} \left(\vec{J}_{slab,+}^{SS} + \vec{J}_{slab,+}^{SS} \right) = \vec{J}_{\bigcap}^{SS}$$
(23)

$$\lim_{\substack{D_{slab}^{met} \to 0}} \quad \vec{J}_{S_{slab;\pm}}^{ES} = \vec{J}_{\pm}^{ES}$$
(24.1)

$$\lim_{D_{stat}^{Det} \to 0} \quad \vec{M}_{S_{statb}^{ES}}^{ES} = \vec{M}_{\pm}^{ES}$$
(24.2)

where the $\{\vec{J}_{\pm}^{ES}, \vec{M}_{\pm}^{ES}\}$ on S_{\cap}^{met} are defined as follows:

$$\vec{J}_{\pm}^{ES}(\vec{r}) \triangleq \left[\hat{n}_{\pm}(\vec{r}) \times \vec{H}^{tot}(\vec{r}_{\pm}) \right]_{\vec{r}_{\pm} \to \vec{r}} , \quad \left(\vec{r} \in S_{\cap}^{met} \right) \quad (25.1)$$

$$\vec{M}_{\pm}^{ES}(\vec{r}) \triangleq \left[\vec{E}^{tot}(\vec{r}_{\pm}) \times \hat{n}_{\pm}(\vec{r}) \right]_{\vec{r}_{\pm} \to \vec{r}} , \quad \left(\vec{r} \in S_{\cap}^{met} \right)$$
(25.2)

In (25), $\vec{r}_+, \vec{r}_- \in \operatorname{int} V^{mat}$; \vec{r}_+ and \vec{r}_- approach to \vec{r} from the plus and minus sides of S_{\cap}^{met} respectively; \hat{n}_+ and \hat{n}_- are the normal vectors of S_{\cap}^{met} , and they point to the plus and minus sides of S_{\cap}^{met} respectively.

Because of superposition principle [10], the summation of the fields respectively generated by $\{\vec{J}_{+}^{ES}, \vec{M}_{+}^{ES}\}$ and $\{\vec{J}_{-}^{ES}, \vec{M}_{-}^{ES}\}$ are identical to the field generated by $\{\vec{J}_{+}^{ES} + \vec{J}_{-}^{ES}, \vec{M}_{+}^{ES} + \vec{M}_{-}^{ES}\}$, and then the $\{\vec{J}_{+}^{ES} + \vec{J}_{-}^{ES}, \vec{M}_{+}^{ES} + \vec{M}_{-}^{ES}\}$ is treated as a whole in this paper. In addition, considering of that both the domain of $\{\vec{J}_{+}^{ES}, \vec{M}_{+}^{ES}\}$ and the domain of $\{\vec{J}_{-}^{ES}, \vec{M}_{-}^{ES}\}$ are S_{\cap}^{met} and that $\hat{n}_{-}(\vec{r}) = -\hat{n}_{+}(\vec{r})$ for any $\vec{r} \in S_{\cap}^{met}$, the equivalent surface currents on the boundary open surface part S_{\cap}^{met} can be defined as

$$\vec{J}_{open surf}^{ES}(\vec{r}) \triangleq \vec{J}_{+}^{ES}(\vec{r}) + \vec{J}_{-}^{ES}(\vec{r}) = \hat{n}_{+}(\vec{r}) \times \left[\vec{H}^{tot}(\vec{r}_{+}) - \vec{H}^{tot}(\vec{r}_{-})\right]_{\vec{r}_{+},\vec{r}_{-} \to \vec{r}} , \ \left(\vec{r} \in S_{\cap}^{met}\right)^{(26.1)}$$

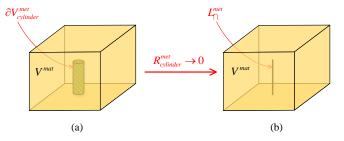


Fig. 4. (a) A metallic cylinder is submerged into material body; (b) a metallic line is submerged into material body.

$$\begin{split} \vec{M}_{open \ surf}^{ES}\left(\vec{r}\right) &\triangleq \vec{M}_{+}^{ES}\left(\vec{r}\right) + \vec{M}_{-}^{ES}\left(\vec{r}\right) \\ &= \left[\vec{E}^{tot}\left(\vec{r}_{+}\right) - \vec{E}^{tot}\left(\vec{r}_{-}\right)\right]_{\vec{r}_{+},\vec{r}_{-} \to \vec{r}} \times \hat{n}_{+}\left(\vec{r}\right) \quad , \quad \left(\vec{r} \in S_{\cap}^{met}\right) \end{split}$$
(26.2)

3) The equivalent line currents on ∂V_{line}^{mat} (i.e., on L_{\cap}^{met})

To efficiently introduce the equivalent line currents $\{\vec{J}^{EL}, \vec{M}^{EL}\}\$ on the boundary line part L_{Π}^{met} , we consider the example illustrated in Fig. 4 (a) (i.e., a metallic cylinder $V_{cylinder}^{met}$ is submerged into the material body) at first, and then the L_{Π}^{met} shown in Fig. 4 (b) is viewed as the limitation of $V_{cylinder}^{met}$ when the radius of $V_{cylinder}^{met}$ approaches to zero.

The boundary of $V_{cylinder}^{met}$ is denoted as $\partial V_{cylinder}^{met}$, and the scattering surface electric current on $\partial V_{cylinder}^{met}$ is denoted as $\vec{J}_{\partial V_{cylinder}}^{SS}$. Obviously, the $\partial V_{cylinder}^{met}$ is a part of material boundary (i.e., $\partial V_{cylinder}^{met} \subset \partial V^{mat}$), and the material-based equivalent surface currents on $\partial V_{cylinder}^{met}$ are denoted as $\{\vec{J}_{\partial V_{cylinder}}^{ES}, \vec{M}_{\partial V_{cylinder}}^{ES}\}$. If the radius of $V_{cylinder}^{met}$ is denoted as $R_{cylinder}^{met}$, the following limitations exist:

$$\partial V_{cylinder}^{met} \xrightarrow{R_{cylinder}^{met} \to 0} L_{\cap}^{met}$$
 (27)

$$\vec{J}_{\vec{c}V_{\text{mindrer}}^{\text{mindref}}}^{SS} \xrightarrow{R_{cylinder}^{\text{met}} \to 0} \vec{J}_{\cap}^{SL}$$
(28)

$$\vec{J}_{\vec{\partial} V_{collider}}^{ES} \xrightarrow{R_{cylinder}^{met} \to 0} \vec{J}^{EL}$$
(29.1)

$$\vec{M}_{\partial V_{\text{cylinder}}^{\text{RC}}}^{ES} \xrightarrow{R_{\text{cylinder}}^{\text{met}} \to 0} \vec{M}^{EL}$$
(29.2)

and then the equivalent line currents $\{\vec{J}^{EL}, \vec{M}^{EL}\}\$ on the boundary line part L_{\square}^{met} can be defined as follows:

$$\vec{J}^{EL}(\vec{r}) \triangleq \hat{e}_l \lim_{\vec{r}' \to \vec{r}} \oint_{C(\vec{r}')} \vec{H}^{tot}(\vec{r}') \cdot d\vec{l}' , \quad \left(\vec{r} \in L_{\cap}^{met}\right)$$
(30.1)

$$\vec{M}^{EL}(\vec{r}) \triangleq - \hat{e}_{l} \lim_{\vec{r}' \to \vec{r}} \oint_{C(\vec{r}')} \vec{E}^{tot}(\vec{r}') \cdot d\vec{l}' \quad , \quad \left(\vec{r} \in L_{\cap}^{met}\right) \quad (30.2)$$

In (30), the integral path $C(\vec{r}')$ is a circle constructed by the points \vec{r}' which are in the set int V^{mat} and approach to point \vec{r} ; \hat{e}_i is the reference direction of \vec{J}^{EL} and \vec{M}^{EL} ; the \hat{e}_i and the reference direction of $C(\vec{r}')$ satisfy right-hand rule.

4) Summary

In summary, the whole material boundary ∂V^{mat} can be decomposed into four parts as (11) or more elaborately decomposed into five parts as (14), and then the equivalent currents on ∂V^{mat} can be correspondingly defined as (20), (21), (26), and (30). To simplify the symbolic system of the following parts of this paper, the summation of $\vec{C}_{\partial V_{\Omega}^{met}}^{ES}$ and $\vec{C}_{open surf}^{ES}$ is denoted as \vec{C}_{Ω}^{ES} (because $\vec{C}_{\partial V_{\Omega}^{met}}^{ES}$ and $\vec{C}_{open surf}^{ES}$ exist on the intersection between ∂V^{mat} and $\partial V_{\cap}^{met} \cup S_{\cap}^{met}$), and the summation of $\vec{C}_{closed surf}^{ES}$ and $\vec{C}_{open surf}^{ES}$ is denoted as \vec{C}^{ES} (because $\vec{C}_{closed surf}^{ES}$ and $\vec{C}_{open surf}^{ES}$ constitute the whole of equivalent surface currents), i.e.,

Equivalent Currents on
$$\partial V^{mat}$$
: $\left\{ \vec{C}^{EL}, \vec{C}^{ES}_{cloud surf}, \vec{C}^{ES}_{cloud surf}, \vec{C}^{ES}_{+}, \vec{C}^{ES}_{-}, \vec{C}^{ES}_{$

where C = J, M.

C. The relationships among various sub-currents

Based on the above discussions, all the sub-currents on the boundary of a metal-material combined system are as follows:

Electric Currents :
$$\left\{ \begin{array}{c} \overbrace{J_{0}^{SL}, J_{0}^{SL}, J_{0}^{SS}, J_{0}^{SS}$$

Due to the tangential boundary conditions of \vec{H}^{tot} and \vec{E}^{tot} on ∂V_0^{met} , it is easy to derive that

$$\vec{J}_{\partial V_{\cap}^{met}}^{ES}\left(\vec{r}\right) = \vec{J}_{\partial V_{\cap}^{met}}^{SS}\left(\vec{r}\right) , \quad \left(\vec{r} \in \partial V_{\cap}^{met}\right)$$
(33.1)

$$\vec{M}_{\partial V_{\cap}^{\text{hes}}}^{ES}(\vec{r}) = 0 \qquad , \quad \left(\vec{r} \in \partial V_{\cap}^{\text{met}}\right) \tag{33.2}$$

Due to the same reasons as deriving (33), the following relations for the currents defined in Sec. IV-B 2) can be derived:

$$\vec{J}_{S_{\text{sub}+}^{\text{res}}}^{\text{ES}}(\vec{r}) = \vec{J}_{S_{\text{sub}+}^{\text{res}}}^{\text{SS}}(\vec{r}) \quad , \quad \left(\vec{r} \in S_{\text{slab};\pm}^{\text{res}}\right)$$
(34.1)

$$\vec{\mathcal{M}}_{S_{slab;\pm}^{\text{met}}}^{\text{ES}}(\vec{r}) = 0 \quad , \quad \left(\vec{r} \in S_{slab;\pm}^{\text{met}}\right) \quad (34.2)$$

and then

$$\vec{J}_{open \,surf}^{ES}\left(\vec{r}\right) = \vec{J}_{\cap}^{SS}\left(\vec{r}\right) \quad , \qquad \left(\vec{r} \in S_{\cap}^{met}\right) \tag{35.1}$$

$$\vec{M}_{open \, surf}^{ES}\left(\vec{r}\right) = 0 \qquad , \qquad \left(\vec{r} \in S_{\cap}^{met}\right) \qquad (35.2)$$

because of (23), (24), and (26).

In fact, the above (33) and (35) can be uniformly written as follows:

$$\vec{J}_{\cap}^{SS}(\vec{r}) = \vec{J}_{\cap}^{ES}(\vec{r}) = \begin{cases} \vec{J}_{open \, surf}^{ES}(\vec{r}) , & (\vec{r} \in S_{\cap}^{met}) \\ \vec{J}_{O}^{ES}_{OV_{\cap}^{met}}(\vec{r}) , & (\vec{r} \in \partial V_{\cap}^{met}) \end{cases} (36.1)$$

$$0 = \vec{M}_{\cap}^{ES}(\vec{r}) = \begin{cases} \vec{M}_{open surf}^{ES}(\vec{r}), & (\vec{r} \in S_{\cap}^{met}) \\ \vec{M}_{\partial V_{\cap}^{met}}^{ES}(\vec{r}), & (\vec{r} \in \partial V_{\cap}^{met}) \end{cases} (36.2)$$

In addition, it must be EMPHASIZED that: $\overline{M}_{0}^{ES}(\vec{r}) = 0$ for any $\vec{r} \in \partial V_{0}^{mat} \cap S^{met}$, because of the tangential boundary condition of the total electric field on S^{met} ; $[\hat{n}_{\rightarrow mat}(\vec{r}) \times \hat{e}_{l}(\vec{r})] \cdot \overline{M}_{0}^{ES}(\vec{r}) = 0$ for any $\vec{r} \in \partial V_{0}^{mat} \cap L^{met}$, because of the tangential boundary condition of the total electric field on L^{met} .

Similarly, the following relationships among the currents defined in Sec. IV-B 3) can be derived:

$$\vec{J}_{\partial V_{\text{cylinder}}^{\text{met}}}^{ES}(\vec{r}) = \vec{J}_{\partial V_{\text{cylinder}}^{\text{met}}}^{SS}(\vec{r}), \quad \left(\vec{r} \in \partial V_{\text{cylinder}}^{\text{met}}\right)$$
(37.1)

$$\vec{M}_{\mathcal{O}_{cylinder}}^{ES}(\vec{r}) = 0 , \quad \left(\vec{r} \in \partial V_{cylinder}^{met}\right)$$
(37.2)

and then

$$\vec{I}^{EL}(\vec{r}) = \vec{J}^{SL}_{\cap}(\vec{r}) , \quad \left(\vec{r} \in L^{met}_{\cap}\right)$$
(38.1)

$$\vec{M}^{EL}(\vec{r}) = 0 \quad , \quad \left(\vec{r} \in L^{met}_{\cap}\right) \tag{38.2}$$

because of (28) and (29).

The equivalent currents appeared in the material boundary of metal-material combined system include equivalent line electric current besides traditional equivalent surface electric and magnetic currents, so the corresponding equivalence principle is particularly called as *line-surface equivalence principle* (*LSEP*) to be distinguished from traditional SEP. In previous Part I, it is found that the GFHF of material system is the mathematical expression of SEP, and the mathematical expression of the LSEP of metal-material combined system will be explicitly provided in the following Sec. V.

V. GENERALIZED HUYGENS' PRINCIPLE, EXTINCTION THEOREM, AND FRANZ-HARRINGTON FORMULATION

In this section, the formulations and conclusions obtained in the Part I of this paper for material system will be further generalized to the metal-material combined system.

The domain occupied by whole metal-material combined system is denoted as D^{sys} , i.e.,

$$D^{sys} \triangleq L^{met} \cup S^{met} \cup V^{met} \cup V^{mat}$$
(39)

and then [7]

$$\partial D^{sys} = L_0^{met} \bigcup S_0^{met} \bigcup \partial V_0^{met} \bigcup \partial V_0^{mat}$$
(40.1)

$$\operatorname{int} D^{\operatorname{sys}} = L_{\cap}^{\operatorname{met}} \bigcup S_{\cap}^{\operatorname{met}} \bigcup \partial V_{\cap}^{\operatorname{met}} \bigcup \operatorname{int} V^{\operatorname{met}} \bigcup \operatorname{int} V^{\operatorname{met}}$$
(40.2)

$$\operatorname{ext} D^{\operatorname{sys}} = \mathbb{R}^{3} \setminus \operatorname{cl} D$$
$$= \mathbb{R}^{3} \setminus D \qquad (40.3)$$

$$= \mathbb{R}^{3} \setminus \left(L^{met} \bigcup S^{met} \bigcup V^{met} \bigcup V^{mat} \right)$$

The second and third equalities in (40.3) are based on (1) and (39).

A. Generalized Huygens' principle and extinction theorem

For material system, the Huygens' surface supporting *Huygens' secondary source* is not unique, and the boundary of real

source is a natural and the smallest one [6], so the Huygens' surfaces used in [6] are selected as material boundaries. However, the source boundaries of metal-material combined system are not restricted to surfaces as illustrated in Sec. III, so they are particularly called as *"Huygens' boundaries"* to be distinguished from traditional Huygens' surfaces.

1) The GHP and GET corresponding to the "Huygens' boundary" which is selected as material boundary

If the "Huygens' boundary" is selected as whole material boundary ∂V^{mat} , the incident field GHP can be mathematically written as the (41.1) based on the conclusion given in the Part I of this paper [6].

$$\begin{split} \exp D^{\text{sys}} &: 0 \\ \inf V^{\text{mat}} &: \vec{F}^{\text{inc}} \\ \inf V^{\text{met}} &: 0 \end{split} \\ &= \begin{bmatrix} \hat{e}_{l} \lim_{\vec{r}' \to \vec{r}'} \oint_{C(\vec{r}')} \vec{H}^{\text{inc}}(\vec{r}'') \cdot d\vec{l}'' * \vec{G}_{en}^{JF}(\vec{r}',\vec{r}) \end{bmatrix}_{t_{1}^{\text{met}}} \\ &- \begin{bmatrix} \hat{e}_{l} \lim_{\vec{r}' \to \vec{r}'} \oint_{C(\vec{r}')} \vec{E}^{\text{inc}}(\vec{r}'') \cdot d\vec{l}'' * \vec{G}_{en}^{MF}(\vec{r}',\vec{r}) \end{bmatrix}_{t_{1}^{\text{met}}} \\ &+ \begin{bmatrix} \left(\hat{n}_{s_{1}^{\text{met}}} \times \vec{H}^{\text{inc}} \right) * \vec{G}_{en}^{JF} + \left(\vec{E}^{\text{inc}} \times \hat{n}_{s_{1}^{\text{met}}} \right) * \vec{G}_{en}^{MF} \end{bmatrix}_{s_{1}^{\text{met}}} \\ &+ \begin{bmatrix} \left(\hat{n}_{s_{1}^{\text{met}}} \times \vec{H}^{\text{inc}} \right) * \vec{G}_{en}^{JF} + \left(\vec{E}^{\text{inc}} \times \hat{n}_{s_{1}^{\text{met}}} \right) * \vec{G}_{en}^{MF} \end{bmatrix}_{s_{1}^{\text{met}}} \\ &+ \begin{bmatrix} \left(\hat{n}_{s_{1}^{\text{met}}} \times \vec{H}^{\text{inc}} \right) * \vec{G}_{en}^{JF} + \left(\vec{E}^{\text{inc}} \times \hat{n}_{v_{-}^{\text{mat}}} \right) * \vec{G}_{en}^{MF} \end{bmatrix}_{\vec{e}V_{1}^{\text{met}}} \\ &+ \begin{bmatrix} \left(\hat{n}_{v_{-}^{\text{mat}}} \times \vec{H}^{\text{inc}} \right) * \vec{G}_{en}^{JF} + \left(\vec{E}^{\text{inc}} \times \hat{n}_{v_{-}^{\text{mat}}} \right) * \vec{G}_{en}^{MF} \end{bmatrix}_{\vec{e}V_{1}^{\text{met}}} \\ &+ \begin{bmatrix} \left(\hat{n}_{v_{-}^{\text{mat}}} \times \vec{H}^{\text{inc}} \right) * \vec{G}_{en}^{JF} + \left(\vec{E}^{\text{inc}} \times \hat{n}_{v_{-}^{\text{mat}}} \right) * \vec{G}_{en}^{MF} \end{bmatrix}_{\vec{e}V_{1}^{\text{met}}} \\ &+ \begin{bmatrix} \left(\hat{n}_{v_{-}^{\text{mat}}} \times \vec{H}^{\text{inc}} \right) * \vec{G}_{en}^{JF} + \left(\vec{E}^{\text{inc}} \times \hat{n}_{v_{-}^{\text{mat}}} \right) * \vec{G}_{en}^{MF} \end{bmatrix}_{\vec{e}V_{1}^{\text{mat}}} \end{aligned} \right]_{\vec{e}V_{1}^{\text{mat}}} \end{aligned}$$

where the second equality is because of that the incident sources don't distribute on L_{\cap}^{met} and S_{\cap}^{met} ; the mathematical formulation of GHP corresponding to material scattering field is as follows:

$$\left. \begin{array}{l} \left. \operatorname{ext} D^{\operatorname{sys}} : \quad \bar{F}_{mat}^{\operatorname{sca}} \right| \\ \left. \operatorname{int} V^{\operatorname{mat}} : \quad 0 \right| \\ \left. \operatorname{int} V^{\operatorname{mat}} : \quad \bar{F}_{mat}^{\operatorname{sca}} \right| \\ \left. + \left[\hat{e}_{l} \lim_{\vec{r}' \to \vec{r}'} \oint_{C(\vec{r}'')} \vec{H}_{mat}^{\operatorname{sca}}(\vec{r}'') \cdot d\vec{l}'' * \ddot{G}_{en}^{\operatorname{JF}}(\vec{r}', \vec{r}) \right]_{l_{1}^{\operatorname{met}}} \\ \left. + \left[\hat{e}_{l} \lim_{\vec{r}' \to \vec{r}'} \oint_{C(\vec{r}'')} \vec{E}_{mat}^{\operatorname{sca}}(\vec{r}'') \cdot d\vec{l}'' * \ddot{G}_{en}^{\operatorname{JF}}(\vec{r}', \vec{r}) \right]_{l_{1}^{\operatorname{met}}} \\ \left. + \left[\left(\hat{n}_{s_{1}^{\operatorname{met}}} \times \vec{H}_{mat}^{\operatorname{sca}} \right) * \ddot{G}_{en}^{\operatorname{JF}} + \left(\vec{E}_{mat}^{\operatorname{sca}} \times \hat{n}_{s_{1}^{\operatorname{met}}} \right) * \ddot{G}_{en}^{\operatorname{MF}} \right]_{S_{1}^{\operatorname{met}}} \\ \left. + \left[\left(\hat{n}_{s_{1}^{\operatorname{met}}} \times \vec{H}_{mat}^{\operatorname{sca}} \right) * \vec{G}_{en}^{\operatorname{JF}} + \left(\vec{E}_{mat}^{\operatorname{sca}} \times \hat{n}_{s_{1}^{\operatorname{met}}} \right) * \ddot{G}_{en}^{\operatorname{MF}} \right]_{S_{1}^{\operatorname{met}}} \\ \left. + \left[\left(\hat{n}_{V_{+}^{\operatorname{mat}}} \times \vec{H}_{mat}^{\operatorname{sca}} \right) * \vec{G}_{en}^{\operatorname{JF}} + \left(\vec{E}_{mat}^{\operatorname{sca}} \times \hat{n}_{V_{+}^{\operatorname{mat}}} \right) * \ddot{G}_{en}^{\operatorname{MF}} \right]_{\partial V_{1}^{\operatorname{met}}} \\ \left. + \left[\left(\hat{n}_{V_{+}^{\operatorname{mat}}} \times \vec{H}_{mat}^{\operatorname{sca}} \right) * \vec{G}_{en}^{\operatorname{JF}} + \left(\vec{E}_{mat}^{\operatorname{sca}} \times \hat{n}_{V_{+}^{\operatorname{mat}}} \right) * \vec{G}_{en}^{\operatorname{MF}} \right]_{\partial V_{1}^{\operatorname{met}}} \\ \left. + \left[\left(\hat{n}_{V_{+}^{\operatorname{mat}}} \times \vec{H}_{mat}^{\operatorname{sca}} \right) * \vec{G}_{en}^{\operatorname{JF}} + \left(\vec{E}_{mat}^{\operatorname{sca}} \times \hat{n}_{V_{+}^{\operatorname{mat}}} \right) * \vec{G}_{en}^{\operatorname{MF}} \right]_{\partial V_{1}^{\operatorname{met}}} \\ \left. + \left[\left(\hat{n}_{V_{+}^{\operatorname{mat}}} \times \vec{H}_{mat}^{\operatorname{sca}} \right) * \vec{G}_{en}^{\operatorname{JF}} + \left(\vec{E}_{mat}^{\operatorname{sca}} \times \hat{n}_{V_{+}^{\operatorname{mat}}} \right) * \vec{G}_{en}^{\operatorname{MF}} \right]_{\partial V_{1}^{\operatorname{mat}}} \right) \right\} \right\} \right\} \right\}$$

where the second equality is because of that there doesn't exist material-based scattering current distributing on L_{\cap}^{met} , S_{\cap}^{met} , and ∂V^{mat} , and this conclusion can be strictly proven by employing the method given in paper [9]; the mathematical formulation of GHP corresponding to the metallic scattering field is as follows:

$$\begin{array}{l} \left. \exp \left\{ D^{Sys} : 0 \\ \operatorname{int} V^{mat} : \vec{F}_{met}^{sca} \\ \operatorname{int} V^{met} : 0 \end{array} \right\} = \begin{bmatrix} \hat{e}_{l} \lim_{\vec{r}'' \to \vec{r}'} \oint_{C(\vec{r}'')} \vec{H}_{met}^{sca}(\vec{r}'') \cdot d\vec{l}'' * \vec{G}_{en}^{JF}(\vec{r}',\vec{r}) \end{bmatrix}_{l_{1}^{met}} \\ - \begin{bmatrix} \hat{e}_{l} \lim_{\vec{r}'' \to \vec{r}'} \oint_{C(\vec{r}'')} \vec{E}_{met}^{sca}(\vec{r}'') \cdot d\vec{l}'' * \vec{G}_{en}^{MF}(\vec{r}',\vec{r}) \end{bmatrix}_{l_{1}^{met}} \\ + \begin{bmatrix} \left(\hat{n}_{S_{1}^{met}} \times \vec{H}_{met}^{sca} \right) * \vec{G}_{en}^{JF} + \left(\vec{E}_{sca}^{sca} \times \hat{n}_{S_{1}^{met}}^{MF} \right) * \vec{G}_{en}^{MF} \end{bmatrix}_{S_{1}^{met}} \\ + \begin{bmatrix} \left(\hat{n}_{S_{1}^{met}} \times \vec{H}_{met}^{sca} \right) * \vec{G}_{en}^{JF} + \left(\vec{E}_{sca}^{sca} \times \hat{n}_{S_{1}^{met}}^{MF} \right) * \vec{G}_{en}^{MF} \end{bmatrix}_{S_{1}^{met}} \\ + \begin{bmatrix} \left(\hat{n}_{V_{1}^{mat}} \times \vec{H}_{met}^{sca} \right) * \vec{G}_{en}^{JF} + \left(\vec{E}_{met}^{sca} \times \hat{n}_{V_{1}^{mat}}^{MF} \right) * \vec{G}_{en}^{MF} \end{bmatrix}_{S_{1}^{met}} \\ + \begin{bmatrix} \left(\hat{n}_{V_{1}^{mat}} \times \vec{H}_{met}^{sca} \right) * \vec{G}_{en}^{JF} + \left(\vec{E}_{met}^{sca} \times \hat{n}_{V_{1}^{mat}}^{MF} \right) * \vec{G}_{en}^{MF} \end{bmatrix}_{\partial V_{1}^{met}} \\ + \begin{bmatrix} \left(\hat{n}_{V_{1}^{mat}} \times \vec{H}_{met}^{sca} \right) * \vec{G}_{en}^{JF} + \left(\vec{E}_{met}^{sca} \times \hat{n}_{V_{1}^{mat}}^{MF} \right) * \vec{G}_{en}^{MF} \end{bmatrix}_{\partial V_{1}^{met}} \\ + \begin{bmatrix} \left(\hat{n}_{V_{1}^{mat}} \times \vec{H}_{met}^{sca} \right) * \vec{G}_{en}^{JF} + \left(\vec{E}_{met}^{sca} \times \hat{n}_{V_{1}^{mat}}^{MF} \right) * \vec{G}_{en}^{MF} \end{bmatrix}_{\partial V_{1}^{met}} \\ + \begin{bmatrix} \left(\hat{n}_{V_{1}^{mat}} \times \vec{H}_{met}^{sca} \right) * \vec{G}_{en}^{JF} + \left(\vec{E}_{met}^{sca} \times \hat{n}_{V_{1}^{mat}}^{MF} \right) * \vec{G}_{en}^{MF} \end{bmatrix}_{\partial V_{1}^{met}} \\ + \begin{bmatrix} \left(\hat{n}_{V_{1}^{mat}} \times \vec{H}_{met}^{sca} \right) * \vec{G}_{en}^{JF} + \left(\vec{E}_{met}^{sca} \times \hat{n}_{V_{1}^{mat}}^{MF} \right) * \vec{G}_{en}^{MF} \end{bmatrix}_{\partial V_{1}^{met}} \\ + \begin{bmatrix} \left(\hat{n}_{V_{1}^{mat}} \times \vec{H}_{met}^{sca} \right) * \vec{G}_{en}^{JF} + \left(\vec{E}_{met}^{sca} \times \hat{n}_{V_{1}^{mat}}^{MF} \right) * \vec{G}_{en}^{MF} \end{bmatrix}_{\partial V_{1}^{met}} \\ + \begin{bmatrix} \left(\hat{n}_{V_{1}^{mat}} \times \vec{H}_{met}^{sca} \right) * \vec{G}_{en}^{JF} + \left(\vec{E}_{met}^{sca} \times \hat{n}_{V_{1}^{mat}}^{MF} \right) * \vec{G}_{en}^{MF} \end{bmatrix}_{\partial V_{1}^{met}} \\ + \begin{bmatrix} \left(\hat{n}_{V_{1}^{mat}} \times \vec{H}_{met}^{sca} \right) * \vec{G}_{en}^{JF} + \left(\vec{E}_{met}^{sca} \times \hat{n}_{V_{1}^{mat}}^{MF} \right) * \vec{G}_{en}^{MF} \end{bmatrix}_{\partial V_{1}^{met}} \\ + \begin{bmatrix} \left(\hat{n}_{V_{1}^{mat$$

where the second equality is because of that there doesn't exist any metal-based scattering magnetic currents on the L_{\cap}^{met} and S_{\cap}^{met} .

In (41.1), the integral domains $S_{\cap^+}^{met}$ and $S_{\cap^-}^{met}$ respectively represent the plus and minus sides of $S_{\cap^-}^{met}$; the $\hat{n}_{S_{\cap^+}^{met}}$ and $\hat{n}_{S_{\cap^+}^{met}}$ are the normal vectors of $S_{\cap^-}^{met}$, and respectively point to the plus and minus sides of $S_{\cap^-}^{met}$; the integral domains $\partial V_{\cap^+}^{met}$ and ∂V_{0-}^{mat} respectively represent the metallic outer boundary corresponding to $\partial V_{\cap^-}^{mat}$ and the material inner boundary corresponding to ∂V_{0-}^{mat} ; the $\hat{n}_{V^{mat}}$ is the normal vector of ∂V^{mat} , and points to the interior of V^{mat} ; the various Green's functions are the environment Green's functions used in the Part I of this paper [6]. The other symbols in (41.1), (42.1), and (42.2) can be similarly explained.

2) The GHP and GET corresponding to the "Huygens' boundary" which is selected as metallic boundary

If the "Huygens' boundary" is selected as whole metallic boundary $L^{met} \cup S^{met} \cup \partial V^{met}$, the incident field GHP can be mathematically written as the following (41.2) based on the conclusion given in the Part I of this paper [6]:

$$\begin{cases} \text{ext } D^{\text{5y3}} : 0 \\ \text{int } V^{\text{mat}} : 0 \\ \text{int } V^{\text{mat}} : \vec{F}^{\text{inc}} \end{cases} = - \begin{bmatrix} \hat{e}_{l} \lim_{\vec{r}'' \to \vec{r}'} \oint_{C(\vec{r}')} \vec{H}^{\text{inc}}(\vec{r}'') \cdot d\vec{l}'' * \vec{G}_{en}^{JF}(\vec{r}', \vec{r}) \end{bmatrix}_{L^{\text{met}}} \\ + \begin{bmatrix} \hat{e}_{l} \lim_{\vec{r}'' \to \vec{r}'} \oint_{C(\vec{r}')} \vec{E}^{\text{inc}}(\vec{r}'') \cdot d\vec{l}'' * \vec{G}_{en}^{MF}(\vec{r}', \vec{r}) \end{bmatrix}_{L^{\text{met}}} \\ + \begin{bmatrix} \left(\hat{n}_{s_{en}^{\text{met}}} \times \vec{H}^{\text{inc}} \right) * \vec{G}_{en}^{JF} + \left(\vec{E}^{\text{inc}} \times \hat{n}_{s_{en}^{\text{met}}} \right) * \vec{G}_{en}^{MF}} \end{bmatrix}_{s_{en}^{\text{met}}} \\ + \begin{bmatrix} \left(\hat{n}_{s_{en}^{\text{met}}} \times \vec{H}^{\text{inc}} \right) * \vec{G}_{en}^{JF} + \left(\vec{E}^{\text{inc}} \times \hat{n}_{s_{en}^{\text{met}}} \right) * \vec{G}_{en}^{MF}} \end{bmatrix}_{s_{en}^{\text{met}}} \\ + \begin{bmatrix} \left(\hat{n}_{V_{en}^{\text{met}}} \times \vec{H}^{\text{inc}} \right) * \vec{G}_{en}^{JF} + \left(\vec{E}^{\text{inc}} \times \hat{n}_{V_{en}^{\text{met}}} \right) * \vec{G}_{en}^{MF}} \end{bmatrix}_{s_{en}^{\text{met}}} \\ = \begin{bmatrix} \left(\hat{n}_{V_{en}^{\text{met}}} \times \vec{H}^{\text{inc}} \right) * \vec{G}_{en}^{JF} + \left(\vec{E}^{\text{inc}} \times \hat{n}_{V_{en}^{\text{met}}} \right) * \vec{G}_{en}^{MF}} \end{bmatrix}_{c_{V}^{\text{met}}} \end{aligned}$$

$$(41.2)$$

where the second equality is due to that the incident sources don't distribute on L^{met} , S^{met} , and ∂V^{met} ; the mathematical formulation of the GHP corresponding to metallic scattering field is as follows:

$$\begin{array}{rcl} \exp D^{\text{sys}} & : & \vec{F}_{met}^{\text{sca}} \\ \inf V^{mat} & : & \vec{F}_{sca}^{\text{sca}} \\ \inf V^{met} & : & 0 \end{array} \} = & \begin{bmatrix} \hat{e}_{l} \lim_{\vec{r}' \to \vec{r}'} \oint_{C(\vec{r}'')} \vec{H}_{met}^{\text{sca}}(\vec{r}'') \cdot d\vec{l}'' * \vec{G}_{en}^{JF}(\vec{r}', \vec{r}) \end{bmatrix}_{L^{met}} \\ & - \begin{bmatrix} \hat{e}_{l} \lim_{\vec{r}' \to \vec{r}'} \oint_{C(\vec{r}'')} \vec{E}_{met}^{\text{sca}}(\vec{r}'') \cdot d\vec{l}'' * \vec{G}_{en}^{MF}(\vec{r}', \vec{r}) \end{bmatrix}_{L^{met}} \\ & + \begin{bmatrix} (\hat{n}_{s_{+}^{met}} \times \vec{H}_{met}^{\text{sca}}) * \vec{G}_{en}^{JF} + (\vec{E}_{met}^{\text{sca}} \times \hat{n}_{s_{+}^{met}}^{MF}) * \vec{G}_{en}^{MF} \end{bmatrix}_{s_{+}^{met}} \\ & + \begin{bmatrix} (\hat{n}_{s_{+}^{met}} \times \vec{H}_{met}^{\text{sca}}) * \vec{G}_{en}^{JF} + (\vec{E}_{met}^{\text{sca}} \times \hat{n}_{s_{+}^{met}}^{MF}) * \vec{G}_{en}^{MF} \end{bmatrix}_{\mathcal{O}_{+}^{met}} \\ & + \begin{bmatrix} (\hat{n}_{v_{+}^{met}} \times \vec{H}_{met}^{\text{sca}}) * \vec{G}_{en}^{JF} + (\vec{E}_{met}^{\text{sca}} \times \hat{n}_{v_{+}^{met}}^{MF}) * \vec{G}_{en}^{MF} \end{bmatrix}_{\mathcal{O}_{+}^{met}} \\ & = \begin{bmatrix} \vec{J}^{SL} * \vec{G}_{en}^{JF} \end{bmatrix}_{L^{met}} + \begin{bmatrix} \vec{J}^{SS} * \vec{G}_{en}^{JF} \end{bmatrix}_{s^{met}} \\ & + \begin{bmatrix} (\hat{n}_{v_{+}^{met}} \times \vec{H}_{met}^{\text{sca}}) * \vec{G}_{en}^{JF} + (\vec{E}_{met}^{\text{sca}} \times \hat{n}_{v_{+}^{met}}^{MF}) * \vec{G}_{en}^{MF} \end{bmatrix}_{\mathcal{O}_{+}^{met}} \end{aligned}$$

where the second equality is due to that there doesn't exist metal-based scattering magnetic current on L^{met} and S^{met} ; the mathematical formulation of the GHP corresponding to material scattering field is as follows:

$$\left. \left. \begin{array}{l} \operatorname{ext} D^{\operatorname{sys}} : & 0 \\ \operatorname{int} V^{\operatorname{mat}} : & 0 \\ \operatorname{int} V^{\operatorname{mat}} : & \vec{F}_{\operatorname{mat}}^{\operatorname{sca}} \right\} \right\} = - \left[\hat{e}_{l} \lim_{\vec{r}' \to \vec{r}'} \oint_{C(\vec{r}')} \vec{H}_{\operatorname{mat}}^{\operatorname{sca}}(\vec{r}'') \cdot d\vec{l}'' * \vec{G}_{en}^{JF}(\vec{r}', \vec{r}) \right]_{l^{\operatorname{met}}} \\ + \left[\hat{e}_{l} \lim_{\vec{r}' \to \vec{r}'} \oint_{C(\vec{r}')} \vec{E}_{\operatorname{mat}}^{\operatorname{sca}}(\vec{r}'') \cdot d\vec{l}'' * \vec{G}_{en}^{MF}(\vec{r}', \vec{r}) \right]_{l^{\operatorname{met}}} \\ + \left[\left(\hat{n}_{S_{e}^{\operatorname{met}}} \times \vec{H}_{\operatorname{mat}}^{\operatorname{sca}} \right) * \vec{G}_{en}^{JF} + \left(\vec{E}_{\operatorname{sca}} \times \hat{n}_{S_{e}^{\operatorname{met}}}^{MF} \right) * \vec{G}_{en}^{MF} \right]_{S_{e}^{\operatorname{met}}} \\ + \left[\left(\hat{n}_{S_{e}^{\operatorname{met}}} \times \vec{H}_{\operatorname{mat}}^{\operatorname{sca}} \right) * \vec{G}_{en}^{JF} + \left(\vec{E}_{\operatorname{sca}}^{\operatorname{sca}} \times \hat{n}_{S_{e}^{\operatorname{met}}}^{MF} \right) * \vec{G}_{en}^{MF} \right]_{S_{e}^{\operatorname{met}}} \\ + \left[\left(\hat{n}_{V_{e}^{\operatorname{met}}} \times \vec{H}_{\operatorname{mat}}^{\operatorname{sca}} \right) * \vec{G}_{en}^{JF} + \left(\vec{E}_{\operatorname{sca}}^{\operatorname{sca}} \times \hat{n}_{V_{e}^{\operatorname{met}}}^{MF} \right) * \vec{G}_{en}^{MF} \right]_{S_{e}^{\operatorname{met}}} \\ = \left[\left(\hat{n}_{V_{e}^{\operatorname{met}}} \times \vec{H}_{\operatorname{mat}}^{\operatorname{sca}} \right) * \vec{G}_{en}^{JF} + \left(\vec{E}_{\operatorname{sca}}^{\operatorname{sca}} \times \hat{n}_{V_{e}^{\operatorname{met}}}^{MF} \right) * \vec{G}_{en}^{MF} \right]_{\widetilde{\mathcal{O}}_{e}^{\operatorname{met}}} \\ \left. \left. \left(\hat{n}_{V_{e}^{\operatorname{met}}} \times \vec{H}_{\operatorname{mat}}^{\operatorname{sca}} \right) * \vec{G}_{en}^{JF} + \left(\vec{E}_{\operatorname{sca}}^{\operatorname{sca}} \times \hat{n}_{V_{e}^{\operatorname{met}}} \right) * \vec{G}_{en}^{MF} \right]_{\widetilde{\mathcal{O}}_{e}^{\operatorname{met}}} \right]_{\widetilde{\mathcal{O}}_{e}^{\operatorname{met}}} \\ \end{array} \right]_{\widetilde{\mathcal{O}}_{en}^{\operatorname{met}}}$$

where the second equality is due to that there doesn't exist material-based scattering current on L^{met} , S^{met} , and ∂V^{met} .

3) The GHP and GET corresponding to the "Huygens' boundary" which is selected as system boundary: Topological additivity

The summation of GHP (41.1) and (41.2) is the following incident field GHP (41'):

$$\begin{array}{ll} \operatorname{ext} D^{\operatorname{sys}} &: & 0\\ \operatorname{int} V^{mat} &: & \vec{F}^{\operatorname{inc}}\\ \operatorname{int} V^{met} &: & \vec{F}^{\operatorname{inc}} \end{array} \right\} = & \left[\left(\hat{n}_{V_{-}^{mat}} \times \vec{H}^{\operatorname{inc}} \right) * \vec{G}_{en}^{JF} + \left(\vec{E}^{\operatorname{inc}} \times \hat{n}_{V_{-}^{mat}} \right) * \vec{G}_{en}^{MF} \right]_{\partial V_{0}^{met}} \\ & + \left[\left(\hat{n}_{V_{-}^{met}} \times \vec{H}^{\operatorname{inc}} \right) * \vec{G}_{en}^{JF} + \left(\vec{E}^{\operatorname{inc}} \times \hat{n}_{V_{-}^{met}} \right) * \vec{G}_{en}^{MF} \right]_{\partial V_{0}^{met}} \\ & = & \left[\left(\hat{n}_{D_{-}^{\operatorname{cys}}} \times \vec{H}^{\operatorname{inc}} \right) * \vec{G}_{en}^{JF} + \left(\vec{E}^{\operatorname{inc}} \times \hat{n}_{D_{-}^{\operatorname{cys}}} \right) * \vec{G}_{en}^{MF} \right]_{\partial V_{0}^{met}} \cup \mathcal{U}_{0}^{met}} \\ \end{array}$$

where the first equality is due to (4), (10), and that $\hat{n}_{V_{1}^{met}} = -\hat{n}_{V_{1}^{met}}$ on ∂V_{1}^{met} , and that \vec{F}^{inc} is continuous on $\partial V_{1}^{met_{-}}$; in the right-hand side of second equality, integral domain $\partial V_{0}^{met} \cup \partial V_{0}^{met}$ is just the closed surface part of whole system boundary ∂D^{sys} , and $\hat{n}_{D_{2}^{sys}}$ is the inward normal vector of surface $\partial V_{0}^{met} \cup \partial V_{0}^{met}$.

The summation of the material scattering field GHP (42.1)& (42.4) and the metallic scattering field GHP (42.2)&(42.3) is

$$\begin{cases} \text{ext } D^{\text{sys}} : F^{\text{sca}} \\ \text{int } V^{\text{mat}} : 0 \\ \text{int } V^{\text{met}} : 0 \end{cases} \\ = \left[\left(\hat{n}_{V_{+}^{\text{max}}} \times \vec{H}^{\text{sca}} \right) * \vec{G}_{en}^{JF} + \left(\vec{E}^{\text{sca}} \times \hat{n}_{V_{+}^{\text{max}}} \right) * \vec{G}_{en}^{MF} \right]_{\partial V_{0+}^{\text{max}}} \\ + \left[\left(\hat{n}_{V_{+}^{\text{met}}} \times \vec{H}^{\text{sca}} \right) * \vec{G}_{en}^{JF} + \left(\vec{E}^{\text{sca}} \times \hat{n}_{V_{+}^{\text{met}}} \right) * \vec{G}_{en}^{MF} \right]_{\partial V_{0+}^{\text{met}}} \\ + \left[\vec{J}_{0}^{SS} * \vec{G}_{en}^{JF} \right]_{S_{0}^{\text{met}}} + \left[\vec{J}_{0}^{SL} * \vec{G}_{en}^{JF} \right]_{L_{0}^{\text{met}}} \\ = \left[\left(\left(\hat{n}_{D_{+}^{\text{sys}}} \times \vec{H}^{\text{sca}} \right) * \vec{G}_{en}^{JF} + \left(\vec{E}^{\text{sca}} \times \hat{n}_{D_{+}^{\text{sys}}} \right) * \vec{G}_{en}^{MF} \right]_{\partial V_{0+}^{\text{met}}} \\ + \left[\vec{J}_{0}^{SS} * \vec{G}_{en}^{JF} \right]_{S_{0}^{\text{met}}} + \left[\vec{J}_{0}^{SL} * \vec{G}_{en}^{JF} \right]_{L_{0}^{\text{met}}} \end{aligned}$$

$$(42')$$

where $\hat{n}_{D_0^{\text{res}}}$ is the outward normal vector of $\partial V_0^{\text{mat}} \cup \partial V_0^{\text{met}}$.

The above (41') and (42') are just the incident field GHP and the total scattering field GHP corresponding to "Huygens' boundary" ∂D^{sys} . Obviously, they satisfy GET and the topological additivity introduced in Part I.

B. Generalized Franz-Harrington formulation and artificial extinction theorem

The summation of incident field GHP (41') and scattering field GHP (42') gives the following GFHF of internal incident field and external scattering field.

$$\begin{array}{l} \exp D^{sys} : & -\vec{F}^{sca} \\ \inf V^{mat} : & \vec{F}^{inc} \\ \inf V^{met} : & \vec{F}^{inc} \end{array} \right\} = \begin{bmatrix} \vec{J}_{0}^{ES} * \vec{G}_{en}^{JF} + \vec{M}_{0}^{ES} * \vec{G}_{en}^{MF} \end{bmatrix}_{\vec{e}_{0}^{mat}} (43) \\ & - \begin{bmatrix} \vec{J}_{0}^{SS} * \vec{G}_{en}^{JF} \end{bmatrix}_{S_{0}^{met} \cup \vec{e}_{0}^{Met}} - \begin{bmatrix} \vec{J}_{0}^{SL} * \vec{G}_{en}^{JF} \end{bmatrix}_{I_{0}^{met}} \end{array}$$

Following the ideas of Part I, the following *piecewise Green's functions* are proposed to derive so-called *artificial extinction theorem* corresponding to internal total field.

$$\tilde{\tilde{G}}_{sys}^{JF}(\vec{r}',\vec{r}) \triangleq \begin{cases} \tilde{G}_{mat}^{JF}(\vec{r}',\vec{r}) &, (\vec{r}' \in clV^{mat}, \vec{r} \in clV^{mat}) \\ 0 &, (\vec{r}' \in clV^{mat}, \vec{r} \in extV^{mat}) \end{cases} (44.1) \\ \tilde{G}_{en}^{JF}(\vec{r}',\vec{r}) &, (\vec{r}' \in extV^{mat}) \end{cases} \\ \tilde{\tilde{G}}_{sys}^{MF}(\vec{r}',\vec{r}) \triangleq \begin{cases} \tilde{G}_{mat}^{MF}(\vec{r}',\vec{r}) &, (\vec{r}' \in clV^{mat}, \vec{r} \in clV^{mat}) \\ 0 &, (\vec{r}' \in clV^{mat}, \vec{r} \in extV^{mat}) \end{cases} (44.2) \\ \tilde{G}_{en}^{MF}(\vec{r}',\vec{r}) &, (\vec{r}' \in extV^{mat}) \end{cases}$$

where \ddot{G}_{mat}^{JF} and \ddot{G}_{mat}^{MF} are the Green's functions corresponding to the material part of EM system. Based on above (44) and the results given in Part I, the following artificial extinction theorem for internal total field exists:

$$\begin{cases} \text{ext } D^{\text{sys}} : 0 \\ \text{int } V^{\text{mat}} : \vec{F}^{\text{tot}} \\ \text{int } V^{\text{met}} : 0 \end{cases} = \begin{bmatrix} \vec{J}^{\text{EL}} * \tilde{G}^{\text{JF}}_{\text{sys}} \end{bmatrix}_{L_{\cap}^{\text{met}}} + \begin{bmatrix} \vec{J}_{\cap}^{\text{ES}} * \tilde{G}^{\text{JF}}_{\text{sys}} \end{bmatrix}_{S_{\cap}^{\text{met}} \cup \partial V_{\cap}^{\text{met}}} (45) \\ + \begin{bmatrix} \vec{J}_{0}^{\text{ES}} * \tilde{G}^{\text{JF}}_{\text{sys}} + \vec{M}_{0}^{\text{ES}} * \tilde{G}^{\text{MF}}_{\text{sys}} \end{bmatrix}_{\partial V_{\cap}^{\text{met}}} \end{cases}$$

In fact, the above (45) can be equivalently rewritten as follows:

$$\begin{array}{ll} \operatorname{ext} D^{\operatorname{sys}} & : & 0\\ \operatorname{int} V^{\operatorname{mat}} & : & \vec{F}^{\operatorname{tot}} \\ \operatorname{int} V^{\operatorname{met}} & : & \vec{F}^{\operatorname{tot}} \end{array} \right\} = \begin{bmatrix} \vec{J}_{\cap}^{\operatorname{SL}} * \tilde{\tilde{G}}_{\operatorname{sys}}^{\operatorname{JF}} \\ + \begin{bmatrix} \vec{J}_{0}^{\operatorname{SS}} * \tilde{\tilde{G}}_{\operatorname{sys}}^{\operatorname{JF}} \\ \end{bmatrix}_{z_{\cap}^{\operatorname{met}}} + \begin{bmatrix} \vec{J}_{0}^{\operatorname{SS}} * \tilde{\tilde{G}}_{\operatorname{sys}}^{\operatorname{JF}} \\ \end{bmatrix}_{z_{\cap}^{\operatorname{met}}} (45')$$

)

because of (36.1), (38.1), and that $\vec{F}^{tot} \equiv 0$ on $int V^{met}$.

Following the ideas of Part I, the following piecewise delta Green's functions are proposed:

$$\Delta \tilde{G}_{sys}^{IF}(\vec{r}',\vec{r}) \triangleq \tilde{G}_{sys}^{IF}(\vec{r}',\vec{r}) - \tilde{G}_{en}^{IF}(\vec{r}',\vec{r}) \\ = \begin{cases} \tilde{G}_{aat}^{IF}(\vec{r}',\vec{r}) - \tilde{G}_{en}^{IF}(\vec{r}',\vec{r}) &, (\vec{r}' \in clV^{mat}, \vec{r} \in clV^{mat}) \\ - \tilde{G}_{en}^{IF}(\vec{r}',\vec{r}) &, (\vec{r}' \in clV^{mat}, \vec{r} \in extV^{mat}) \\ 0 &, (\vec{r}' \in extV^{mat}) \end{cases}$$
(46.1)
$$\Delta \tilde{G}_{sys}^{MF}(\vec{r}',\vec{r}) \triangleq \tilde{G}_{sys}^{MF}(\vec{r}',\vec{r}) - \tilde{G}_{en}^{MF}(\vec{r}',\vec{r}) \\ = \begin{cases} \tilde{G}_{mat}^{MF}(\vec{r}',\vec{r}) - \tilde{G}_{en}^{MF}(\vec{r}',\vec{r}) &, (\vec{r}' \in clV^{mat}, \vec{r} \in clV^{mat}) \\ - \tilde{G}_{en}^{MF}(\vec{r}',\vec{r}) &, (\vec{r}' \in clV^{mat}, \vec{r} \in extV^{mat}) \\ 0 &, (\vec{r}' \in extV^{mat}) \end{cases}$$
(46.2)

and then the following GFHF (47) of scattering field can be obtained:

0

$$\begin{array}{l} \operatorname{ext} D^{sys} & : \quad \vec{F}^{sca} \\ \operatorname{int} V^{mat} & : \quad \vec{F}^{sca} \\ \operatorname{int} V^{met} & : \quad \vec{F}^{sca} \end{array} \right\} = \begin{bmatrix} \vec{J}^{SL} * \tilde{\vec{G}}^{JF}_{sys} \end{bmatrix}_{L^{met}} + \begin{bmatrix} \vec{J}^{SS} * \tilde{\vec{G}}^{JF}_{sys} \end{bmatrix}_{S^{met} \cup \partial V^{met}} (47) \\ + \begin{bmatrix} \vec{J}^{ES} * \Delta \tilde{\vec{G}}^{JF}_{sys} + \vec{M}^{ES}_{0} * \Delta \tilde{\vec{G}}^{MF}_{sys} \end{bmatrix}_{\partial V^{met}}$$

based on (43) and (45').

C. Summary

In summary, above GHP, GET, and GFHF of metal-material combined system are formally identical to the inhomogeneous anisotropic lossy material system given in Part I, and the former satisfies the same topological additivity as the latter, i.e.,

Scattering field GHP/GET of metal- material combined system

- Scattering field GHP/GET of metallic subsystem
- + Scattering field GHP/GET of material subsystem
- \sum_{ξ} Scattering field GHP/GET of metallic line L_{ξ}^{met}
- + \sum_{ζ} Scattering field GHP/GET of metallic surface S_{ζ}^{met}
- + \sum_{v} Scattering field GHP/GET of metallic body V_v^{met}
- + \sum_{v} Scattering field GHP/GET of material body V_{v}^{mat}

(48.1)

and

Incident field GHP/GET of metal- material combined system

- Incident field GHP/GET of metallic subsystem
- + Incident field GHP/GET of material subsystem
- \sum_{ξ} Incident field GHP/GET of metallic line L_{ξ}^{met}
- + \sum_{ζ} Incident field GHP/GET of metallic surface S_{ζ}^{met} + \sum_{υ} Incident field GHP/GET of metallic body V_{υ}^{met}
- + \sum_{v} Incident field GHP/GET of material body V_{v}^{mat}

(48.2)

The GFHF of metal-material combined system

- = The GFHF of metallic subsystem + The GFHF of material subsystem
- \sum_{ξ} The GFHF of metallic line L_{ξ}^{met} (48.3)

+
$$\sum_{\zeta}$$
 The GFHF of metallic surface S_{ζ}^{met}

+
$$\sum_{n}$$
 The GFHF of metallic body V_{p}^{met}

+ \sum_{v} The GFHF of material body V_{v}^{mat}

As the typical engineering applications, the above GFHF is applied to construct the CM of metal-material combined system in the following Secs. VI and VII. In the following Secs. VI and VII, the environment is restricted to being VACUUM, and then the various environment Green's functions become free-space Green's functions, and the mathematical formulations of these free-space Green's functions can be found in [8].

VI. APPLICATION OF GFHF: TO CONSTRUCT HARRINGTON'S CM OF METAL-MATERIAL COMBINED SYSTEM

For metallic system, Harrington et al. [11] developed a mathematical scheme to construct CM by using SEFIE-MoM (surface electric field integral equation based method of moments). For isotropic material system, Harrington et al. constructed some kinds of CM by using VIE-MoM (volume integral equation based MoM) [12] and SIE-MoM (surface integral equation based MoM, also known as PMCHWT-based MoM) [5]. The physical essence of *Harrington's CM* is to construct a series of orthogonal modes which have ability to orthogonalize objective EM power, for example:

• For metallic system, Harrington's SEFIE-based CM [11] orthogonalizes the following objective power:

$$(1/2) \left\langle \vec{J}^{SL}, \vec{E}^{inc} \right\rangle_{L^{met}} + (1/2) \left\langle \vec{J}^{SS}, \vec{E}^{inc} \right\rangle_{S^{met} \cup \partial V^{met}}$$
(49)

where the inner product is defined as $\langle \vec{f}, \vec{g} \rangle_{\Omega} \triangleq \int_{\Omega} \vec{f}^* \cdot \vec{g} \, d\Omega$.

· For homogeneous or inhomogeneous isotropic material system, Harrington's VIE-based CM [12] orthogonalizes the following objective power:

$$(1/2) \left\langle \vec{J}^{SV}, \vec{E}^{inc} \right\rangle_{V^{mat}} + (1/2) \left\langle \vec{M}^{SV}, \vec{H}^{inc} \right\rangle_{V^{mat}}$$
(50)

· For homogeneous isotropic material system, Harrington's PMCHWT-based CM [5] orthogonalizes the following power:

$$-(1/2)\left\langle \vec{J}^{ES}, \vec{E}^{inc} \right\rangle_{\partial V^{mat}} - (1/2)\left\langle \vec{M}^{ES}, \vec{H}^{inc} \right\rangle_{\partial V^{mat}}$$
(51)

where the minus signs originate from that the equivalent surface currents in [5] are $\{-\vec{J}^{ES}, -\vec{M}^{ES}\}$.

Recently, [13] proved that the objective powers orthogonalized by VIE-based CM and PMCHWT-based CM are identical to each other, i.e.,

$$\frac{1}{2} \left\langle \vec{J}^{SV}, \vec{E}^{inc} \right\rangle_{V^{mat}} + \frac{1}{2} \left\langle \vec{M}^{SV}, \vec{H}^{inc} \right\rangle_{V^{mat}} = -\frac{1}{2} \left\langle \vec{J}^{ES}, \vec{E}^{inc} \right\rangle_{\partial V^{mat}} - \frac{1}{2} \left\langle \vec{M}^{ES}, \vec{H}^{inc} \right\rangle_{\partial V^{mat}}$$
(52)

and

when material system is homogeneous isotropic. By directly combining Harrington's SEFIE-based and PMCHWT-based schemes, [14] constructed the SEFIE-PMCHWT-based CM of the metallic body which was completely coated by a homogeneous isotropic lossless dielectric medium.

In this section, Harrington's CM will be further generalized to the metal-material combined system whose metallic part can be line or surface or body and material part can be inhomogeneous anisotropic lossy material body. The reason to call the CM constructed below as "Harrington's CM" is that the CM orthogonalizes the following objective power operator:

$$P_{met-mat sys}^{Harrington} = \frac{1}{2} \left\langle \vec{J}^{SL} \oplus \vec{J}^{SS}, \vec{E}^{inc} \right\rangle_{L^{met} \cup S^{met} \cup \partial V^{met}} + \frac{1}{2} \left\langle \vec{J}^{SV}, \vec{E}^{inc} \right\rangle_{V^{mat}} + \frac{1}{2} \left\langle \vec{M}^{SV}, \vec{H}^{inc} \right\rangle_{V^{mat}}$$
(53)

by following Harrington's ideas in [11] and [12]. The subscript " $_{met-mat sys}$ " in $P_{met-mat sys}^{Harrington}$ is to emphasize that the power corresponds to metal-material combined system. The symbol " \oplus " in $\langle \vec{J}^{SL} \oplus \vec{J}^{SS}, \vec{E}^{inc} \rangle_{L^{met} \cup S^{met} \cup S^{met}}$ is defined as follows:

$$\left\langle \vec{J}^{SL} \oplus \vec{J}^{SS}, \vec{E}^{inc} \right\rangle_{L^{met} \cup S^{met} \cup \partial V^{met}} \triangleq \left\langle \vec{J}^{SL}, \vec{E}^{inc} \right\rangle_{L^{met}} + \left\langle \vec{J}^{SS}, \vec{E}^{inc} \right\rangle_{S^{met} \cup \partial V^{met}}$$
(54)

and the reason to utilize " \oplus " instead of "+" is that the dimensions of line current \vec{J}^{SL} and surface current \vec{J}^{SS} are different from each other.

A. Power characteristic of operator (53)

The power operator $P_{met-mat sys}^{Harrington}$ in (53) can be equivalently rewritten as follows:

$$\begin{split} P_{\text{met-mat sys}}^{\text{Harrington}} &= \frac{1}{2} \left\langle \vec{J}^{\text{SL}} \oplus \vec{J}^{\text{SS}}, \vec{E}^{\text{inc}} \right\rangle_{L^{\text{met}} \cup S^{\text{met}} \cup \mathcal{E}^{\text{Versef}}} + \frac{1}{2} \left\langle \vec{J}^{\text{SV}}, \vec{E}^{\text{inc}} \right\rangle_{V^{\text{met}}} + \frac{1}{2} \left\langle \vec{M}^{\text{SV}}, \vec{H}^{\text{inc}} \right\rangle_{V^{\text{met}}} \\ &+ (1/2) \left\langle \vec{H}^{\text{inc}}, \vec{M}^{\text{SV}} \right\rangle_{V^{\text{met}}} - (1/2) \left\langle \vec{M}^{\text{SV}}, \vec{H}^{\text{inc}} \right\rangle_{V^{\text{met}}} \\ &= \frac{1}{2} \left\langle \vec{J}^{\text{SL}} \oplus \vec{J}^{\text{SS}}, \vec{E}^{\text{inc}} \right\rangle_{L^{\text{met}} \cup S^{\text{met}} \cup \mathcal{E}^{\text{Versef}}} + \frac{1}{2} \left\langle \vec{J}^{\text{SV}}, \vec{E}^{\text{inc}} \right\rangle_{V^{\text{met}}} + \frac{1}{2} \left\langle \vec{H}^{\text{inc}}, \vec{M}^{\text{SV}} \right\rangle_{V^{\text{met}}} \\ &+ j \operatorname{Im} \left\{ \left\langle \vec{M}^{\text{SV}}, \vec{H}^{\text{inc}} \right\rangle_{V^{\text{met}}} \right\} \\ &= -\frac{1}{2} \left\langle \vec{J}^{\text{SL}} \oplus \vec{J}^{\text{SS}}, \vec{E}^{\text{sca}} \right\rangle_{L^{\text{met}} \cup S^{\text{met}} \cup \mathcal{E}^{\text{Versef}}} - \frac{1}{2} \left\langle \vec{J}^{\text{SV}}, \vec{E}^{\text{sca}} \right\rangle_{V^{\text{met}}} - \frac{1}{2} \left\langle \vec{H}^{\text{sca}}, \vec{M}^{\text{SV}} \right\rangle_{V^{\text{met}}} \\ &+ (1/2) \left\langle \vec{J}^{\text{SV}}, \vec{E}^{\text{tot}} \right\rangle_{V^{\text{met}}} + (1/2) \left\langle \vec{H}^{\text{tot}}, \vec{M}^{\text{SV}} \right\rangle_{V^{\text{met}}} \\ &+ j \operatorname{Im} \left\{ \left\langle \vec{M}^{\text{SV}}, \vec{H}^{\text{inc}} \right\rangle_{V^{\text{met}}} \right\} \end{split}$$

$$(53')$$

In (53'), the first equality is due to that $\langle \vec{H}^{inc}, \vec{M}^{SV} \rangle_{V^{mut}} = \langle \vec{M}^{SV}, \vec{H}^{inc} \rangle_{V^{mut}}^*$; the second equality is because of that $C - C^* = j2 \operatorname{Im} \{C\}$ for any complex scalar *C*; the third equality is based on the tangential electric field boundary condition on metallic boundary and that $\vec{F}^{inc} = \vec{F}^{tot} - \vec{F}^{sca}$ on V^{mat} .

Based on complex Poynting's theorem [4], constitutive relationship, and that $\Delta \ddot{\mu}$ is real symmetrical, the following relations can be derived:

$$-\frac{1}{2} \left\langle \vec{J}^{SL} \oplus \vec{J}^{SS}, \vec{E}^{sca} \right\rangle_{L^{met} \cup S^{met} \cup \vec{e}V^{met}} - \frac{1}{2} \left\langle \vec{J}^{SV}, \vec{E}^{sca} \right\rangle_{V^{mat}} - \frac{1}{2} \left\langle \vec{H}^{sca}, \vec{M}^{SV} \right\rangle_{V^{mat}}$$

$$= P_{met-mat \ sys}^{sca,rad} + j \ P_{met-mat \ sys}^{sca,sto, field}$$
(55.1)

$$(1/2)\langle \vec{J}^{SV}, \vec{E}^{iot} \rangle_{V^{mat}} + (1/2)\langle \vec{H}^{iot}, \vec{M}^{SV} \rangle_{V^{mat}} = P_{met-mat\,sys}^{tot,loss,mat} + j P_{met-mat\,sys}^{tot,sto,mat}$$

$$(55.2)$$

$$\operatorname{Im}\left\{\langle \vec{M}^{SV}, \vec{H}^{inc} \rangle_{V^{mat}}\right\} = -\omega \left[\langle \Delta \ddot{\mu} \cdot \vec{H}^{inc}, \vec{H}^{inc} \rangle_{V^{mat}} + \operatorname{Re}\left\{\langle \Delta \ddot{\mu} \cdot \vec{H}^{sca}, \vec{H}^{inc} \rangle_{V^{mat}}\right\}\right]$$

$$(55.3)$$

where

$$\sum_{met-mat sys}^{sca,rad} = (1/2) \bigoplus_{S_{ac}} \left[\vec{E}^{sca} \times \left(\vec{H}^{sca} \right)^{*} \right] \cdot d\vec{S}$$
(56.1)

$$\sum_{met-mat sys}^{sca,sto,field} = 2\omega \left(W_{met-mat sys;m}^{sca,sto,field} - W_{met-mat sys;e}^{sca,sto,field} \right)$$
(56.2)

$$P_{met-mat \ sys}^{tot, loss, mat} = (1/2) \left\langle \ddot{\sigma} \cdot \vec{E}^{tot}, \vec{E}^{tot} \right\rangle_{V^{mat}}$$
(56.3)

$$P_{met-mat \ sys}^{tot, sto, mat} = 2\omega \Big(W_{met-mat \ sys;m}^{tot, sto, mat} - W_{met-mat \ sys;e}^{tot, sto, mat} \Big)$$
(56.4)

in which S_{∞} is a spherical surface at infinity, and

$$W_{met-mat sys;m}^{sca,sto,field} = (1/4) \left\langle \vec{H}^{sca}, \mu_0 \vec{H}^{sca} \right\rangle_{\mathbb{R}^3}$$
(57.1)

$$W_{met-mat sys;e}^{sca,sto,field} = (1/4) \langle \varepsilon_0 E^{sca}, E^{sca} \rangle_{\mathbb{R}^3}$$
(57.2)

$$W_{met-mat\ sys;m}^{tot,sto,mat} = (1/4) \langle H^{tot}, \Delta \ddot{\mu} \cdot H^{tot} \rangle_{V^{mat}}$$
(57.3)

$$W_{met-mat}^{tot,sto,mat} = (1/4) \left\langle \Delta \vec{\varepsilon} \cdot \vec{E}^{tot}, \vec{E}^{tot} \right\rangle_{V^{mat}}$$
(57.4)

In (56.1), the superscript "*sca*, *rad*" means that $P_{met-mat sys}^{sca, rad}$ is the radiated power carried by scattering field; in (56.2), the superscript "*sca*, *sto*, *field*" and subscript "*m/e*" mean that $W_{met-mat sys,m/e}^{sca, sto}$, *field*" and subscript "*m/e*" mean that $W_{met-mat sys,m/e}^{sca, sto}$, *field*" and subscript "*tot*, *loss*, *mat*" means that $P_{met-mat sys}^{rot, loss,mat}$ is the magnetic/electric energy stored in scattering field; in (56.3), the superscript "*tot*, *loss*, *mat*" means that $P_{met-mat sys}^{rot, loss,mat}$ is the lossy power due to the interaction between total electric field and material; in (56.4), the superscript "*tot*, *sto*, *mat*" and subscript "*m/e*" mean that $W_{met-mat sys,m/e}^{tot, sto,mat}$ " is the magnetization/polarization energy due to the interaction between total magnetic/electric field and material. In (57.3) and (57.4), $\Delta \mu = \mu - \tilde{I} \mu_0$ and $\Delta \bar{\varepsilon} = \bar{\varepsilon} - \tilde{I} \varepsilon_0$.

Inserting (55) into the last equality of (53'), the power characteristic of operator $P_{met-mat sys}^{Harrington}$ is exhibited as below:

$$P_{met-mat sys}^{Harrington} = P_{met-mat sys}^{sca,rad} + P_{met-mat sys}^{tot Joss,mat} + j \left(P_{met-mat sys}^{sca,sto,field} + P_{met-mat sys}^{tot,sto,mat} \right) -j\omega \left[\left\langle \Delta \ddot{\mu} \cdot \vec{H}^{inc}, \vec{H}^{inc} \right\rangle_{V^{mat}} + \operatorname{Re}\left\{ \left\langle \Delta \ddot{\mu} \cdot \vec{H}^{sca}, \vec{H}^{inc} \right\rangle_{V^{mat}} \right\} \right]$$
(58)

B. Line-surface formulation of operator (53)

Based on the same process as deriving the (64.1) and (64.2) in the Part I of this paper, the following relations corresponding to the material body shown in Fig. 1 can be derived:

$$\left\langle \vec{J}^{EL} \oplus \vec{J}^{ES}, \vec{E}^{inc} \right\rangle_{\vec{c}V^{max}} = -j\omega \left\langle \vec{H}^{iot}, \mu_0 \vec{H}^{inc} \right\rangle_{V^{max}} + j\omega \left\langle \varepsilon_0 \vec{E}^{iot}, \vec{E}^{inc} \right\rangle_{V^{max}} - \left\langle \vec{J}^{SV}, \vec{E}^{inc} \right\rangle_{V^{max}}$$

$$(59.1)$$

$$\left\langle \vec{M}^{EL} \oplus \vec{M}^{ES}, \vec{H}^{inc} \right\rangle_{\vec{c}V^{max}} = -j\omega \left\langle \vec{H}^{iot}, \mu_0 \vec{H}^{inc} \right\rangle_{V^{max}} - j\omega \left\langle \varepsilon_0 \vec{E}^{iot}, \vec{E}^{inc} \right\rangle_{V^{max}} - \left\langle \vec{M}^{SV}, \vec{H}^{inc} \right\rangle_{V^{max}}$$

$$(59.2)$$

The summation of (59.1) and (59.2) gives that

$$\left\langle \vec{J}^{SV}, \vec{E}^{inc} \right\rangle_{V^{mat}} + \left\langle \vec{M}^{SV}, \vec{H}^{inc} \right\rangle_{V^{mat}}$$

$$= -\left\langle \vec{J}^{EL} \oplus \vec{J}^{ES}, \vec{E}^{inc} \right\rangle_{\partial V^{mat}} - \left\langle \vec{M}^{EL} \oplus \vec{M}^{ES}, \vec{H}^{inc} \right\rangle_{\partial V^{mat}}$$

$$= -\left\langle \vec{J}^{SL}_{\cap} \oplus \left(\vec{J}^{SS}_{\cap} + \vec{J}^{ES}_{0} \right), \vec{E}^{inc} \right\rangle_{I_{\cap}^{met} \cup \delta V_{\cap}^{met} \cup \partial V_{\cap}^{mat}} - \left\langle \vec{M}^{ES}_{0}, \vec{H}^{inc} \right\rangle_{\partial V_{0}^{mat}}$$

$$(60)$$

where the second equality is based on (14), (31), (36), and (38). Inserting (60) into (53), it is obtained that

$$\begin{split} P_{met-mat \ sys}^{Harrington} \\ &= -(1/2) \Big\langle \vec{J}_{0}^{SL} \oplus \vec{J}_{0}^{SS}, \vec{E}^{sca} \Big\rangle_{t_{0}^{met} \cup S_{0}^{met} \cup \partial V_{0}^{met}} \\ &+ (1/2) \Big\langle \vec{J}_{\cap}^{SL} \oplus \vec{J}_{\cap}^{SS}, \vec{E}^{inc} \Big\rangle_{t_{\cap}^{met} \cup S_{\cap}^{met} \cup \partial V_{\cap}^{met}} \\ &- (1/2) \Big\langle \vec{J}_{\cap}^{SL} \oplus \left(\vec{J}_{\cap}^{SS} + \vec{J}_{0}^{SS} \right), \vec{E}^{inc} \Big\rangle_{t_{\cap}^{met} \cup S_{\cap}^{met} \cup \partial V_{\cap}^{met}} \\ &= -(1/2) \Big\langle \vec{J}_{0}^{SL} \oplus \vec{J}_{0}^{SS}, \vec{E}^{sca} \Big\rangle_{t_{0}^{met} \cup \partial V_{0}^{met}} \\ &- (1/2) \Big\langle \vec{J}_{0}^{SL} \oplus \vec{J}_{0}^{SS}, \vec{E}^{sca} \Big\rangle_{t_{0}^{met} \cup \partial V_{0}^{met}} \\ &- (1/2) \Big\langle \vec{J}_{0}^{ES}, \vec{E}^{inc} \Big\rangle_{\partial V_{0}^{mat}} - (1/2) \Big\langle \vec{M}_{0}^{ES}, \vec{H}^{inc} \Big\rangle_{\partial V_{0}^{met}} \end{split}$$

$$(53")$$

where the first equality is based on (15)-(16) and electric field tangential boundary condition; the second equality is obvious. By utilizing the GFHF given in (43), the line-surface formulation of power operator $P_{met-mat yy}^{Harrington}$ can be expressed as follows:

$$P_{met-mat}^{Harrington} = (1/2) \Big\langle \vec{J}_0^{SL} \oplus \vec{J}_0^{SS} , j\omega\mu_0 \mathcal{L}_0 \Big(\vec{J}_0^{SL} \oplus \vec{J}_0^{SS} - \vec{J}_0^{ES} \Big) - \mathcal{K}_0 \Big(\vec{M}_0^{ES} \Big) \Big\rangle_{L_0^{met} \cup \mathcal{S}_0^{met} - (1/2) \Big\langle \vec{M}_0^{ES} , -j\omega\varepsilon_0 \mathcal{L}_0 \Big(\vec{M}_0^{ES} \Big) - \mathcal{K}_0 \Big(\vec{J}_0^{SL} \oplus \vec{J}_0^{SS} - \vec{J}_0^{ES} \Big) \Big\rangle_{\mathcal{V}_0^{met}}$$

$$- (1/2) \Big\langle \vec{M}_0^{ES} , -j\omega\varepsilon_0 \mathcal{L}_0 \Big(\vec{M}_0^{ES} \Big) - \mathcal{K}_0 \Big(\vec{J}_0^{SL} \oplus \vec{J}_0^{SS} - \vec{J}_0^{ES} \Big) \Big\rangle_{\mathcal{V}_0^{met}}$$

$$(53''')$$

where [5], [8]

$$\mathcal{L}_{0}\left(\vec{X}\right) \triangleq \left(1 + \frac{1}{k_{0}^{2}} \nabla \nabla \cdot \right)_{\Pi} G_{0}\left(\vec{r}, \vec{r}'\right) \vec{X}\left(\vec{r}'\right) d\Pi' \qquad (61.1)$$

$$\mathcal{K}_{0}\left(\vec{X}\right) \triangleq \int_{\Pi} \left[\nabla G_{0}\left(\vec{r},\vec{r}'\right)\right] \times \vec{X}\left(\vec{r}'\right) d\Pi'$$
(61.2)

and $G_0(\vec{r},\vec{r}') = e^{-ik_0|\vec{r}-\vec{r}'|}/4\pi|\vec{r}-\vec{r}'|$, and $k_0 = \omega\sqrt{\mu_0\varepsilon_0}$. The subscript "-" used in integral domain ∂V_{0-}^{mat} is to emphasize that the integral is done on the internal surface of boundary ∂V_0^{mat} , because $\mathcal{K}_0(\vec{C}_0^{ES})$ is discontinuous on the two sides of ∂V_0^{mat} . The reason to call (53") as line-surface formulation is that all arguments in this formulation are line or surface currents.

C. Discretization of operator (53"")

In this subsection, the operator (53") is transformed from current space to expansion vector space at first, and then the equivalent electric and magnetic currents are related to each other in expansion vector space [13].

From current space to expansion vector space

To discretize operator (53"'), the currents $\vec{J}_{0/1}^{SL}$, \vec{J}_{0}^{SS} , \vec{J}_{0}^{ES} , and \vec{M}_{0}^{ES} are expanded in terms of proper basis functions as

$$\vec{J}_{0/\cap}^{SL}(\vec{r}) = \sum_{\xi=1}^{\Xi_{0/\cap}^{SL}} a_{\xi}^{\bar{j}_{0/\cap}^{SL}} \vec{b}_{\xi}^{\bar{j}_{0/\cap}^{SL}}(\vec{r}) = \vec{B}^{\bar{j}_{0/\cap}^{SL}} \cdot \vec{a}^{\bar{j}_{0/\cap}^{SL}} , \quad \left(\vec{r} \in L_{0/\cap}^{met}\right)$$
(62.1)

$$\vec{J}_{0|\uparrow}^{SS}(\vec{r}) = \sum_{\xi=1}^{\Xi} \left\{ \vec{a}_{\xi}^{JSS} \vec{b}_{\xi}^{JSS} \left(\vec{r} \right) = \vec{B}^{JSS}_{0|\uparrow} \cdot \vec{a}^{JSS}_{0|\uparrow} , \quad \left(\vec{r} \in S_{0|\uparrow}^{met} \bigcup \partial V_{0|\uparrow}^{met} \right) \quad (62.2)$$

$$\vec{C}_{0}^{ES}(\vec{r}) = \sum_{\xi=1}^{\Xi^{C_{0}}} a_{\xi}^{\bar{c}_{0}^{ES}} \vec{b}_{\xi}^{\bar{c}_{0}^{ES}}(\vec{r}) = \vec{B}^{\bar{c}_{0}^{ES}} \cdot \vec{a}^{\bar{c}_{0}^{ES}} , \quad \left(\vec{r} \in \partial V_{0}^{mat}\right)$$
(62.3)

where C = J, M, and

$$\overline{B}^{x} = \begin{bmatrix} \overline{b}_{1}^{x} & , & \overline{b}_{2}^{x} & , & \cdots & , & \overline{b}_{\Xi^{x}}^{x} \end{bmatrix}$$
(63.1)

$$\overline{a}^{x} = \begin{bmatrix} a_{1}^{x} & a_{2}^{x} & \cdots & a_{\Xi^{x}}^{x} \end{bmatrix}^{T}$$
(63.2)

for any $X = \vec{J}_{0|\cap}^{SL}, \vec{J}_{0|\cap}^{SS}, \vec{J}_{0}^{ES}, \vec{M}_{0}^{ES}$. The symbol " \cdot " represents the matrix multiplication, and the superscript "T" in (63.2) represents the transpose of matrix. In addition, it must be EMPHASIZED that: $\vec{b}_{\xi}^{\vec{M}_{0}^{SS}}(\vec{r}) = 0$ for any $\vec{r} \in \partial V_{0}^{mat} \cap S^{met}$, because of the tangential boundary condition of the total electric field on S^{met} ; $[\hat{n}_{\rightarrow mat}(\vec{r}) \times \hat{e}_{l}(\vec{r})] \cdot \vec{b}_{\xi}^{\vec{M}_{0}^{SS}}(\vec{r}) = 0$ for any $\vec{r} \in \partial V_{0}^{mat} \cap L^{met}$, because of the tangential boundary condition of the total electric field on t to tal electric field on L^{met} .

Inserting (62) into (53"), the objective power $P_{met-mat sys}^{Harrington}$ is discretized to the following matrix form:

$$P_{met-mat \ sys}^{Harrington} = \left(\overline{a}_{met-mat \ sys}^{\{J_{0}^{SL}, J_{0}^{SS}, J_{0}^{ES}, J_{0}^{SL}, J_{0}^{SS}, M_{0}^{ES}\}} \right)^{H} \\ \cdot \overline{P}_{met-mat \ sys}^{\{J_{0}^{SL}, J_{0}^{SS}, J_{0}^{ES}, J_{0}^{SL}, J_{0}^{SL}, J_{0}^{SL}, M_{0}^{SS}\}} \cdot \overline{a}_{met-mat \ sys}^{\{J_{0}^{SL}, J_{0}^{SS}, J_{0}^{SL}, J_{0}^{SL}, M_{0}^{ES}\}}$$
(64)

where superscript "H" represents transpose conjugate, and

$$\bar{p}_{met-mat sys}^{[\bar{I}_{0}^{st},\bar{J}_{0$$

in which the elements of various submatrices are as follows:

$$p_{\xi\xi}^{\tilde{j}_{0}^{Y}\tilde{j}_{0}^{Z}} = j\omega\mu_{0} \left(1/2\right) \left\langle \vec{b}_{\xi}^{\tilde{j}_{0}^{Y}}, \mathcal{L}_{0}\left(\vec{b}_{\zeta}^{\tilde{j}_{0}^{Z}}\right) \right\rangle_{L_{0}^{met} \cup \delta_{0}^{met} \cup \partial V_{0}^{met}}$$
(66.1)

$$p_{\xi\zeta}^{j_{0}^{v}J_{0}^{Es}} = - j\omega\mu_{0} (1/2) \left\langle \vec{b}_{\xi}^{j_{0}^{v}}, \mathcal{L}_{0}(\vec{b}_{\zeta}^{J_{0}^{Es}}) \right\rangle_{L_{0}^{met} \cup S_{0}^{met} \cup \partial V_{0}^{met}}$$
(66.2)

$$p_{\xi\zeta}^{\bar{J}_{0}^{v}\bar{M}_{0}^{ES}} = - \qquad (1/2) \left\langle \vec{b}_{\xi}^{\bar{J}_{0}^{Y}} , \mathcal{K}_{0} \left(\vec{b}_{\zeta}^{\bar{M}_{0}^{ES}} \right) \right\rangle_{L_{0}^{met} \cup S_{0}^{met} \cup \partial V_{0}^{met}} \tag{66.3}$$

$$p_{\xi\zeta}^{j_{0}^{ES}j_{0}^{Z}} = - j\omega\mu_{0} \left(1/2\right) \left\langle \vec{b}_{\xi}^{j_{0}^{ES}}, \mathcal{L}_{0}\left(\vec{b}_{\zeta}^{j_{0}^{Z}}\right) \right\rangle_{\partial V_{0}^{mat}}$$
(66.4)

$$p_{\xi\xi}^{j_0^{ES}\bar{j}_0^{ES}} = j\omega\mu_0 \left(1/2\right) \left\langle \vec{b}_{\xi}^{j_0^{ES}}, \mathcal{L}_0\left(\vec{b}_{\zeta}^{j_0^{ES}}\right) \right\rangle_{\partial V_0^{mat}}$$
(66.5)

$$p_{\xi\xi}^{J_{0}^{ES}M_{0}^{ES}} = (1/2) \left\langle \vec{b}_{\xi}^{J_{0}^{ES}}, \mathcal{K}_{0} \left(\vec{b}_{\zeta}^{M_{0}^{ES}} \right) \right\rangle_{\partial V_{0-}^{max}}$$
(66.6)

$$p_{\zeta\zeta}^{\tilde{M}_{0}^{ES}\tilde{M}_{0}^{ES}} = j\omega\varepsilon_{0} (1/2) \left\langle \vec{b}_{\zeta}^{\tilde{M}_{0}^{ES}}, \mathcal{L}_{0}\left(\vec{b}_{\zeta}^{\tilde{M}_{0}^{ES}}\right) \right\rangle_{\partial V_{0}^{mut}}$$
(66.7)

$$p_{\xi\zeta}^{\vec{\mu}_{0}^{ES}\vec{j}_{0}^{Z}} = (1/2) \left\langle \vec{b}_{\xi}^{\vec{M}_{0}^{ES}} , \mathcal{K}_{0} \left(\vec{b}_{\zeta}^{j_{0}^{Z}} \right) \right\rangle_{\partial V_{0}^{mat}}$$
(66.8)

$$p_{\xi\xi}^{\tilde{M}_{0}^{ES} J_{0}^{ES}} = - \qquad (1/2) \left\langle \vec{b}_{\xi}^{\tilde{M}_{0}^{ES}} , \mathcal{K}_{0} \left(\vec{b}_{\zeta}^{\tilde{J}_{0}^{ES}} \right) \right\rangle_{\tilde{c}V_{0-}^{mat}} \tag{66.9}$$

for any Y, Z = SL, SS, where the subscript "–" used in integral domain ∂V_{0-}^{mat} is to emphasize that the integral is done on the internal surface of boundary ∂V_0^{mat} .

To relate equivalent electric and magnetic currents in expansion vector space

It has been pointed out in [13] that: the equivalent electric and magnetic currents depend on each other, and it is an indispensable step for CM theory to relate equivalent electric and magnetic currents; if the equivalent electric and magnetic currents are not properly related to each other, some spurious modes will be generated. In the following parts of this subsection, the transformations between equivalent electric and magnetic currents are established by employing formulation (20) and artificial extinction theorem (45').

The equivalent electric current and equivalent magnetic current on material boundary satisfy the following relations:

$$\partial V_{0}^{mat} : \vec{J}_{0}^{ES} \times \hat{n}_{\rightarrow mat} = \left\{ \begin{bmatrix} \vec{J}_{\cap}^{SL} * \tilde{\vec{G}}_{sys}^{IH} \end{bmatrix}_{L_{\cap}^{mat}}^{\tan} + \begin{bmatrix} \vec{J}_{\cap}^{SS} * \tilde{\vec{G}}_{sys}^{IH} \end{bmatrix}_{S_{\cap}^{mat} \cup \partial V_{\cap}^{mat}}^{\tan} + \begin{bmatrix} \vec{J}_{0}^{ES} * \tilde{\vec{G}}_{sys}^{IH} \end{bmatrix}_{\partial V_{0}^{mat}}^{\tan} \right\}$$

$$\partial V_{0}^{mat} : \hat{n}_{\rightarrow mat} \times \vec{M}_{0}^{ES} = \left\{ \begin{bmatrix} \vec{J}_{\cap}^{SL} * \tilde{\vec{G}}_{sys}^{IE} \end{bmatrix}_{L_{\cap}^{mat}}^{\tan} + \begin{bmatrix} \vec{J}_{\cap}^{SS} * \tilde{\vec{G}}_{sys}^{IE} \end{bmatrix}_{\partial V_{0}^{mat}}^{\tan} \right\}$$

$$+ \begin{bmatrix} \vec{J}_{0}^{ES} * \tilde{\vec{G}}_{sys}^{IE} + \vec{M}_{0}^{ES} * \tilde{\vec{G}}_{sys}^{IE} \end{bmatrix}_{\partial V_{0}^{mat}}^{\tan}$$

$$+ \begin{bmatrix} \vec{J}_{0}^{ES} * \tilde{\vec{G}}_{sys}^{IE} + \vec{M}_{0}^{ES} * \tilde{\vec{G}}_{sys}^{IE} \end{bmatrix}_{\partial V_{0}^{mat}}^{\tan}$$

$$(67.2)$$

as illustrated in (20) and (45'). If the (69.2) is tested by using basis functions set $\{\vec{b}_{\xi}^{j_{0}^{ES}}\}$, then the expansion vector $\vec{a}^{j_{0}^{ES}}$ can be expressed in terms of other expansion vectors as the following transformation:

$$\overline{a}^{\overline{j}_{0}^{ES}} = \overline{\overline{T}}_{met-mat sys}^{\{\overline{j}_{0}^{EL}, \overline{j}_{0}^{SS}, \overline{M}_{0}^{ES}\} \to \overline{j}_{0}^{ES}} \cdot \left[\overline{a}^{\overline{j}_{0}^{SL}} \\ \overline{a}^{\overline{j}_{0}^{SS}} \\ \overline{a}^{\overline{M}_{0}^{ES}} \right]$$
(68)

where

$$\bar{\bar{T}}_{met-mat\,sys}^{\left\{\bar{j}_{0}^{SL},\bar{j}_{0}^{SS},\bar{M}_{0}^{ES}\right\}\to\bar{J}_{0}^{ES}} = \left(\bar{\bar{\Phi}}^{\bar{j}_{0}^{ES}\bar{j}_{0}^{ES}}_{\bar{j}_{0}^{ES}}\right)^{-1} \cdot \left[\bar{\bar{\Phi}}^{\bar{j}_{0}^{ES}\bar{j}_{0}^{SL}}_{\bar{j}_{0}^{EL}} - \bar{\bar{\Phi}}^{\bar{j}_{0}^{ES}\bar{j}_{0}^{SS}}_{\bar{j}_{0}^{E}} - \bar{\bar{\Phi}}^{\bar{j}_{0}^{ES}\bar{j}_{0}^{SS}}_{\bar{j}_{0}^{E}} - \bar{\bar{\Phi}}^{\bar{j}_{0}^{ES}\bar{j}_{0}^{SS}}_{\bar{j}_{0}^{E}}\right] (69)$$

in which the superscript "-1" represents the inverse of matrix, and the elements of various submatrices are as follows:

$$\phi_{\xi\zeta}^{\tilde{b}_{j_{0}^{LS}}^{JES}} = \left\langle \vec{b}_{\zeta}^{\tilde{j}_{0}^{ES}}, \left[\vec{b}_{\zeta}^{\tilde{j}_{0}^{ES}} * \tilde{\vec{G}}_{Sys}^{JE} \right]_{\tilde{c}V_{0}^{max}} \right\rangle_{\tilde{c}V_{0}^{max}}$$
(70.1)

$$\phi_{\zeta\zeta}^{\tilde{j}_{\zeta\zeta}^{IS}\tilde{j}_{\Omega}^{SL}} = -\left\langle \vec{b}_{\zeta}^{\tilde{j}_{0}^{ES}}, \left[\vec{b}_{\zeta}^{\tilde{j}_{\Omega}^{SL}} * \tilde{\vec{G}}_{sys}^{IE} \right]_{L_{\Omega}^{met}} \right\rangle_{\partial V_{0-}^{met}}$$
(70.2)

$$\phi_{\xi\xi}^{\tilde{b}_{1}^{J_{0}^{SS}}\tilde{j}_{0}^{SS}} = -\left\langle \vec{b}_{\xi}^{\tilde{J}_{0}^{ES}}, \left[\vec{b}_{\zeta}^{\tilde{J}_{0}^{SS}} * \tilde{\tilde{G}}_{sys}^{JE} \right]_{S_{0}^{met} \cup \partial V_{0}^{met}} \right\rangle_{\partial V_{0}^{met}}$$
(70.3)

$$\phi_{\xi\zeta}^{\tilde{\beta}_{0}^{T_{0}^{S}}\dot{M}_{0}^{ES}} = \left\langle \vec{b}_{\xi}^{\tilde{j}_{0}^{ES}}, \ \hat{n}_{\rightarrow mat} \times \vec{b}_{\zeta}^{\tilde{M}_{0}^{ES}} - \left[\vec{b}_{\zeta}^{\tilde{M}_{0}^{ES}} * \tilde{\vec{G}}_{sys}^{ME} \right]_{\partial V_{0}^{mat}} \right\rangle_{\partial V_{0}^{mat}}$$
(70.4)

where the subscript "–" used in integral domain ∂V_{0-}^{mat} is to emphasize that the integral is done on the internal surface of boundary ∂V_0^{mat} .

Inserting (68) into (64), the (64) becomes the following form:

$$P_{met-mat\ sys}^{Harrington} = \left(\overline{a}_{met-mat\ sys}^{\{\overline{j}_{0}^{SL}, \overline{j}_{0}^{SS}, \overline{j}_{\cap}^{SL}, \overline{j}_{\cap}^{SS}, \overline{M}_{0}^{ES}\}}\right)^{H} \cdot \overline{\overline{P}}_{met-mat\ sys}^{\{\overline{j}_{0}^{SL}, \overline{j}_{0}^{SS}, \overline{j}_{\cap}^{SL}, \overline{j}_{\cap}^{SS}, \overline{M}_{0}^{ES}\}} \cdot \overline{a}_{met-mat\ sys}^{\{\overline{j}_{0}^{SL}, \overline{j}_{O}^{SS}, \overline{j}_{\cap}^{SL}, \overline{j}_{O}^{SS}, \overline{M}_{0}^{ES}\}}$$

$$(71)$$

where

$$\begin{split} \overline{p}_{met-mat\,sys}^{[J_{met}^{st},J_{0}^{ss},J_{1}^{ss},J_{0}^{ss},M_{0}^{ss}]} = \begin{bmatrix} \overline{\overline{I}} & 0 & 0 \\ 0 & \overline{\overline{I}} & 0 \\ 0 & 0 & \overline{\overline{T}}^{[J_{1}^{st},J_{0}^{ss},M_{0}^{ss}] \to J_{0}^{ss}} \\ 0 & 0 & \overline{\overline{T}}^{[J_{1}^{st},J_{0}^{ss},M_{0}^{ss}] \to J_{0}^{ss}} \\ 0 & 0 & \overline{\overline{T}} \end{bmatrix} \cdot \overline{P}_{met-mat\,sys}^{[J_{met}^{ss},J_{0}^{ss},J_{0}^{ss},J_{0}^{ss},J_{0}^{ss},J_{0}^{ss},M_{0}^{ss}]} \cdot \overline{P}_{0}^{[J_{1}^{st},J_{0}^{ss},M_{0}^{ss}]} \\ 0 & 0 & \overline{\overline{T}} \end{bmatrix} \\ \overline{a}_{met-mat\,sys}^{[J_{0}^{ss},J_{0}^{ss},J_{0}^{ss},J_{0}^{ss},M_{0}^{ss}]} = \begin{bmatrix} \overline{a}_{J_{0}^{ss}}^{J_{0}^{ss}} \\ \overline{a}_{\overline{J}_{0}^{ss}}^{J_{0}^{ss}} \end{bmatrix} \end{split}$$
(72.1)

In (72.2),

$$\bar{a}^{\{\bar{I}^{SL}_{\cap},\bar{J}^{SS}_{\cap},\bar{M}^{ES}_{0}\}} = \begin{bmatrix} \bar{a}^{\bar{I}^{SL}_{\cap}} \\ \bar{a}^{\bar{I}^{SS}_{\cap}} \\ \bar{a}^{\bar{M}^{ES}_{0}} \end{bmatrix}$$
(72.3)

Similarly to establishing (68) by testing (67.2) with $\{\vec{b}_{\xi}^{j_0^{5}}\}$, the following transformation can be easily established:

$$\overline{a}^{\vec{M}_{0}^{ES}} = \overline{T}_{met-mat\,sys}^{[\vec{J}_{0}^{ES},\vec{J}_{\cap}^{SL},\vec{J}_{\cap}^{SS}] \to \vec{M}_{0}^{ES}} \cdot \begin{bmatrix} \overline{a}^{\vec{J}_{0}^{ES}} \\ \overline{a}^{\vec{J}_{\cap}^{SL}} \\ \overline{a}^{\vec{J}_{\cap}^{SL}} \end{bmatrix}$$
(73)

by testing (67.1) with basis functions set $\{\vec{b}_{\xi}^{\vec{M}_{0}^{ES}}\}$. Inserting (73) into (64), the (64) becomes the following form:

$$P_{met-mat\ sys}^{Harrington} = \left(\overline{a}_{met-mat\ sys}^{\{j_{SL}^{SL}, j_{O}^{SL}, j_{O}^{$$

where

$$\begin{split} \overline{p}_{met-mat\,sys}^{[J_{0}^{ss},J_{0}^{ss},J_{1}^{s$$

In (75.2),

$$\overline{a}^{\{\overline{j}_{0}^{ES},\overline{j}_{\cap}^{SL},\overline{j}_{\cap}^{SS}\}} = \begin{bmatrix} \overline{a}^{\overline{j}_{0}^{ES}} \\ \overline{a}^{\overline{j}_{\cap}^{SL}} \\ \overline{a}^{\overline{j}_{\cap}^{SS}} \end{bmatrix}$$
(75.3)

D. Harrington's CM orthogonalizing operator (53)

Taking matrix form (71) as an example, the Harrington's CM of metal-material combined system is constructed as below. The power matrix $\overline{P}_{met-mat\,sys}^{[J_{3L}^{(J)}, J_{1}^{(S)}, M_{0}^{(S)}]}$ can be decomposed as

$$\overline{\bar{P}}_{met-mat \ sys}^{[J_0^{sL}, J_0^{sS}, J_0^{sL}, J_0^{sS}, M_0^{ES}]} = \overline{\bar{P}}_{met-mat \ sys;+}^{[J_0^{sL}, J_0^{sS}, J_0^{sL}, J_0^{SS}, J_0^{sL}, J_0^{SS}, J_0^{sL}, J_0^{SS}, J_0^{sL}, J_0^{SS}, M_0^{ES}]} + j \ \overline{\bar{P}}_{met-mat \ sys;+}^{[J_0^{sL}, J_0^{sS}, J_0^{sL}, J_0^{SS}, M_0^{SS}]}$$
(76)

where [13]

$$\overline{P}_{met-mat sys}^{[j_{0}^{sL}, j_{0}^{SL}, j_{1}^{SL}, j_{0}^{SL}, j_{0}^{SL}, j_{0}^{SL}, j_{0}^{SL}, j_{0}^{SL}, j_{1}^{SL}, j_{1}^{SL}, j_{0}^{SL}, j_{0}^$$

Based on Harrington's classical method [5], [11], [12], the CM can be obtained by solving characteristic equation

$$\begin{split} & \overline{\overline{P}}_{met-mat}^{[j_0^{\text{SL}}, j_0^{\text{SS}}, j_0^{\text{SL}}, j_0^{\text{SS}}, M_0^{\text{SS}}]} \cdot \overline{a}_{met-mat}^{[J_0^{\text{SL}}, j_0^{\text{SS}}, j_0^{\text{SL}}, J_0^{\text{SL}}, j_0^{\text{SL}}, M_0^{\text{SS}}]} \\ & = \lambda_{met-mat} \operatorname{sys}_{s;\xi} \overline{\overline{P}}_{met-mat}^{[j_0^{\text{SL}}, j_0^{\text{SL}}, j_0^{\text{SL}}, j_0^{\text{SL}}, J_0^{\text{SL}}, M_0^{\text{SS}}]} \cdot \overline{a}_{met-mat}^{[J_0^{\text{SL}}, J_0^{\text{SL}}, J_0^{\text{SL}}, M_0^{\text{SS}}]} \end{split}$$
(78)

VII. APPLICATION OF GFHF: TO CONSTRUCT THE ELECTROMAGNETIC-POWER-BASED CM OF METAL-MATERIAL COMBINED SYSTEM

In papers [15]-[17], the electromagnetic-power-based (EMP-based) CM of metal-material combined system was constructed, and the material sub-system was restricted to being homogeneous and isotropic. In this section, some results obtained in [15]-[17] are generalized to the metal-material combined system whose material sub-system is inhomogeneous, anisotropic, LOSSLESS, and NON-MAGNETIC. At the same time, a new EMP-based CM set, optimally radiative intrinsically resonant CM (OptRadIntResCM) set, is proposed here.

A. Various powers

Based on the conclusions given in papers [13] and [18] and

the above Sec. VII, when the permeability of a EM system is μ_0 , the input power $P_{met-mat sys}^{inp}$ (i.e. the power done by incident fields on scattering currents) equals to the Harrington's power P_mat_mat_sys et-mat svs

Then, taking the matrix form (71) as an example, the matrix form of $P_{met-mat,sys}^{inp}$ is as follows:

$$P_{met-mat\ sys}^{inp} = \left(\overline{a}_{met-mat\ sys}^{\{\overline{j}_{0}^{SL}, \overline{j}_{0}^{SL}, \overline{j}_{1}^{SL}, \overline{j}_{1}^{SL}, \overline{j}_{1}^{SL}, \overline{M}_{0}^{ES}\}}\right)^{H} \cdot \overline{P}_{met-mat\ sys}^{\{\overline{j}_{0}^{SL}, \overline{j}_{0}^{SL}, \overline{j}_{1}^{SL}, \overline{j}_{1}^{SL}, \overline{M}_{0}^{ES}\}} \cdot \overline{a}_{met-mat\ sys}^{\{\overline{j}_{0}^{SL}, \overline{j}_{0}^{SL}, \overline{j}_{1}^{SL}, \overline{M}_{0}^{SL}\}}$$

$$(79)$$

and the radiated and reactive powers are as follows:

$$P_{met-mat \ sys}^{rad} = \operatorname{Re}\left\{P_{met-mat \ sys}^{inp}\right\}$$

$$= \left(\overline{a}_{met-mat \ sys}^{\{\overline{j}_{0}^{SL}, \overline{j}_{0}^{SS}, \overline{j}_{0}^{SL}, \overline{j}_{0}^{SS}, \overline{M}_{0}^{ES}\}}\right)^{H} \cdot \overline{P}_{met-mat \ sys;+}^{\{\overline{j}_{0}^{SL}, \overline{j}_{0}^{SS}, \overline{M}_{0}^{S}\}} \cdot \overline{a}_{met-mat \ sys}^{\{\overline{j}_{0}^{SL}, \overline{j}_{0}^{SS}, \overline{M}_{0}^{ES}\}} \cdot \overline{a}_{met-mat \ sys}^{\{\overline{j}_{0}^{SL}, \overline{j}_{0}^{SS}, \overline{M}_{0}^{ES}\}}$$

$$(80.1)$$

$$P_{met-mat \ sys}^{react} = \operatorname{Im}\left\{P_{met-mat \ sys}^{inp}\right\}$$

$$= \left(\overline{a}_{met-mat}^{[J_0^{SL}, J_0^{SS}, J_\cap^{SL}, J_\cap^{SS}, M_0^{ES}]}\right)^H \cdot \overline{p}_{met-mat}^{[J_0^{SL}, J_0^{SS}, J_\cap^{SL}, J_\cap^{SS}, M_0^{ES}]} \cdot \overline{a}_{met-mat}^{[J_0^{SL}, J_0^{SS}, J_\cap^{SL}, J_\cap^{SS}, M_0^{ES}]} \cdot \overline{a}_{met-mat}^{[J_0^{SL}, J_0^{SS}, J_\cap^{SL}, J_\cap^{SS}, M_0^{ES}]}$$

$$(80.2)$$

based on the results given in above Sec. VII.

B. Optimally radiative intrinsically resonant CM

In papers [18] and [19], the radiated power CM (RadCM) set was introduced, and it has ability to optimize radiated power. However, the RadCM set cannot guarantee the orthogonality of modal reactive powers. In paper [17], the intrinsically resonant CM (IntResCM) set was introduced, and it constitute the basis of whole intrinsic resonance space. However, the IntResCM set cannot guarantee that the IntResCMs can efficiently radiate EM energies.

Following the ideas of papers [17]-[19], a new EMP-based CM set, optimally radiative intrinsically resonant CM (OptRadIntResCM) set, is introduced in this section. The OptRadIntResCMs constitute a basis of whole intrinsic resonance space, and at the same time the most efficiently radiative modes can be found in the OptRadIntResCM set.

Intrinsically resonant CMs

Based on the paper [17], the IntResCMs can be obtained by solving the following equation:

$$\overline{\overline{P}}_{met-mat \ sys;-}^{[J_0^{SL},J_0^{SS},J_0^{SL},J_0^{SS},\tilde{M}_0^{ES}]} \cdot \overline{a}_{met-mat \ sys;ntr \ es;\xi}^{[J_0^{SL},J_0^{SS},J_0^{SL},J_0^{SS},\tilde{M}_0^{SS}]} = 0$$

$$(81)$$

From whole modal space to intrinsic resonance space

If we obtain $\Xi_{me-mat systum res}^{[j_0^m, j_0^m, j_0^m, M_0^R]}$ IntResCMs, then any intrinsically resonant mode $\overline{a}_{me-mat systum res}^{[j_0^m, j_0^m, J_0^m, M_0^R]}$ can be expanded in terms of IntResCM set as follows:

$$\overline{a}_{met-mat\ sys\ ;\ int\ res}^{\{j_0^{SL}, j_0^{SS}, j_1^{SL}, j_1^{SS}, j_1^{SL}, j_1^{SL}$$

$$\begin{split} & \overline{A}_{met-mat \ sys \ ; \ int \ res}^{\left\{j_{0}^{SL}, j_{0}^{SS}, j_{0}^{SL}, j_{0}^{SS}, \tilde{M}_{0}^{ES}\right\}}_{met-mat \ sys \ ; \ int \ res}} \begin{bmatrix} a_{1}^{\left\{j_{0}^{SL}, j_{0}^{SS}, j_{0}^{SL}, j_{0}^{SS}, \tilde{M}_{0}^{ES}\right\}}_{met-mat \ sys \ ; \ int \ res}; \overline{a}_{met-mat \ sys \ ; \ int \ res}^{\left\{j_{0}^{SL}, j_{0}^{SS}, j_{0}^{SL}, j_{0}^{SS}, \tilde{M}_{0}^{ES}\right\}}_{met-mat \ sys \ ; \ int \ res}; \overline{a}_{met-mat \ sys \ ; \ int \ res}^{\left\{j_{0}^{SL}, j_{0}^{SS}, j_{0}^{SL}, j_{0}^{SS}, \tilde{M}_{0}^{ES}\right\}}_{met-mat \ sys \ ; \ int \ res}; \overline{a}_{met-mat \ sys \ ; \ int \ res}^{\left\{j_{0}^{SL}, j_{0}^{SS}, j_{0}^{SL}, j_{0}^{SS}, \tilde{M}_{0}^{ES}\right\}} \end{bmatrix}$$
(83.1)
$$& = \begin{bmatrix} \alpha_{1}^{\left\{j_{0}^{SL}, j_{0}^{SS}, j_{0}^{SL}, j_{0}^{SS}, \tilde{M}_{0}^{ES}\right\}}_{met-mat \ sys \ ; \ int \ res}; \overline{a}_{met-mat \ sys \ ; \ int \ res}; \overline{a}_{met-mat \ sys \ ; \ int \ res}}^{\left\{j_{0}^{SL}, j_{0}^{SS}, j_{0}^{SL}, j_{0}^{SS}, \tilde{M}_{0}^{ES}\right\}}_{met-mat \ sys \ ; \ int \ res}; \overline{a}_{met$$

Inserting above (82) into the (80.1), we have that

$$P_{int\,res}^{rad} = \left(\overline{\alpha}_{int\,res}^{\{\overline{j}_0^{SL},\overline{j}_0^{SS},\overline{j}_0^{SL},\overline$$

where

where

$$\overline{P}_{met-mat\ sys\ ;\ +\ int\ res}^{\left[\overline{J}_{0}^{SL}, \overline{J}_{0}^{SS}, \overline{J}_{0}^{SL}, \overline{J}_{0}^{SS}, \overline{M}_{0}^{SS}\right]} = \left(\overline{A}_{met-mat\ sys\ ;\ +\ int\ res}^{\left[\overline{J}_{0}^{SL}, \overline{J}_{0}^{SS}, \overline{J}_{0}^{SL}, \overline{J}_{0}^{SS}, \overline{M}_{0}^{SS}\right]} + \overline{P}_{met-mat\ sys\ ;\ +}^{\left[\overline{J}_{0}^{SL}, \overline{J}_{0}^{SS}, \overline{J}_{0}^{SL}, \overline{J}_{0}^{SS}, \overline{M}_{0}^{SS}\right]} + \overline{A}_{met-mat\ sys\ ;\ int\ res}^{\left[\overline{J}_{0}^{SL}, \overline{J}_{0}^{SS}, \overline{J}_{0}^{SL}, \overline{J}_{0}^{SS}, \overline{M}_{0}^{SS}\right]}$$

$$(85)$$

Normalized radiated powers of intrinsically resonant modes

Following the normalization way proposed in papers [18] and [19], the normalized $P_{int res}^{rad}$ is as follows:

$$\begin{split} \tilde{P}_{int\,res}^{rad} &= \frac{P_{int\,res}^{rad}}{\left(\overline{\alpha}_{i_{0}}^{\left\{J_{0}^{SL},J_{0}^{SS},J_{0}^{SL},J_{0}^{SS},M_{0}^{ES}\right\}}\right)^{H} \cdot \overline{\mathbb{C}}_{met-mat\,sys\,;\,inr\,es}^{\left\{J_{0}^{SL},J_{0}^{SS},J_{0}^{SL},J_{0}^{SS},J_{0}^{SL},J_{0}^{SS},M_{0}^{ES}\right\}} \cdot \overline{\alpha}_{met-mat\,sys\,;\,inr\,es}^{\left\{J_{0}^{SL},J_{0}^{SS},J_{0}^{SL},J_{0}^{SS},M_{0}^{ES}\right\}} \\ &= \frac{\left(\overline{\alpha}_{i_{0}}^{\left\{J_{0}^{SL},J_{0}^{SS},J_{0}^{SL},J_{0}^{SS},M_{0}^{SS}\right\}}\right)^{H} \cdot \overline{\mathbb{P}}_{met-mat\,sys\,;\,inr\,es}^{\left\{J_{0}^{SL},J_{0}^{SS},J_{0}^{SL},J_{0}^{SS},M_{0}^{SS}\right\}} + \overline{\alpha}_{met-mat\,sys\,;\,inr\,es}^{\left\{J_{0}^{SL},J_{0}^{SS},J_{0}^{SL},J_{0}^{SS},M_{0}^{SS}\right\}} \\ &= \frac{\left(\overline{\alpha}_{i_{0}}^{\left\{J_{0}^{SL},J_{0}^{SS},J_{0}^{SL},J_{0}^{SS},M_{0}^{SS}\right\}}\right)^{H} \cdot \overline{\mathbb{P}}_{met-mat\,sys\,;\,inr\,es}^{\left\{J_{0}^{SL},J_{0}^{SS},J_{0}^{SL},J_{0}^{SS},M_{0}^{SS}\right\}} + \overline{\alpha}_{met-mat\,sys\,;\,inr\,es}^{\left\{J_{0}^{SL},J_{0}^{SS},M_{0}^{SS}\right\}} \\ &\left(\overline{\alpha}_{met-mat\,sys\,;\,inr\,res}^{\left\{J_{0}^{SL},J_{0}^{SS},M_{0}^{SS}\right\}}\right)^{H} \cdot \overline{\mathbb{P}}_{met-mat\,sys\,;\,inr\,es}^{\left\{J_{0}^{SL},J_{0}^{S},M_{0}^{SS}\right\}} \cdot \overline{\alpha}_{met-mat\,sys\,;\,inr\,res}^{\left\{J_{0}^{SL},J_{0}^{SS},M_{0}^{SS}\right\}} \\ &\left(\overline{\alpha}_{met-mat\,sys\,;\,inr\,res}^{\left\{J_{0}^{SL},J_{0}^{SS},M_{0}^{SS}\right\}}\right)^{H} \cdot \overline{\mathbb{P}}_{met-mat\,sys\,;\,inr\,res}^{\left\{J_{0}^{SL},J_{0}^{S},M_{0}^{SS}\right\}} \cdot \overline{\alpha}_{met-mat\,sys\,;\,inr\,res}^{\left\{J_{0}^{SL},J_{0}^{S},M_{0}^{SS}\right\}} \\ &\left(\overline{\alpha}_{met-mat\,sys\,;\,inr\,res}^{\left\{J_{0}^{SL},J_{0}^{S},M_{0}^{SS}\right\}}\right)^{H} \cdot \overline{\mathbb{P}}_{met-mat\,sys\,;\,inr\,res}^{\left\{J_{0}^{SL},J_{0}^{S},M_{0}^{SS}\right\}} \cdot \overline{\alpha}_{met-mat\,sys\,;\,inr\,res}^{\left\{J_{0}^{SL},J_{0}^{S},M_{0}^{SS}\right\}} \\ &\left(\overline{\alpha}_{met-mat\,sys\,;\,inr\,res}^{\left\{J_{0}^{SL},J_{0}^{S},M_{0}^{SS}\right\}}\right)^{H} \cdot \overline{\mathbb{P}}_{met-mat\,sys\,;\,inr\,res}^{\left\{J_{0}^{SL},J_{0}^{S},M_{0}^{SS}\right\}} \\ &\left(\overline{\alpha}_{met-mat\,sys\,;\,inr\,res}^{\left\{J_{0}^{SL},J_{0}^{S},M_{0}^{SS}\right\}}\right)^{H} \cdot \overline{\mathbb{P}}_{met-mat\,sys\,;\,inr\,res}^{\left\{J_{0}^{SL},J_{0}^{S},M_{0}^{SS}\right\}} \\ &\left(\overline{\alpha}_{met-mat\,sys\,;\,inr\,res}^{\left\{J_{0}^{SL},J_{0}^{S},M_{0}^{SS}\right\}}\right)^{H} \cdot \overline{\mathbb{P}}_{met-mat\,sys\,;\,inr\,res}^{\left\{J_{0}^{SL},J_{0}^{SL},J_{0}^{S},M_{0}^{SS}\right\}} \\ &\left(\overline{\alpha}_{met-mat\,sys\,;\,inr\,res}^{\left\{J_{0}^{SL},J_{0}^{S},M_{0$$

where

$$\begin{split} & \left[\overline{C}_{\{J_{0}^{SL}, J_{0}^{SS}, \overline{J}_{0}^{SL}, \overline{J}_{0}^{SS}, \overline{M}_{0}^{ES} \} \right] \\ & = \left(\overline{A}_{met-mat}^{\{\overline{j}_{0}^{SL}, \overline{j}_{0}^{SS}, \overline{J}_{0}^{SL}, \overline{j}_{0}^{SS}, \overline{M}_{0}^{ES} \} \right)^{H} \cdot \overline{C}_{met-mat}^{\{\overline{j}_{0}^{SL}, \overline{j}_{0}^{SS}, \overline{J}_{0}^{SL}, \overline{J}_{0}^{SS}, \overline{M}_{0}^{ES} \} \cdot \overline{A}_{met-mat}^{\{\overline{j}_{0}^{SL}, \overline{j}_{0}^{SS}, \overline{J}_{0}^{SL}, \overline{J}_{0}^{SS}, \overline{M}_{0}^{ES} \}$$

$$\end{split}$$

$$\end{split}$$

$$\begin{aligned} & \left(\overline{A}_{met-mat}^{\{\overline{j}_{0}^{SL}, \overline{j}_{0}^{SS}, \overline{J}_{0}^{SL}, \overline{J}_{0}^{SS}, \overline{M}_{0}^{ES} \} \right)^{H} \cdot \overline{C}_{met-mat}^{\{\overline{j}_{0}^{SL}, \overline{j}_{0}^{SS}, \overline{M}_{0}^{ES} \} \cdot \overline{A}_{met-mat}^{\{\overline{j}_{0}^{SL}, \overline{j}_{0}^{SS}, \overline{J}_{0}^{SL}, \overline{J}_{0}^{SS}, \overline{M}_{0}^{ES} \} \end{aligned}$$

and

$$\bar{\overline{C}}_{met-mat\ sys}^{\{\bar{j}_{0}^{SL},\bar{j}_{0}^{SS},\bar{J}_{\Omega}^{SL},\bar{J}_{\Omega}^{SS},\bar{M}_{0}^{ES}\}} = \begin{bmatrix} \bar{\overline{J}}_{0}^{SL} & 0 & 0 & 0 & 0 \\ 0 & \bar{\overline{J}}_{0}^{SS} & 0 & 0 & 0 \\ 0 & 0 & \bar{\overline{J}}_{\Omega}^{SL} & 0 & 0 \\ 0 & 0 & 0 & \bar{\overline{J}}_{\Omega}^{SS} & 0 \\ 0 & 0 & 0 & 0 & \bar{\overline{J}}_{\Omega}^{ES} \end{bmatrix}$$
(88)

In (88), the elements of various sub-matrices are as follows:

$$j_{0(\Gamma;\xi\xi}^{SL} = \frac{1}{2 \left\| L_{0(\Gamma)}^{met} \right\|} \left\langle \vec{b}_{\xi}^{j_{0(\Gamma)}^{SL}}, \vec{b}_{\zeta}^{j_{0(\Gamma)}^{SL}} \right\rangle_{L_{0(\Gamma)}^{met}}$$
(89.1)

$$j_{0/\Gamma;\xi\zeta}^{SS} = \frac{1}{2} \left\langle \vec{b}_{\xi}^{\tilde{j}_{0/\Gamma}^{SS}}, \ \vec{b}_{\zeta}^{\tilde{j}_{0/\Gamma}^{SS}} \right\rangle_{S_{0/\Gamma}^{med} \cup av_{0/\Gamma}^{med}}$$
(89.2)

$$m_{0;\xi\zeta}^{ES} = \frac{1}{2\eta_0^2} \left\langle \vec{b}_{\xi}^{\vec{M}_0^{ES}}, \ \vec{b}_{\zeta}^{\vec{M}_0^{ES}} \right\rangle_{\partial V_0^{mat}}$$
(89.3)

where the $\|L_{0/\Omega}^{met}\|$ is the length of $L_{0/\Omega}^{met}$, and the η_0 is wave impedance in vacuum.

Optimally radiative intrinsically resonant CM

Following the ideas of papers [18] and [19], the OptRadIntResCMs can be derived from solving the following generalized characteristic equation:

$$\overline{P}_{met-mat sys; int res; \xi}^{[j_{0}^{SL}, j_{0}^{SL}, j_{0}^$$

VIII. CONCLUSIONS

In this Part II, the formulations and conclusions given in previous Part I, which focuses on the EM system constructed by inhomogeneous anisotropic lossy material bodies, are generalized to metal-material combined EM system. The formulations appeared in both Part I and Part II are formally unified, and the conclusions in both Part I and Part II are consistent.

In previous Part I, it is pointed out that the GFHF of material system is the mathematical expression of SEP rather than the mathematical expression of GHP. In this Part II, it is found out that the GFHF of metal-material combined system is the mathematical expression of line-surface equivalence principle.

The values of GFHF are mainly manifested in that various fields are uniformly expressed in terms of an identical set of currents, and this feature is very valuable for many engineering applications, such as solving EM scattering problem and constructing CM set, and some typical applications are exhibited in this Part II.

ACKNOWLEDGEMENT

This work is dedicated to my mother for her constant understanding, support, and encouragement.

REFERENCES

- C. Huygens, *Traite de la Lumiere*, Leyeden, 1960. Translated into English by S. P. Thompson, London, 1912 and reprinted by the University of Chicago Press.
- [2] C. W. Oseen, "Uber die wechselwirkung zwischen zwei elektrischen dipolen und uber die drehung der polarisationsebene in kristallen und flussigkeiten," Annalen der Physik, vol. 48, pp. 1-56, 1915.
- [3] W. Franz, "Zur Formulierung des Huygensschen Prinzips," Zeitschrift fur Naturforschung, Band 3a, pp. 500-506, 1948.
- [4] R. F. Harrington, *Time-Harmonic Electromagnetic Fields*. John Wiley & Sons, 2001.
- [5] Y. Chang and R. F. Harrington, "A surface formulation for characteristic modes of material bodies," *IEEE Trans. Antennas Propag.*, vol. 25, no. 6,

- [6] R. Z. Lian (Jan. 2018), "On Huygens' principle, extinction theorem, and equivalence principle — Part I: Inhomogeneous anisotropic material system in inhomogeneous anisotropic environment," [Online]. Available: http://vixra.org/abs/1801.0266.
- [7] J. B. Conway, A Course in Point Set Topology, Switzerland: Springer, 2014.
- [8] A. F. Peterson, S. L. Ray, and R. Mittra, Computational Methods for Electromagnetics. New York: IEEE Press, 1998.
- [9] M. I. Sancer, K. Sertel, J. L. Volakis, and P. V. Alstine, "On volume integral equations," *IEEE Trans. Antennas Propag.*, vol. 54, no. 5, pp. 1488-1495, May 2006.
- [10] R. P. Feynman, R. B. Leighton, and M. Sands, *The Feynman Lectures on Physics*. Addison-Wesley Publishing Company, 1964.
- [11] R. F. Harrington and J. R. Mautz, "Theory of characteristic modes for conducting bodies," *IEEE Trans. Antennas Propag.*, vol. AP-19, no. 5, pp. 622-628, May 1971.
- [12] R. F. Harrington, J. R. Mautz, and Y. Chang, "Characteristic modes for dielectric and magnetic bodies," *IEEE Trans. Antennas Propag.*, vol. AP-20, no. 2, pp. 194-198, March 1972.
- [13] R. Z. Lian (Dec. 2016), "Surface formulations of the electromagnetic-power-based characteristic mode theory for material bodies — Part II," [Online]. Available: http://vixra.org/abs/1612.0352.
- [14] L. W. Guo, Y. K. Chen, and S. W. Yang, "Characteristic mode formulation for dielectric coated conducting bodies," *IEEE Trans. Antennas Propag.*, vol. 65, no. 3, pp. 1248-1258, March 2017.
- [15] R. Lian (Oct. 2016), "Electromagnetic-power-based characteristic mode theory for metal-material combined objects," [Online]. Available: http://vixra.org/abs/1610.0354.
- [16] R. Lian (Oct. 2016), "Line-surface formulation of the electromagnetic-power -based characteristic mode theory for metal-material combined objects — Part I," [Online]. Available: http://vixra.org/abs/1610.0386.
- [17] R. Lian (May 2017), "Line-surface formulation of the electromagnetic-power -based characteristic mode theory for metal-material combined objects — Part II," [Online]. Available: http://vixra.org/abs/1705.0470.
- [18] R. Lian (Oct. 2016), "Electromagnetic-power-based characteristic mode theory for material bodies," [Online]. Available: http://vixra.org/abs/1610.0340.
- [19] R. Lian (Oct. 2016), "Electromagnetic-power-based characteristic mode theory for perfect electric conductors," [Online]. Available: https://arxiv.org/abs/1610.05099.