Proton and Antiproton Share Fundamental Properties

An asymmetry must exist here somewhere but we simply do not understand where the difference is. What is the source of the symmetry break? [13]

They have successfully deciphered the total angular momentum (spin) of the nucleon, determining how it's shared among its constituents. [12]

The resulting values for the Rydberg constant and the proton radius are in excellent agreement with the muonic results (Nature 466, 213 (2010)), but disagree by 3.3 standard deviations with the average of the previous determinations from regular hydrogen. [11]

In a stringent test of a fundamental property of the standard model of particle physics, known as CPT symmetry, researchers from the RIKEN-led BASE collaboration at CERN have made the most precise measurements so far of the charge-to-mass ratio of protons and their antimatter counterparts, antiprotons. [10]

The puzzle comes from experiments that aimed to determine how quarks, the building blocks of the proton, are arranged inside that particle. That information is locked inside a quantity that scientists refer to as the proton's electric form factor. The electric form factor describes the spatial distribution of the quarks inside the proton by mapping the charge that the quarks carry. [9]

Taking into account the Planck Distribution Law of the electromagnetic oscillators, we can explain the electron/proton mass rate and the Weak and Strong Interactions. Lattice QCD gives the same results as the diffraction patterns of the electromagnetic oscillators, explaining the color confinement and the asymptotic freedom of the Strong Interactions.

Contents

Preface	. 2
Riddle of matter remains unsolved: Proton and antiproton share fundamental properties	. 2
Antiprotons stored a year before analysis	. 3
Researchers make progress toward solving the proton spin puzzle	. 4
Shrinking the proton: Researchers confirm the small value of the proton radius determined from	
muonic hydrogen	. 5

Protons and antiprotons appear to be true mirror images	/
Scientists Mix Matter and Anti-Matter to Resolve Decade-Old Proton Puzzle	8
Asymmetry in the interference occurrences of oscillators	10
Spontaneously broken symmetry in the Planck distribution law	12
The structure of the proton	14
The weak interaction	14
The Strong Interaction - QCD	15
Confinement and Asymptotic Freedom	15
Lattice QCD	16
QCD	16
Color Confinement	16
Electromagnetic inertia and mass	17
Electromagnetic Induction	17
The frequency dependence of mass	17
Electron – Proton mass rate	17
The potential of the diffraction pattern	17
Conclusions	18
References	19

Author: George Rajna

Preface

The diffraction patterns of the electromagnetic oscillators give the explanation of the Electroweak and Electro-Strong interactions. [2] Lattice QCD gives the same results as the diffraction patterns which explain the color confinement and the asymptotic freedom.

The hadronization is the diffraction pattern of the baryons giving the jet of the color – neutral particles!

Riddle of matter remains unsolved: Proton and antiproton share fundamental properties

The search goes on. No difference in protons and antiprotons have yet been found which would help to potentially explain the existence of matter in our universe. However, physicists in the BASE collaboration at the CERN research center have been able to measure the magnetic force of antiprotons with almost unbelievable precision. Nevertheless, the data do not provide any information about how matter formed in the early universe as particles and antiparticles would have had to completely destroy one another. The most recent BASE measurements revealed instead a

large overlap between protons and antiprotons, thus confirming the Standard Model of particle physics. Around the world, scientists are using a variety of methods to find some difference, regardless of how small. The matter-antimatter imbalance in the universe is one of the hot topics of modern physics.

The multinational BASE collaboration at the European research center CERN brings together scientists from the RIKEN research center in Japan, the Max Planck Institute for Nuclear Physics in Heidelberg, Johannes Gutenberg University Mainz (JGU), the University of Tokyo, GSI Darmstadt, Leibniz Universität Hannover, and the German National Metrology Institute (PTB) in Braunschweig. They compare the magnetic properties of protons and antiprotons with great precision. The magnetic moment is an essential component of particles and can be depicted as roughly equivalent to that of a miniature bar magnet. The so-called g-factor measures the strength of the magnetic field. "At its core, the question is whether the antiproton has the same magnetism as a proton," explained Stefan Ulmer, spokesperson of the BASE group. "This is the riddle we need to solve."

The BASE collaboration published high-precision measurements of the antiproton g-factor back in January 2017 but the current ones are far more precise. The current high-precision measurement determined the g-factor down to nine significant digits. This is the equivalent of measuring the circumference of the earth to a precision of four centimeters. The value of 2.7928473441(42) is 350 times more precise than the results published in January. "This tremenduous increase in such a short period of time was only possible thanks to completely new methods," said Ulmer. The process involved scientists using two antiprotons for the first time and analyzing them with two Penning traps.

Antiprotons stored a year before analysis

Antiprotons are artificially generated at CERN and researchers store them in a reservoir trap for experiments. The antiprotons for the current experiment were isolated in 2015 and measured between August and December 2016, which is a small sensation as this was the longest storage period for antimatter ever documented. Antiprotons are usually quickly annihilated when they come into contact with matter, such as in air. Storage was demonstrated for 405 days in a vacuum, which contains ten times fewer particles than interstellar space. A total of 16 antiprotons were used and some of them were cooled to approximately absolute zero or minus 273 degrees Celsius.

The new principle uses the interaction of two Penning traps. The traps use electrical and magnetic fields to capture the antiprotons. Previous measurements were severely limited by an ultra-strong magnetic inhomogeneity in the Penning trap. In order to overcome this barrier, the scientists added a second trap with a highly homogeneous magnetic field. "We thus used a method developed at Mainz University that created higher precision in the measurements," explained Ulmer. "The measurement of antiprotons was extremely difficult and we had been working on it for ten years. The final breakthrough came with the revolutionary idea of performing the measurement with two particles." The larmor frequency and the cyclotron frequency were measured; taken together they form the g-factor.

The g-factor ascertained for the antiproton was then compared to the g-factor for the proton, which BASE researchers had measured with the greatest prior precision already in 2014. In the end, however, they could not find any difference between the two. This consistency is a confirmation of

the CPT symmetry, which states that the universe is composed of a fundamental symmetry between particles and antiparticles. "All of our observations find a complete symmetry between matter and antimatter, which is why the universe should not actually exist," explained Christian Smorra, first author of the study. "An asymmetry must exist here somewhere but we simply do not understand where the difference is. What is the source of the symmetry break?"

The BASE scientists now want to use even higher precision measurements of the proton and antiproton properties to find an answer to this question. The BASE collaboration plans to develop further innovative methods over the next few year and improve on the current results. [13]

Researchers make progress toward solving the proton spin puzzle

Scientists in a research group led by Constantia Alexandrou, professor of physics at the University of Cyprus and the Cyprus Institute, made a crucial step towards solving a three-decades-old puzzle: They have successfully deciphered the total angular momentum (spin) of the nucleon, determining how it's shared among its constituents. CSCS supercomputer Piz Daint provided the necessary computational resources.

Nucleons—protons and neutrons—are the principal constituents of atomic nuclei. Those particles in turn are made up of yet smaller elementary particles called quarks and gluons. Each nucleon has its own intrinsic angular momentum, or spin. Knowing the spin of elementary particles is important for understanding physical and chemical processes. Spin is responsible for a material's fundamental properties, for example, phase changes in non-conducting materials that suddenly turn them into superconductors at very low temperatures.

Theoretical models originally assumed that the spin of the nucleon came only from its constituent quarks. But in 1987, high-energy physics experiments conducted by the European Muon Collaboration precipitated what came to be known as the "proton spin crisis." Experiments performed at CERN, DESY and SLAC showed that quarks contribute only 30 percent of the proton spin. Since then, it has been unclear what other effects contribute to the spin, and to what extent. The high-energy physics studies suggested that quark-antiquark pairs with their short-lived intermediate states might be in play here—in other words, purely relativistic quantum effects.

Thirty years later, these mysterious effects have finally been accounted for in calculations performed on the CSCS supercomputer Piz Daint by a research group led by Constantia Alexandrou of the University of Cyprus in Nicosia; that group also included researchers from DESY-Zeuthen, Germany, and from Temple and Utah Universities, USA. For the first time, researchers were able to calculate the quantitative contributions from constituent quarks, gluons and sea quarks—sea quarks are a short-lived intermediate state of quark-antiquark pairs inside the nucleon—to nucleon spin. With their calculations, the group made a crucial step toward solving the puzzle that brought on the proton spin crisis.

To calculate the spin of the particles, the researchers have to account for the true physical mass of the quarks. "A numerically challenging task, but of essential importance for making sure that the values of the parameters in the simulations correspond to reality," says Karl Jansen, lead scientist at DESY-Zeuthen and project co-author. The strong force acting here, which is transmitted by the gluons, is one of the four fundamental forces of physics. The strong force is, indeed, strong enough

to prevent the removal of a quark from a proton; this property, known as confinement, results in huge binding energy that ultimately holds together the nucleon constituents. The researchers used the mass of the pion, a so-called meson, consisting of one up and one down antiquark—the "light quarks"—to fix the mass of the up and down quarks to the physical quark mass entering in the simulations.

If the mass of the pion calculated from the simulation corresponds with the experimentally determined value, then the researchers consider that the simulation is done with the actual physical values for the quark mass. And that is exactly what Alexandrou and her researchers have achieved in their project, which was published today in the journal Physical Review Letters.

Their simulations also took into account the valence quarks (constituent quarks), sea quarks and gluons. The researchers used the lattice theory of quantum chromodynamics (lattice QCD) to calculate this "sea" of particles and their QCD interactions.

The biggest challenge with the simulations was to reduce statistical errors in calculating the "spin contributions" from sea quarks and gluons, says Alexandrou. "In addition, a significant part was to carry out the renormalisation of these quantities." In other words, they had to convert the dimensionless values determined by the simulations into a physical value that can be measured experimentally—such as the spin carried by the constituent and sea quarks and the gluons that the researchers were seeking. They are the first to include gluons in such computations, which required calculating millions of the "propagators" that describe how quarks move between two points in space-time.

"Making powerful supercomputers like Piz Daint open and available across Europe is extremely important for European science," notes Jansen. "Simulations as elaborate as this were possible only thanks to the power of Piz Daint, and because we pre-optimised our algorithms to make best use of the graphics processors of the machine," added Alexandrou. [12]

Shrinking the proton: Researchers confirm the small value of the proton radius determined from muonic hydrogen

It was one of the breakthroughs of the year 2010: Laser spectroscopy of muonic hydrogen resulted in a value for the proton charge radius that was significantly smaller, by four standard deviations, than previous determinations using regular hydrogen. This discrepancy and its origin have attracted much attention in the scientific community, with implications for the so-called Standard Model of physics.

Now, a team of scientists from the Laser Spectroscopy Division of Professor Theodor W. Hänsch at the Max Planck Institute of Quantum Optics in Garching has made a new spectroscopic measurement of regular hydrogen (Science, 6 October 2017). The resulting values for the Rydberg constant and the proton radius are in excellent agreement with the muonic results (Nature 466, 213 (2010)), but disagree by 3.3 standard deviations with the average of the previous determinations from regular hydrogen.

Hydrogen is the simplest of all chemical elements. According to the model proposed by Niels Bohr in 1913, it consists of a single proton and an electron orbiting around it. The theory of quantum

electrodynamics predicts the energy levels of this system with 12 digits of precision. Because of this, hydrogen plays a key role in our understanding of nature. Its study allows the determination of fundamental constants such as the Rydberg constant and the proton charge radius.

Hydrogen is thus the ideal subject for testing the laws of nature. This is why a measurement on muonic hydrogen, resulting in a surprisingly small value for the proton charge radius, made big waves in 2010. In that experiment, done at the Paul Scherrer Institute in Villingen, Switzerland, the electron of the hydrogen atom is replaced with its sister particle, the 200-times heavier and short-lived muon. Laser spectroscopy of this muonic hydrogen resulted in a value of the proton radius that was extremely precise, but four percent smaller than previous measurements on regular hydrogen. "Since the muon is 200-times heavier than the electron, it orbits much closer to the proton and 'feels' its size," explains Prof. Randolf Pohl (now at Johannes Gutenberg-Universität Mainz), a member of the MPQ team. "Because of this, the proton radius has a seven orders of magnitude larger influence on the spectral lines than in regular hydrogen. This allows us to determine the proton radius with such a high precision."

The large discrepancy between the measurements of regular hydrogen and its exotic cousin has sparked many debates about its origin. "However, some of the previous measurements in fact agree with the muonic value. The influence of the proton radius on the energy levels in regular hydrogen is tiny, and even very high precision measurements struggle to resolve it. The discrepancy only becomes significant when all measurements are averaged," explains Lothar Maisenbacher, one of the graduate students working on the project. "This is why, to solve this 'proton radius puzzle', new individual measurements with high precision, and, if possible, using different experimental approaches are necessary."

In order to determine both the Rydberg constant and the proton charge radius from spectroscopy of regular hydrogen, two different transition frequencies need to be measured. The by far sharpest resonance, the so-called 1S-2S transition, serves as a corner stone in this determination. Its frequency has been measured, in 2011, to 15 digits by the MPQ team (Phys. Rev. Lett. 107, 203001 (2011)). This high precision was made possible not least by the invention of the frequency comb, for which Professor Hänsch was awarded the Nobel Prize in Physics in 2005. For the second frequency measurement needed, the MPQ team chose the so-called 2S-4P transition, which connects the metastable 2S state with the much shorter lived 4P state.

In the experiment, this transition is excited by a laser with a wavelength of 486 nm and the collected fluorescence from the decay of the 4P state serves as a signal. The apparatus used previously for the 1S-2S measurement serves as a source of atoms in the 2S state. Compared to previous experiments, which used room temperature atoms, the atoms probed here have a substantially lower temperature of 5.8 Kelvin and, consequently, a much lower velocity. This, together with especially developed techniques, strongly suppresses the Doppler shift, which constitutes the largest source of uncertainty for this measurement.

"Another source of uncertainty in this experiment is the so-called quantum interference," explains Lothar Maisenbacher. "If we could probe a single, isolated transition, the shape of the resulting spectral line would be symmetric. However, in our case there are two other upper states that can be excited by the laser, called 4P1/2 und 4P3/2. This results in a slightly asymmetric shape of the spectral lines, making the determination of the line center more challenging. While this is a very

small effect, it plays a big role for us because we determine the line center with such a high precision of almost one part in 10,000 of the line width."

To describe the influence of the quantum interference, the scientists performed sophisticated numerical simulations, which are in very good agreement with the experimental results. "In our case, however, a specially derived, simple fit function is sufficient to remove the effects of quantum interference," emphasizes Vitaly Andreev, also a graduate student on the project. "We use this fit function for our data evaluation. In this way, the simulation is only needed for small corrections on the order of 1 kHz."

With this, the MPQ team managed to determine the frequency of the 2S-4P transition with an uncertainty of 2.3 kHz. This corresponds to a fractional uncertainty of 4 parts in 1012, making this the second-best spectroscopy measurement of hydrogen after the aforementioned 1S-2S transition measurement. Combining these results, the Rydberg constant and the proton size are determined to be R8 = 10973731.568076(96) m-1 and rp = 0.8335(95) fm, respectively.

"Our measurement is almost as precise as all previous measurements on regular hydrogen combined," summarizes Prof. Thomas Udem, the project leader. "We are in good agreement with the values from muonic hydrogen, but disagree by 3.3 standard deviations with the hydrogen world data, for both the Rydberg constant and the proton radius. To find the causes of these discrepancies, additional measurements with perhaps even higher precision are needed. After all, one should keep in mind that many new discoveries first showed up as discrepancies." [11]

Protons and antiprotons appear to be true mirror images

The work, published in Nature, was carried out using CERN's Antiproton Decelerator, a device that provides low-energy antiprotons for antimatter studies.

CPT invariance—which the experiment was meant to test —means that a system remains unchanged if three fundamental properties are reversed—C (charge), which distinguishes matter from antimatter, P (parity), which implies a 180 degree flip in space, and T (time). It is a central tenet of the standard model, and implies that antimatter particles must be perfect mirror images of matter, with only their charges reversed.

"This is an important issue," says Stefan Ulmer, who led the research, "because it helps us to understand why we live in a universe that has practically no antimatter, despite the fact that the Big Bang must have led to the creation of both. If we had found violations of CPT, it would mean that matter and antimatter might have different properties—for example that antiprotons might decay faster than protons—but we have found within quite strict limits that the charge-to-mass ratios are the same."

To perform the research, the team used a scheme similar to that developed by the TRAP collaboration in the 1990s. They received antiprotons and negative hydrogen ions—as a proxy for protons—from the Antiproton Decelerator, and then trapped single antiproton-hydrogen ion pairs in a magnetic Penning trap, decelerating them to ultra-low energies. They then measured the cyclotron frequency of the pairs—a measurement that allows scientists to determine the charge-to-mass

ratio—and compared them to find how similar they were. In total, they measured approximately 6,500 pairs over a 35-day period.

"What we found," says Ulmer, "is that the charge-to-mass ratio is identical to within just 69 parts per trillion." This measurement has four times higher energy resolution than previous measurements of proton-antiproton pairs, and further constrains the possibility of violations of CPT invariance. "Ultimately," he says, "we plan to achieve measurements that are at least ten or a hundred times more precise than the current standard."

The work also has implications for what is known as the weak equivalence principle—the idea that all particles will be affected by gravity in the same way, regardless of their mass and charge. The team used their findings to calculate that within about one part per million, antimatter and matter behave in the same way with respect to gravity.

According to BASE member Christian Smorra, "There are many reasons to believe in physics beyond the standard model, including the mystery of dark matter and, of course, the imbalance between matter and antimatter. These high-precision measurements put important new constraints and will help us to determine the direction of future research." [10]

Scientists Mix Matter and Anti-Matter to Resolve Decade-Old Proton Puzzle

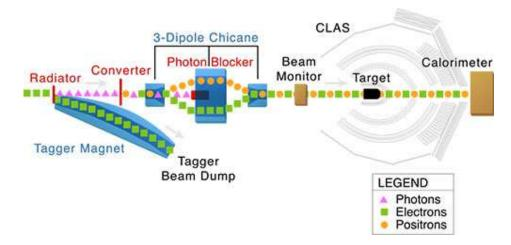


Nuclear physicists have used two different methods to measure the proton's electric form factor. But the deeper that they probe inside the proton, the more the results from these two different methods disagree. Eventually, the measurements provided by one method amount to about five times the quantity yielded by the other. This huge discrepancy is much larger than the experimental uncertainty in the measurements.

"The proposed solution for the discrepancy is that the analysis of one set of measurements was too simplistic," says Larry Weinstein, a professor of physics at Old Dominion University. "And that if we include something that is known as the two-photon effect, they both should agree."

The effect is a result of the manner in which nuclear scientists conduct their probes of the proton. The proton is probed by bombarding it with energetic electrons and observing how the two particles interact. Most of the time, this interaction consists of the electron exchanging a single virtual photon with the proton. A virtual photon is just a packet of energy that an electron gives up to the proton as it collides with the particle. But sometimes, the electron interacts with the proton differently; it may conjure up two virtual photons that it passes on to the proton.

"Normally, when an electron scatters off of a proton or off of a nucleus, it does it by exchanging a single virtual photon. Like two skaters passing by each other, and one throws a medicine ball to the other; it helps push them apart," Weinstein explains. "Because the electromagnetic interaction is very weak, we expect that the second photon, second medicine ball, is only exchanged a few percent of the time. But that few percent effect could be big enough to explain this huge difference between the measurements of the proton's electric form factor."



This diagram shows the basic layout of the beam (electrons and positrons) and the magnets, target and detectors for Experiment E04-116 conducted using the CEBAF Large Acceptance Spectrometer in Experimental Hall B.

So, nuclear scientists needed a good measurement of how often an electron is likely to generate two photons via this two-photon effect. But there was a big problem: no one had ever measured this effect, and calculating it to any level of accuracy was too difficult due to the complexity of the proton.

To get that quantity, Weinstein and his colleagues turned to mixing matter with anti-matter.

It turns out that, while measuring the two-photon effect directly may be too difficult to do now, the scientists could instead measure a different quantity that relates to the effect. The two-photon effect can be measured indirectly by noting how often the electron interacts with the proton and comparing that to how often the electron's anti-matter twin, the positron, interacts with the proton.

The difference between electron and positron interactions calibrates the strength of the two photon effect and its effect on the form factor measurements.

Using the Continuous Electron Beam Accelerator Facility, or CEBAF, at Jefferson Lab, Weinstein and his colleagues set out to make the measurement in the winter of 2010. They started with a beam of electrons, which they then passed through two gold foils and a few magnets to produce a beam composed of electrons and positrons. This beam was then directed onto the protons of a hydrogen target.

They then collected data on the electron-proton and positron-proton collisions with the CLAS spectrometer. Since an experiment like this had never been done before, it took them four years to analyze the data and extract precise results.

"There actually was a few percent difference. We got a few percent more positron-proton scattering events than electron-proton scattering events," Weinstein says.

"So, our measurement agrees with the calculation, and the calculation accounts for most of the discrepancy between the two measurements of the proton's electric form factor."

According to the researchers, this means that the differences in the measurements of the proton's electric form factor, which provides information on how quarks are distributed inside the proton, can be accounted for by the two-photon effect.

Two other research groups, the VEPP-3 collaboration at Novosibirsk and the OLYMPUS collaboration at DESY, have also been measuring this effect, although with single beams of electrons that they compare to single beams of positrons. VEPP-3 measured similar results and OLYMPUS collaborators are still analyzing their data. [9]

Asymmetry in the interference occurrences of oscillators

The asymmetrical configurations are stable objects of the real physical world, because they cannot annihilate. One of the most obvious asymmetry is the proton – electron mass rate M_p = 1840 M_e while they have equal charge. We explain this fact by the strong interaction of the proton, but how remember it his strong interaction ability for example in the H – atom where are only electromagnetic interactions among proton and electron.

This gives us the idea to origin the mass of proton from the electromagnetic interactions by the way interference occurrences of oscillators. The uncertainty relation of Heisenberg makes sure that the particles are oscillating.

The resultant intensity due to n equally spaced oscillators, all of equal amplitude but different from one another in phase, either because they are driven differently in phase or because we are looking at them an angle such that there is a difference in time delay:

(1)
$$I = I_0 \sin^2 n \phi/2 / \sin^2 \phi/2$$

If ϕ is infinitesimal so that $\sin \phi = \phi$, than

(2)
$$I = n^2 I_0$$

This gives us the idea of

(3)
$$M_p = n^2 M_e$$

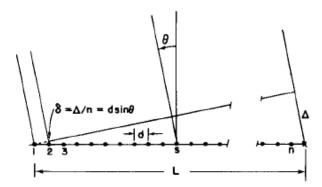


Fig. 30–3. A linear array of n equal oscillators, driven with phases $\alpha_s = s\alpha$.

Figure 1.) A linear array of n equal oscillators

There is an important feature about formula (1) which is that if the angle ϕ is increased by the multiple of 2π , it makes no difference to the formula.

So

(4)
$$d \sin \theta = m \lambda$$

and we get m-order beam if λ less than d. [6]

If d less than λ we get only zero-order one centered at θ = 0. Of course, there is also a beam in the opposite direction. The right chooses of d and λ we can ensure the conservation of charge.

For example

$$(5) 2 (m+1) = n$$

Where $2(m+1) = N_p$ number of protons and $n = N_e$ number of electrons.

In this way we can see the H_2 molecules so that 2n electrons of n radiate to 4(m+1) protons, because $d_e > \lambda_e$ for electrons, while the two protons of one H_2 molecule radiate to two electrons of them, because of $d_e < \lambda_e$ for this two protons.

To support this idea we can turn to the Planck distribution law, that is equal with the Bose – Einstein statistics.

Spontaneously broken symmetry in the Planck distribution law

The Planck distribution law is temperature dependent and it should be true locally and globally. I think that Einstein's energy-matter equivalence means some kind of existence of electromagnetic oscillations enabled by the temperature, creating the different matter formulas, atoms molecules, crystals, dark matter and energy.

Max Planck found for the black body radiation

As a function of wavelength (λ), Planck's law is written as:

$$B_{\lambda}(T) = rac{2hc^2}{\lambda^5} rac{1}{e^{rac{hc}{\lambda ilde{e}B^T}} - 1}.$$

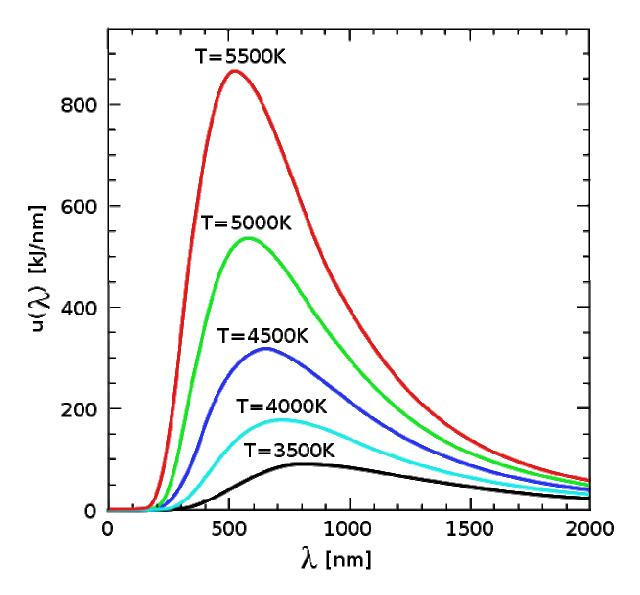


Figure 2. The distribution law for different T temperatures

We see there are two different λ_1 and λ_2 for each T and intensity, so we can find between them a d so that $\lambda_1 < d < \lambda_2$.

We have many possibilities for such asymmetrical reflections, so we have many stable oscillator configurations for any T temperature with equal exchange of intensity by radiation. All of these configurations can exist together. At the λ_{max} is the annihilation point where the configurations are symmetrical. The λ_{max} is changing by the Wien's displacement law in many textbooks.

$$\lambda_{\max} = \frac{b}{T}$$

where λ_{max} is the peak wavelength, *T* is the absolute temperature of the black body, and *b* is a constant of proportionality called *Wien's displacement constant*, equal to $2.8977685(51) \times 10^{-3} \text{ m} \cdot \text{K}$ (2002 CODATA recommended value).

By the changing of T the asymmetrical configurations are changing too.

The structure of the proton

We must move to the higher T temperature if we want look into the nucleus or nucleon arrive to d<10⁻¹³ cm. [2] If an electron with λ_e < d move across the proton then by (5) 2 (m+1) = n with m = 0 we get n = 2 so we need two particles with negative and two particles with positive charges. If the proton can fraction to three parts, two with positive and one with negative charges, then the reflection of oscillators are right. Because this very strange reflection where one part of the proton with the electron together on the same side of the reflection, the all parts of the proton must be quasi lepton so d > λ_q . One way dividing the proton to three parts is, dividing his oscillation by the three direction of the space. We can order 1/3 e charge to each coordinates and 2/3 e charge to one plane oscillation, because the charge is scalar. In this way the proton has two +2/3 e plane oscillation and one linear oscillation with -1/3 e charge. The colors of quarks are coming from the three directions of coordinates and the proton is colorless. The flavors of quarks are the possible oscillations differently by energy and if they are plane or linear oscillations. We know there is no possible reflecting two oscillations to each other which are completely orthogonal, so the quarks never can be free, however there is asymptotic freedom while their energy are increasing to turn them to orthogonal. If they will be completely orthogonal then they lose this reflection and take new partners from the vacuum. Keeping the symmetry of the vacuum the new oscillations are keeping all the conservation laws, like charge, number of baryons and leptons. The all features of gluons are coming from this model. The mathematics of reflecting oscillators show Fermi statistics.

Important to mention that in the Deuteron there are 3 quarks of +2/3 and -1/3 charge, that is three u and d quarks making the complete symmetry and because this its high stability.

The weak interaction

The weak interaction transforms an electric charge in the diffraction pattern from one side to the other side, causing an electric dipole momentum change, which violates the CP and time reversal symmetry.

Another important issue of the quark model is when one quark changes its flavor such that a linear oscillation transforms into plane oscillation or vice versa, changing the charge value with 1 or -1. This kind of change in the oscillation mode requires not only parity change, but also charge and time changes (CPT symmetry) resulting a right handed anti-neutrino or a left handed neutrino.

The right handed anti-neutrino and the left handed neutrino exist only because changing back the quark flavor could happen only in reverse, because they are different geometrical constructions, the u is 2 dimensional and positively charged and the d is 1 dimensional and negatively charged. It needs also a time reversal, because anti particle (anti neutrino) is involved.

The neutrino is a 1/2spin creator particle to make equal the spins of the weak interaction, for example neutron decay to 2 fermions, every particle is fermions with $\frac{1}{2}$ spin. The weak interaction

changes the entropy since more or less particles will give more or less freedom of movement. The entropy change is a result of temperature change and breaks the equality of oscillator diffraction intensity of the Maxwell–Boltzmann statistics. This way it changes the time coordinate measure and makes possible a different time dilation as of the special relativity.

The limit of the velocity of particles as the speed of light appropriate only for electrical charged particles, since the accelerated charges are self maintaining locally the accelerating electric force. The neutrinos are CP symmetry breaking particles compensated by time in the CPT symmetry, that is the time coordinate not works as in the electromagnetic interactions, consequently the speed of neutrinos is not limited by the speed of light.

The weak interaction T-asymmetry is in conjunction with the T-asymmetry of the second law of thermodynamics, meaning that locally lowering entropy (on extremely high temperature) causes the weak interaction, for example the Hydrogen fusion.

Probably because it is a spin creating movement changing linear oscillation to 2 dimensional oscillation by changing d to u quark and creating anti neutrino going back in time relative to the proton and electron created from the neutron, it seems that the anti neutrino fastest then the velocity of the photons created also in this weak interaction?

A quark flavor changing shows that it is a reflection changes movement and the CP- and T- symmetry breaking. This flavor changing oscillation could prove that it could be also on higher level such as atoms, molecules, probably big biological significant molecules and responsible on the aging of the life.

Important to mention that the weak interaction is always contains particles and antiparticles, where the neutrinos (antineutrinos) present the opposite side. It means by Feynman's interpretation that these particles present the backward time and probably because this they seem to move faster than the speed of light in the reference frame of the other side.

Finally since the weak interaction is an electric dipole change with ½ spin creating; it is limited by the velocity of the electromagnetic wave, so the neutrino's velocity cannot exceed the velocity of light.

The Strong Interaction - QCD

Confinement and Asymptotic Freedom

For any theory to provide a successful description of strong interactions it should simultaneously exhibit the phenomena of confinement at large distances and asymptotic freedom at short distances. Lattice calculations support the hypothesis that for non-abelian gauge theories the two domains are analytically connected, and confinement and asymptotic freedom coexist. Similarly, one way to show that QCD is the correct theory of strong interactions is that the coupling extracted at various scales (using experimental data or lattice simulations) is unique in the sense that its variation with scale is given by the renormalization group. The data for α s is reviewed in Section 19. In this section I will discuss what these statements mean and imply. [4]

Lattice QCD

Lattice QCD is a well-established non-perturbative approach to solving the quantum chromodynamics (QCD) theory of quarks and gluons. It is a lattice gauge theory formulated on a grid or lattice of points in space and time. When the size of the lattice is taken infinitely large and its sites infinitesimally close to each other, the continuum QCD is recovered. [6]

Analytic or perturbative solutions in low-energy QCD are hard or impossible due to the highly nonlinear nature of the strong force. This formulation of QCD in discrete rather than continuous space-time naturally introduces a momentum cut-off at the order 1/a, where a is the lattice spacing, which regularizes the theory. As a result, lattice QCD is mathematically well-defined. Most importantly, lattice QCD provides a framework for investigation of non-perturbative phenomena such as confinement and quark-gluon plasma formation, which are intractable by means of analytic field theories.

In lattice QCD, fields representing quarks are defined at lattice sites (which leads to fermion doubling), while the gluon fields are defined on the links connecting neighboring sites.

QCD

QCD enjoys two peculiar properties:

- Confinement, which means that the force between quarks does not diminish as they are separated. Because of this, it would take an infinite amount of energy to separate two quarks; they are forever bound into hadrons such as the proton and the neutron. Although analytically unproven, confinement is widely believed to be true because it explains the consistent failure of free quark searches, and it is easy to demonstrate in lattice QCD.
- Asymptotic freedom, which means that in very high-energy reactions, quarks and gluons
 interact very weakly. This prediction of QCD was first discovered in the early 1970s by David
 Politzer and by Frank Wilczek and David Gross. For this work they were awarded the 2004
 Nobel Prize in Physics.

There is no known phase-transition line separating these two properties; confinement is dominant in low-energy scales but, as energy increases, asymptotic freedom becomes dominant. [5]

Color Confinement

When two quarks become separated, as happens in particle accelerator collisions, at some point it is more energetically favorable for a new quark-antiquark pair to spontaneously appear, than to allow the tube to extend further. As a result of this, when quarks are produced in particle accelerators, instead of seeing the individual quarks in detectors, scientists see "jets" of many color-neutral particles (mesons and baryons), clustered together. This process is called hadronization,

fragmentation, or string breaking, and is one of the least understood processes in particle physics. [3]

Electromagnetic inertia and mass

Electromagnetic Induction

Since the magnetic induction creates a negative electric field as a result of the changing acceleration, it works as an electromagnetic inertia, causing an electromagnetic mass. [1]

The frequency dependence of mass

Since E = hv and $E = mc^2$, $m = hv/c^2$ that is the m depends only on the v frequency. It means that the mass of the proton and electron are electromagnetic and the result of the electromagnetic induction, caused by the changing acceleration of the spinning and moving charge! It could be that the m_o inertial mass is the result of the spin, since this is the only accelerating motion of the electric charge. Since the accelerating motion has different frequency for the electron in the atom and the proton, they masses are different, also as the wavelengths on both sides of the diffraction pattern, giving equal intensity of radiation.

Electron - Proton mass rate

The Planck distribution law explains the different frequencies of the proton and electron, giving equal intensity to different lambda wavelengths! Also since the particles are diffraction patterns they have some closeness to each other. [2]

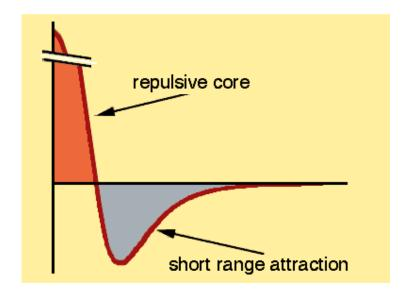
There is an asymmetry between the mass of the electric charges, for example proton and electron, can understood by the asymmetrical Planck Distribution Law. This temperature dependent energy distribution is asymmetric around the maximum intensity, where the annihilation of matter and antimatter is a high probability event. The asymmetric sides are creating different frequencies of electromagnetic radiations being in the same intensity level and compensating each other. One of these compensating ratios is the electron – proton mass ratio. The lower energy side has no compensating intensity level, it is the dark energy and the corresponding matter is the dark matter.

The potential of the diffraction pattern

The force that holds protons and neutrons together is extremely strong. It has to be strong to overcome the electric repulsion between the positively charged protons. It is also of very short range, acting only when two particles are within 1 or 2 fm of each other.

1 fm (femto meter) = 10^{-15} m = 10^{-15} m = 0.0000000000001 meters.

The qualitative features of the nucleon-nucleon force are shown below.



There is an extremely **strong short-range repulsion** that pushes protons and neutrons apart before they can get close enough to touch. (This is shown in orange.) This repulsion can be understood to arise because the quarks in individual nucleons are forbidden to be in the same area by the Pauli Exclusion Principle.

There is a **medium-range attraction** (pulling the neutrons and protons together) that is strongest for separations of about 1 fm. (This is shown in gray.) This attraction can be understood to arise from the exchange of quarks between the nucleons, something that looks a lot like the exchange of a pion when the separation is large.

The density of nuclei is limited by the short range repulsion. The maximum size of nuclei is limited by the fact that the attractive force dies away extremely quickly (exponentially) when nucleons are more than a few fm apart.

Elements beyond uranium (which has 92 protons), particularly the trans-fermium elements (with more than 100 protons), tend to be unstable to fission or alpha decay because the Coulomb repulsion between protons falls off much more slowly than the nuclear attraction. This means that each proton sees repulsion from every other proton but only feels an attractive force from the few neutrons and protons that are nearby -- even if there is a large excess of neutrons.

Some "super heavy nuclei" (new elements with about 114 protons) might turn out to be stable as a result of the same kind of quantum mechanical shell-closure that makes noble gases very stable chemically. [7]

Conclusions

According to BASE member Christian Smorra, "There are many reasons to believe in physics beyond the standard model, including the mystery of dark matter and, of course, the imbalance between matter and antimatter. These high-precision measurements put important new constraints and will help us to determine the direction of future research." [10]

Now that the proton-puzzle is apparently resolved, nuclear scientists will further explore the proton's electric form factor, revealing where quarks are in the proton, and the proton's magnetic form factor, revealing how quarks are moving inside the proton, to gain better insight into how quarks build protons. [9]

Lattice QCD gives the same results as the diffraction theory of the electromagnetic oscillators, which is the explanation of the strong force and the quark confinement. [8]

References

[1] The Magnetic field of the Electric current and the Magnetic induction

http://academia.edu/3833335/The Magnetic field of the Electric current

[2] 3 Dimensional String Theory

http://academia.edu/3834454/3 Dimensional String Theory

[3] Color confinement - Wikipedia, the free encyclopedia http://en.wikipedia.org/wiki/Color confinement

[4] INTRODUCTION TO LATTICE QCD

http://arxiv.org/abs/hep-lat/9807028

- [5] QCD http://en.wikipedia.org/wiki/Quantum chromodynamics
- [6] http://en.wikipedia.org/wiki/Lattice QCD

[7]

http://www.cartage.org.lb/en/themes/sciences/physics/NuclearPhysics/WhatisNuclear/Forces/Forces.htm

[8] Theory of Everything

http://www.academia.edu/4168202/Theory of Everything - 4 Dimensional String Theory

[9] Scientists Mix Matter and Anti-Matter to Resolve Decade-Old Proton Puzzle

https://www.jlab.org/news/stories/scientists-mix-matter-and-anti-matter-results-resolve-decade-old-proton-puzzle

[10] Protons and antiprotons appear to be true mirror images

http://phys.org/news/2015-08-protons-antiprotons-true-mirror-images.html

[11] Shrinking the proton: Researchers confirm the small value of the proton radius determined from muonic hydrogen

https://phys.org/news/2017-10-proton-small-radius-muonic-hydrogen.html

[12] Researchers make progress toward solving the proton spin puzzle

https://phys.org/news/2017-10-proton-puzzle.html

[13] Riddle of matter remains unsolved: Proton and antiproton share fundamental properties

https://phys.org/news/2017-10-riddle-unsolved-proton-antiproton-fundamental.html#nRlv